

MINISTRY OF CO-OPERATIVES AND MICRO, SMALL AND MEDIUM ENTERPRISES (MSMES) DEVELOPMENT State Department of Co-operatives Office of the Principal Secretary

CONTRACT

PROPOSED RENOVATION WORKS AND ASSOCIATED SERVICES AT OFFICES FOR THE PRINCIPAL SECRETARY, STATE DEPARTMENT FORMSME DEVELOPMENT ON 12TH FLOOR, BLOCK A EASTERN WING NSSF BUILDING, NAIROBI

TENDER NO: MOC&MSME/SDC/SCM/002/2022-2023



PROPOSED RENOVATION WORKS AND ASSOCIATED SERVICES AT OFFICES FOR THE PRINCIPAL SECRETARY, STATE DEPARTMENT FOR MSME DEVELOPMENT ON 12TH FLOOR, BLOCK A EASTERN WING NSSF BUILDING, NAIROBI

TENDER DOCUMENTS WP ITEM NO. D1184 NB/NB 2201 JOB NO. 11108A

CLIENT

STATE DEPARTMENT FOR COOPERATIVES P.O.BOX 30547-00800 NAIROBI

PROJECT MANAGER

WORKS SECRETARY

S.D.P.W

P.O.BOX 30743-00100

NAIROBI

OUANTITY SURVEYOR

CHIEF QUANTITY SURVEYOR

S.D.P.W

P.O.BOX 30743-00100

NAIROBI

STRUCTURAL ENGINEER

CHIEF ENGINEER (STRUCTURAL)

S.D.P.W

P.O.BOX 30743-00100

NAIROBI

ARCHITECT

CHIEF ARCHITECT

S.D.P.W

P.O.BOX 30743-00100

NAIROBI

ELECTRICAL ENGINEER

CHIEF ENGINEER (ELECTRICAL)

S.D.P.W

P.O.BOX 30743-00100

NAIROBI

MECHANICAL ENGINEER

CHIEF ENGINEER (MECHANICAL-B.S)

S.D.P.W

P.O.BOX 30743-00100

NAIROBI

PROPOSED RENOVATION WORKS AND ASSOCIATED SERVICES AT OFFICES FOR THE PRINCIPAL SECRETARY STATE DEPARTMENT FOR MSME DEVELOPMENT ON 12TH FLOOR, BLOCK A EASTERN WING-NSSF BUILDING, NAIROBI

WP ITEM NO. D1184 NB/NB 2201 JOB NO. 11108A

TENDER DOCUMENTS

Consisting

Α	Contents page	(1)
В	Signature and Special notes page	(ii)
C	Standard Tender Documents for Procurement of Works	s:
	Section I: Instructions to Tenderers	1
	Section II: Tender Data Sheet (TDS)	18
	Section III: Evaluation and Qualification Criteria	22
	Section IV: Tendering Forms	28
	Section V: Bills of Quantities	60
	Section VI: Specifications	73
	Section VII: Drawings	73
	Section VIII: General Conditions of Contract (GCC)	74
	Section IX: Special Conditions of Contract (SCC)	130
	Section X: Contract Forms	132
D	Preliminaries	P/1
E	Preambles and pricing notes	PN/1
F	Measured Works	BW/1
G	Provisional Sums	PS/1
Н	Grand Summary	GS/1

PROPOSED RENOVATION WORKS AND ASSOCIATED SERVICES AT OFFICES FOR PRINCIPAL SECRETARY, STATE DEPARTMENT FOR MSME DEVELOPMENT ON 12TH FLOOR, BLOCK A EASTERN WING-NSSF BUILDING, NAIROBI

WP ITEM NO. D1184 NB/NB 2201 JOB NO. 11108A

Prepared by: -	
Quantities and Contracts Department,	
State Department for Public Works,	
Ministry of Lands, Public Works, Housing & U	Irban Development
P. O. Box 30743-00100,	
Nairobi.	
by the undersigned refers to these Tender Do WORKS, HOUSING & URBAN DEVELOPM	ntered into this
THE CONTRACTOR	PRINCIPAL SECRETARY STATE DEPARTMENT FOR MSME DEVELOPMENT
Date :	Date:

SPECIAL NOTES

The Contractor is required to check the numbers of the pages of these Bills of Quantities and should he find any missing or in duplicate or figures indistinct he must inform the Principal Secretary for State Department for Public Works, Head Office, Ngong Road, Nairobi at once and have the same rectified.

Should the Contractor be in doubt about the precise meaning of any item or figure for any reason whatsoever, he must inform the Principal Secretary, State Department for Public Works, Head Office in order that the correct meaning may be decided before the date for submission of tenders.

No liability will be admitted nor claim allowed in respect of errors in the Contractor's Tender due to mistakes in the specifications, which should have been rectified in the manner, described above.

SIGNATURE PAGE AND NOTES

TABLE OF CONTENTS

PREF	ACE	. iv
APPE	ENDIX TOTHE PREFACE	V
GUID	ELINES FOR PREPARATION OF TENDER DOCUMENTS	V
2. PA	ART 1 - TENDERING PROCEDURES	v
	ART 2 - PROCUREMENT ENTITY'S REQUIREMENTS	
4. PA	ART 3 - CONDITIONS OF CONTRACT ANDCONTRACTFORMS	. vi
INVIT	ΓATION TOTENDER	viii
	T 1:TENDERING PROCEDURES	
SECT	TION I - INSTRUCTIONSTOTENDERERS	 1
A. Gl	ENERALPROVISIONS	 1
1.0	Scope of tender	1
2.0	Fraud and corruption	1
3.0	Eligible tenderers	1
4.0	Eligible goods, equipment, and services	
5.0	Tenderer's responsibilities	3
B. Co	ONTENTS OFTENDER DOCUMENTS	4
6.0	Sections of Tender Document	
7.0	Clarification of Tender Document, Site Visit, Pre-tender Meeting	
8.0	Amendment of Tender Documents	5
10.0	Language of Tender	
11.0	Documents Comprising the Tender	
12.0	Form of Tenderand Schedules	
13.0	AlternativeTenders	
14.0	Tender Pricesand Discounts	
15.0	Currencies of Tenderand Payment	
16.0	Documents Comprising the Technical Proposal	
17.0	Documents Establishing the Eligibility and Qualifications of The Tenderer	
18.0	Period of Validity of Tenders	
19.0	Tender Security	8
20.0	Format and Signing of Tender	9
D. SU	JBMISSION AND OPENINGOFTENDERS	11
21.0	Sealing and Marking of Tenders	11
22.0	Deadline for Submission of Tenders.	
23.0	LateTenders	
24.0	Withdrawal, Substitution, and ModificationofTenders	
25.0	Tender Opening	
E. EV	VALUATION AND COMPARISONOFTENDERS	12
26.0	Confidentiality	12
27.0	Confidentiality Clarification of Tenders	
29.0	Determination of Responsiveness.	
30.0	Non-material Non-conformities	
31.0	Arithmetical Errors	
33.0	Margin of PreferenceandReservations	
34.0	Nominated Subcontractors	
2		- '

35.0	Evaluation of Tenders	15
36.0	Comparison of tenders	15
37.0	Abnormally low tenders and abnormally high tenders	15
Abnor	mally LowTenders	15
Ahnor	mally high tenders	15
38.0	Unbalanced and/or front-loaded tenders	
39.0	Qualifications of the tenderer	
40.0	Lowest evaluated tender	
41.0	Procuring entity's right to accept any tender, and to reject any oralltenders	
F. AV	VARD OFCONTRACT	
42.0	Award criteria	17
42.0 43.0	Notice of intention to enter into a contract	
44.0	Standstill Period	
44.0 44.0	Standstill Period	
45.0	Debriefing By TheProcuring Entity	
46.0	Letter of Award	
40.0 47.0	Signing of Contract	
48.0		
48.0 49.0	Performance Security Publication of Procurement Contract	
50.0	Procurement related Complaint and Administratrive Review	
	•	
SECT	TON II - TENDER DATASHEET(TDS)	18
SECT	TON III - EVALUATION AND QUALIFICATION CRITERIA	22
1.	General Provisions	
2.	Preliminary examination for Determination of Responsiveness	
3.	Tender Evaluation.	
4.	Multiple Contracts	
5.	AlternativeTenders	
	MarginofPreference MarginofPreference	
6.	Č .	
7.	Post qualification and Contract ward	25
8.	QUALIFICATION FORM	25
SECT	TON IV -TENDERINGFORMS	28
1.	FOREIGN TENDERERS40% RULE	28
2.	Form EQU: EQUIPMENT	29
3.	FORM PER - 1:	
4.	FORM PER - 2:	
5.	TENDERERS QUALIFICATIONWITHOUTPRE-QUALIFICATION	
ОТШ	ER FORMS	
OIIII		······································
1.	FORM OF TENDER	43
	a) TENDERER'S ELIGIBILITY-CONFIDENTIALBUSINESS QUESTIONNAIRE	
	b) CERTIFICATE OF INDEPENDENTTENDERDETERMINATION	
	c) SELF-DECLARATION FORM - SELF DECLARATION OFTHETENDERER	
	d) APPENDIX 1 - FRAUD AND CORRUPTION	
	5, 12121 DEL 1 1101 DE COMO 1101	
2.	FORM OF TENDER SECURITY – DEMAND BANKGUARANTEE	56
3.	FORM OF TENDER SECURITY (INSURANCE GUARANTEE)	57
4.	FORM OF TENDER-SECURING DECLARATION	
5.	APPENDIX TO TENDER	
<i>-</i> .		

SEC	TION V – BILLS OF QUANTITIES	60
1.		
2	. Bill No. 1 – Preliminary Items	67
3	. Bill No. 2: Work Items	38
4	Bill No. 3: Schedule of Daywork Rates - Labour	69
5	. Bill No. 3: Schedule of Daywork Rates - Materials	70
6	5. Bill No. 3: Schedule of Daywork Rates - Contractor's Equipment	71
7	. Bill No. 3: Daywork Summary	71
8		
9.	. GRAND SUMMARY	72
SEC	TION VI - SPECIFICATIONS	73
SEC	TION VII - DRAWINGS	73
	TION VIII - GENERAL CONDITIONS OF CONTRACT (GCC)	
	General Provisions	
2. T	The Procuring Entity	80
3. T	'he Engineer	81
4. T	The Contractor	83
5. N	Nominated Subcontractors	91
6. S	taff and Labor	92
7. P	lant, Materials and Workmanship	95
	Commencement, Delays and Suspension	
	Cests on Completion	
	Procuring Entity's Taking Over	
	Defects Liability	
	Measurement and Evaluation	
	Variations and Adjustments	
	Contract Price and Payment	
	Fermination by Procuring Entity	
	Suspension and Termination by Contractor	
	Risk and Responsibility	
	nsurance	
	Force Majeure	
	lettlement of Claims and Disputes	
20. 5	ettiement of Claims and Disputes	120
Secti	on IX - Special Conditions of Contract	130
SEC	TION X - CONTRACT FORMS	132
	M No. 1 - NOTIFICATION OF INTENTION TO AWARD	
	M No. 2 –REQUEST FOR REVIEW	
	M No. 3 – LETTER OF AWARD	
	M No. 4 – CONTRACT AGREEMENT	
	M No. 5 - PERFORMANCE SECURITY [Option 1 - Unconditional DemandBank Guarantee]	
TUK!	M No. 6- PERFORMANCE SECURITY [Option 2 – Performance Bond]	1.38

TENDER DOCUMENTS FOR <u>PROCUREMENT OF WORKS (BUILDING AND ASSOCIATED CIVIL ENGINEERING WORKS)</u>

1) NAME AND CONTACT ADDRESSES OF PROCURING ENTITY

Name... STATE DEPARTMENT FOR MSME DEVELOPMENT

Address... P.O. Box 30547- 00100, Nairobi

Email address... procurement@ushirika.go.ke

- 2) Invitation to Tender (ITT) No. W.P. ITEM NO. D1184 NB/NB/2201 JOB NO. 11108A
- 3) Tender Name PROPOSED RENOVATION WORKS AND ASSOCIATED SERVICES AT OFFICES FOR THE PRINCIPAL SECRETARY, STATE DEPARTMENT FOR MSME DEVELOPMENT ON 12TH FLOOR, BLOCK A EASTERN WING-NSSF BUILDING, NAIROBI

.

INVITATION TO TENDER

PROCURING ENTITY: STATE DEPARTMENT FOR COOPERATIVES

CONTRACT NAME AND DESCRIPTION: PROPOSED RENOVATION WORKS AND ASSOCIATED SERVICES AT OFFICES FOR THE PRINCIPAL SECRETARY, STATE DEPARTMENT FOR MSME DEVELOPMENT ON 12TH FLOOR, BLOCK A EASTERN WING-NSSF BUILDING, NAIROBI

- 1. The Principal Secretary, State Department for MSME Development invites sealed tenders for the construction of Proposed Renovation Works and Associated Services at Offices For The Principal Secretary, State Department for MSME Development On the 12th Floor, Block A, Eatsern Wing-NSSF Building, Nairobi
- 2 Tendering will be conducted under open competitive method (National) using a standardized tender document. Tendering is open to all qualified
 - and interested Tenderers.
- 3. Qualified and interested tenderers may obtain further information and inspect the Tender Documents during office hours [. 0900 to 1500 hours] at the address given below.
- 4 A complete set of tender documents may be purchased or obtained by interested tenders upon payment of a non- refundable fees of *Kenya shillings* 1000 in cash or Banker's Cheque and payable to the address given below. Tender documents may be obtained electronically from the Website(s) https://ushirika.go.ke. Or www.supplier.treasury.go.ke. Tender documents obtained electronically will be free of charge.
- 5. Tender documents may be viewed and downloaded for free from the website (as per tender advertisement). Tenderers who download the tender document must forward their particulars immediately to as per tender advertisement to facilitate any further clarification or addendum.
- 6. Tenders shall be quoted be in Kenya Shillings and shall include all taxes. Tenders shall remain valid for 126 days from the date of opening of tenders.
- 7. All Tenders must be accompanied by a "tender Security" of Kshs.375, 000.00.
- **8** The Tenderer shall chronologically serialize all pages of the tender documents submitted.
- 9. Completed tenders must be delivered to the address below on or before 11th January 2023 at 10:30am.
- 10. Tenders will be opened immediately after the deadline date and time specified above or any dead line date and times specified later. Tenders will be publicly opened in the presence of the Tenderers' designated representatives who choose to attend at the address below.
- 11. Late tenders will be rejected.
- **12.** The addresses referred to above are:

A. Address for obtaining further information and for purchasing tender documents

- (1) Name of Procuring Entity. STATE DEPARTMENT FOR COOPERATIVES
- (2) Physical address for hand Courier Delivery to an office or Tender Box (City, Street Name, Building, Floor Number and Room).

Principal Secretary, NSSF Building, Block A, 16TH Floor Eastern Wing, Bishop Road, Upper hill.

- (3) Postal Address -P.O. Box 30547-00100, Nairobi
- (4) Insert name, telephone number and e-mail address of the officer to be contacted.

Mr Boniface Muli, Phone no: 0716392375 Email: bmkingoto@gmail.com Hillary Kemboi, Phone no: 0725790243 Email: hilkaitany@gmail.com

B. Address for Submission of Tenders.

- 1) Name of Procuring Entity. STATE DEPARTMENT FOR COOPERATIVES
- 2) Postal Address.
- 3) Physical address for hand Courier Delivery to an office or Tender Box (City, Street Name, Building, Floor Number and Room).

Principal Secretary, NSSF Building, Block A, 16TH Floor Eastern Wing, Bishop Road, Upper hill.

C. Address for Opening of Tenders.

- 1) Name of Procuring Entity. STATE DEPARTMENT FOR COOPERATIVES
- 2) Physical address for the location (City, Street Name, Building, Floor Number and Room).

NSSF Building, Block A, 16TH Floor Eastern Wing, Bishop Road, Upper hill.

Principal Secretary, State Department for Cooperatives

Name	
	(Official of the Procuring Entity issuing the invitation)
Designation	
Signature	
Date	



SECTION I - INSTRUCTIONS TO TENDERERS

A GENERAL PROVISIONS

1.0 Scope of tender

1.1 The Procuring Entity as defined in the Appendix to Conditions of Contract invites tenders for Works Contract as described in the tender documents. The name, identification, and number of lots (contracts) of this Tender Document are specified in the TDS.

12 Throughout this tendering document:

- a) The term "inwriting" means communicated in written form (e.g. by mail, e-mail, fax, including if specified in the TDS, distributed or received through the electronic-procurement system used by the Procuring Entity) with proof of receipt;
- b) if the context so requires, "singular" means "plural" and vice versa;
- c) "Day" means calendar day, unless otherwise specified as "Business Day". A Business Day is any day that is an official working day of the Procuring Entity. It excludes official public holidays.

20 Fraud and corruption

- The Procuring Entity requires compliance with the provisions of the Public Procurement and Asset Disposal Act, 2015, Section 62 "Declaration not to engage in corruption". The tender submitted by a person shall include a declaration that the person shall not engage in any corrupt or fraudulent practice and a declaration that the person or his or her sub-contractors are not debarred from participating in public procurement proceedings.
- The Procuring Entity requires compliance with the provisions of the Competition Act 2010, regarding collusive practices in contracting. Any tenderer found to have engaged in collusive conduct shall be disqualified and criminal and/or civil sanctions may be imposed. To this effect, Tenders shall be required to complete and sign the "Certificate of Independent Tender Determination" annexed to the Form of Tender.
- 23 Tenderers shall permit and shall cause their agents (whether declared or not), subcontractors, sub-consultants, service providers, suppliers, and their personnel, to permit the Procuring Entity to inspect all accounts, records and other documents relating to any initial selection process, pre-qualification process, tender submission, proposal submission, and contract performance (in the case of award), and to have them audited by auditors appointed by the Procuring Entity.
- 24 Unfair Competitive Advantage Fairness and transparency in the tender process require that the firms or their Affiliates competing for a specific assignment do not derive a competitive advantage from having provided consulting services related to this tender. To that end, the Procuring Entity shall indicate in the **Data Sheet** and make available to all the firms together with this tender document all in formation that would in that respect give such firm any unfair competitive advantage over competing firms.

3.0 Eligible tenderers

- A Tenderer may be a firm that is a private entity, a state-owned enterprise or institution subject to ITT 3.8, or an individual or any combination of such entities in the form of a joint venture (JV) under an existing agree mentor with the intent to enter in to such an agreement supported by a letter of intent. In the case of a joint venture, all members shall be jointly and severally liable for the execution of the entire Contract in accordance with the Contract terms. The JV shall nominate a Representative who shall have the authority to conduct all business for and on behalf of any and all the members of the JV during the tendering process and, in the event the JV is awarded the Contract, during contract execution. Members of a joint venture may not also make an individual tender, be a subcontractor in a separate tender or be part of another joint venture for the purposes of the same Tender. The maximum number of JV members shall be specified in the **TDS**.
- 32 Public Officers of the Procuring Entity, their Spouses, Child, Parent, Brothers or Sister. Child, Parent, Brother or Sister of a Spouse, their business associates or agents and firms/organizations in which they have a substantial or controlling interest shall not be eligible to tender or be awarded a contract. Public Officers are also not allowed to participate in any procurement proceedings.
- A Tenderer shall not have a conflict of interest. Any tenderer found to have a conflict of interest shall be disqualified. A tenderer may be considered to have a conflict of interest for the purpose of this tendering process, if the tenderer:

- a) Directly or indirectly controls, is controlled by or is under common control with an other tenderer;
- b) Receives or has received any director indirect subsidy from another tenderer;
- c) Has the same legal representative as an other tenderer;
- d) Has a relationship with an other tenderer, directly or through common third parties, that puts it in a position to influence the tender of an other tenderer, or influence the decisions of the Procuring Entity regarding this tendering process;
- e) Any of its affiliates participated as a consultant in the preparation of the design or technical specifications of the goods or works that are the subject of the tender;
- f) Any of its affiliates has been hired (or is proposed to be hired) by the Procuring Entity as a consultant for Contract implementation;
- g) Would be providing goods, works, or non-consulting services resulting from or directly related to consulting services for the preparation or implementation of the contract specified in this Tender Document;
- h) Has a close business or personal relationship with senior management or professional staff of the Procuring Entity who has the ability to influence the bidding process and:
 - i) Are directly or indirectly involved in the preparation of the Tender document or specifications of the Contract, and/or the Tender evaluation process of such contract; or
 - ii) May be involved in the implementation or supervision of such Contract unless the conflicts temming from such relationship has been resolved in a manner acceptable to the Procuring Entity throughout the tendering process and execution of the Contract.
- 34 A tenderer shall not be involved in corrupt, coercive, obstructive or fraudulent practice. A tenderer that is proven to have been involved in any of these practices shall be automatically disqualified
- A Tenderer (either individually or as a JV member) shall not participate in more than one Tender, except for permitted alternative tenders. This includes participation as a subcontractor in other Tenders. Such participation shall result in the disqualification of all Tenders in which the firm is involved. Members of a joint venture may not also make an individual tender, be a sub-contractor in a separate tender or be part of another joint venture for the purposes of the same Tender. A firm that is not a tenderer or a JV member may participate as a subcontractor in more than one tender.
- A Tenderer may have the nationality of any country, subject to the restrictions pursuant to ITT3.9. ATenderer shall be deemed to have the nationality of a country if the Tenderer is constituted, incorporated or registered in and operates in conformity with the provisions of the laws of that country, as evidenced by its articles of incorporation (or equivalent documents of constitution or association) and its registration documents, as the case may be. This criterion also shall apply to the determination of the nationality of proposed sub-contractors or sub-consultants for any part of the Contract including related Services.
- 3.7 A Tenderer that has been debarred from participating in public procurement shall be ineligible to tender or be awarded a contract. The list of debarred firms and individuals is available from the website of PPRA www.ppra.go.ke.
- 38 A Tenderer that is a state-owned enterprise or a public institution in Kenya may be eligible to tender and be awarded Contract(s) only if it is determined by the Procuring Entity to meet the following conditions, i.e. if it is:
 - i) A legal public entity of Government and/or public administration,
 - ii) financially autonomous and not receiving any significant subsidies or budget support from any public entity or Government, and;
 - (iii) operating under commercial law and vested with legal rights and liabilities similar to any commercial enterprisetoenableitcompetewithfirmsintheprivatesectoronanequalbasis.
- 39 Firms and individuals shall be ineligible if their countries of origin are:
 - (a) As a matter of law or official regulations, Kenya prohibits commercial relations with that country;
 - (b) byanactofcompliancewith a decision of the United Nations Security Council taken under Chapter VII of the Charterof the United Nations, Kenya prohibits any import of goods or contracting of works or services from that country, or any payments to any country, person, or entity in that country.

A tenderer shall provide such documentary evidence of eligibility satisfactory to the Procuring Entity, as the Procuring Entity shall reasonably request.

- 3.10 Foreign tenderers are required to source at least forty (40%) percent of their contract inputs (in supplies, local sub-contracts and labor) from citizen suppliers and contractors. To this end, a foreign tenderer shall provide in its tender documentary evidence that this requirement is met. Foreign tenderers not meeting this criterion will be automatically disqualified. Information required to enable the Procuring Entity determine if this condition is met shall be provided for this purpose in "SECTIONI II EVALUATION AND QUALIFICATION CRITERIA, Item 9".
- 3.11 Pursuant to the eligibility requirements of ITT 3.10, a tender is considered a foreign tenderer, If it is registered in Kenya and has less than 51 percent ownership by nationals of Kenya and if it does not subcontract to foreign firms or individuals more than 10 percent of the contract price, excluding provisional sums. JVs are considered as foreign tenderers if the individual member firms registered in Kenya have less 51 percent ownership by nationals of Kenya. The JV shall not subcontract to foreign firms more than 10 percent of the contract price, excluding provisional sums.
- 3.12 The National Construction Authority Act of Kenya requires that all local and foreign contractors be registered with the National Construction Authority and be issued with a Registration Certificate before they can undertake any construction works in Kenya. Registration shall not be a condition for tender, but it shall be a condition of contract award and signature. A selected tenderer shall be given opportunity to register before such award and signature of contract. Application for registration with National Construction Authority may be accessed from the website www.nca.go.ke.
- 3.13 The Competition Act of Kenya requires that firms wishing to tender as Joint Venture undertakings which may prevent, distort or lessen competition in provision of services are prohibited unless they are exempt in accordance with the provisions of Section 25 of the Competition Act, 2010. JVs will be required to seek for exemption from the Competition Authority. Exemption shall not be a condition for tender, but it shall be a condition of contract award and signature. A JV tenderer shall be given opportunity to seek such exemption as a condition of award and signature of contract. Application for exemption from the Competition Authority of Kenya may be accessed from the website www.cak.go.ke.
- 4.14 A kenyan tenderer shall be eligible to tender if it provides evidence of having fulfilled his/her tax obligations by producing valid tax compliance certificate or tax exemption certificate issued by the Kenya Revenue Authority.

4.0 Eligiblegoods, equipment, and services

- Goods, equipment and services to be supplied under the Contract may have their origin in any country that is not ineligible under ITT 3.9. At the Procuring Entity's request, Tenderers may be required to provide evidence of the origin of Goods, equipment and services.
- 42 Any goods, works and production processes with characteristics that have been declared by the relevant national environmental protection agency or by other competent authority as harmful to human beings and to the environment shall not be eligible for procurement.

5.0 Tenderer's responsibilities

- 5.1 The tenderer shall bear all costs associated with the preparation and submission of his/her tender, and the Procuring Entity will in no case be responsible or liable for those costs.
- 52 The tenderer, at the tenderer's own responsibility and risk, is encouraged to visit and examine and inspect the Site of the Works and its surroundings and obtain all information that may be necessary for preparing the tender and entering into a contract for construction of the Works. The costs of visiting the Site shall beat the tenderer's own expense.
- The Tenderer and any of its personnel or agents will be granted permission by the Procuring Entity to enter upon its premises and lands for the purpose of such visit. The Tenderer shall indemnify the Procuring Entity again stall liability arising from death or personal injury, loss of or damage to property, and any other losses and expenses incurred as a result of the examination and inspection.

5.4 The tenderer shall provide in the Form of Tender and Qualification Information, a preliminary description of the proposed work method and schedule, including charts, as necessary or required.

B. CONTENTS OF TENDER DOCUMENTS

60 Sections of Tender Document

61 The tender document consists of Parts 1, 2, and 3, which includes all the sections specified below, and which should be read in conjunction with any Addenda issued in accordance with ITT 10.

PART 1: Tendering Procedures

Section I – Instructions to Tenderers Section II – Tender Data Sheet (TDS) Section III- Evaluation and Qualification Criteria Section IV – Tendering Forms

PART 2: Works' Requirements

Section V - Bills of Quantities Section VI - Specifications Section VII - Drawings

PART 3: Conditions of Contract and Contract Forms

Section VIII - General Conditions (GCC)

Section IX - Special Conditions of Contract

Section X- Contract Forms

- The Invitation to Tender Notice issued by the Procuring Entity is not part of the Contract documents. Unless obtained directly from the Procuring Entity, the Procuring Entity is not responsible for the completeness of the Tender document, responses to requests for clarification, the minutes of a pre-arranged site visit and those of the pre-Tender meeting (if any), or Addenda to the Tender document in accordance with ITT 10. Incase of any contradiction, documents obtained directly from the Procuring Entity shall prevail.
- 63 The Tenderer is expected to examine all instructions, forms, terms, and specifications in the Tender Document and to furnish with its Tender all information and documentation as is required by the Tender document.

7.0 Clarification of Tender Document, Site Visit, Pre-tender Meeting

- A Tenderer requiring any clarification of the Tender Document shall contact the Procuring Entity in writing at the Procuring Entity's address specified in the **TDS** or raise its enquiries during the pre-Tender meeting if provided for in accordance with ITT 7.2. The Procuring Entity will respond in writing to any request for clarification, provided that such request is received no later than the period specified in the **TDS** prior to the deadline for submission of tenders. The Procuring Entity shall forward copies of its response to all tenderers who have acquired the Tender documents in accordance with ITT 7.4, including a description of the inquiry but without identifying its source. If so specified in the **TDS**, the Procuring Entity shall also promptly publish its response at the web page identified in the **TDS**. Should the clarification result in changes to the essential elements of the Tender Documents, the Procuring Entity shall amend the Tender Documents following the procedure under ITT 8 and ITT 22.2.
- The Tenderer, at the Tenderer's own responsibility and risk, is encouraged to visit and examine and inspect the site(s) of the required contracts and obtain all information that may be necessary for preparing a tender. The costs of visiting the Site shall be at the Tenderer's own expense. The Procuring Entity shall specify in the **TDS** if a pre-arranged Site visit and or a pre-tender meeting will be held, when and where. The Tenderer's designated representative is invited to attend a pre-arranged site visit and a pre-tender meeting, as the case may be. The purpose of the site visit and the pre-tender meeting will be to clarify issues and to answer questions on any matter that may be raised at that stage.
- 73 The Tenderer is requested to submit any questions in writing, to reach the Procuring Entity not later than the period specified in the **TDS** before the meeting.
- Minutes of a pre-arranged site visit and those of the pre-tender meeting, if applicable, including the text of the questions asked by Tenderers and the responses given, together with any responses prepared after the meeting.

will be transmitted promptly to all Tenderers who have acquired the Tender Documents. Minutes shall not identify the source of the questions asked.

The Procuring Entity shall also promptly publish anonymized (*no names*) Minutes of the pre-arranged site visit and those of the pre-tender meeting at the web page identified in the **TDS**. Any modification to the Tender Documents that may become necessary as a result of the pre-arranged site visit and those of the pre-tender meeting shall be made by the Procuring Entity exclusively through the issue of an Addendum pursuant to ITT 8 and not through the minutes of the pre-Tender meeting. Non-attendance at the pre-arranged site visit and the pre-tender meeting will not be a cause for disqualification of a Tenderer.

80 Amendment of Tender Documents

- At any time prior to the deadline for submission of Tenders, the Procuring Entity may amend the Tender Documents by issuing addenda.
- Any addendum issued shall be part of the Tender Documents and shall be communicated in writing to all who have obtained the Tender Documents from the Procuring Entity. The Procuring Entity shall also promptly publish the addendum on the Procuring Entity's website in accordance with ITT 7.5.
- To give Tenderers reasonable time in which to take an addendum into account in preparing their Tenders, the Procuring Entity should extend the dead line for the submission of Tenders, pursuant to ITT 22.2.

C. PREPARATION OF TENDERS

9. Cost of Tendering

The Tenderer shall bear all costs associated with the preparation and submission of its Tender, and the Procuring Entity shall not be responsible or liable for those costs, regardless of the conduct or outcome of the tendering process.

10.0 Language of Tender

The Tender, as well as all correspondence and documents relating to the tender exchanged by the tenderer and the Procuring Entity, shall be written in the English Language. Supporting documents and printed literature that are part of the Tender may be in another language provided they are accompanied by an accurate and notarized translation of the relevant passages into the English Language, in which case, for purposes of interpretation of the Tender, such translation shall govern.

11.0 Documents Comprising the Tender

- 11.1 The Tender shall comprise the following:
 - a) Form of Tender prepared in accordance with ITT 12;
 - b) Schedules including priced Bill of Quantities, completed in accordance with ITT 12 and ITT 14;
 - c) Tender Security or Tender-Securing Declaration, in accordance with ITT 19.1;
 - d) Alternative Tender, if permissible, in accordance with ITT 13;
 - e) *Authorization*: written confirmation authorizing the signatory of the Tender to commit the Tenderer, in accordancewithITT20.3;
 - f) *Qualifications*: documentary evidence in accordance with ITT 17 establishing the Tenderer's qualifications to per form the Contract if its Tender is accepted;
 - g) Conformity: a technical proposal in accordance with ITT 16;
 - h) Any other document required in the TDS.
- In addition to the requirements under ITT 11.1, Tenders submitted by a JV shall include a copy of the Joint Venture Agreement entered into by all members. Alternatively, a letter of intent to execute a Joint Venture Agreement in the event of a successful Tender shall be signed by all members and submitted with the Tender, together with a copy of the proposed JV Agreement. Change of membership and conditions of the JV prior to contract signature will render the tenderliable for disqualification.

12.0 Form of Tender and Schedules

- **12.1** The Form of Tender and Schedules, including the Bill of Quantities, shall be prepared using the relevant forms furnished in Section IV, Tendering Forms. The forms must be completed with out any alterations to the text, and no substitutes shall be accepted except as provided under ITT 20.3. All blank spaces shall be filled in with the information requested. The Tenderer shall chronologically serialize all pages of the tender documents submitted.
- **12.2** The Tenderer shall furnish in the Form of Tender information on commissions and gratuities, if any, paid or to be paid to agents or any other party relating to this Tender.

13. Alternative Tenders

- 13.1 Unless otherwise specified in the TDS, alternative Tenders shall not be considered.
- When alternative times for completion are explicitly invited, a statement to that effect will be included in the **TDS**, and the method of evaluating different alternative times for completion will be described in Section III, Evaluation and Qualification Criteria.
- 133 Except as provided under ITT 13.4 below, Tenderers wishing to offer technical alternatives to the requirements of the Tender Documents must first price the Procuring Entity's design as described in the Tender Documents and shall further provide all information necessary for a complete evaluation of the alternative by the Procuring Entity, including drawings, design calculations, technical specifications, breakdown of prices, and proposed construction methodology and other relevant details. Only the technical alternatives, if any, of the Tenderer with the Winning Tender conforming to the basic technical requirements shall be considered by the Procuring Entity.
- When specified in the **TDS**, Tenderers are permitted to submit alternative technical solutions for specified parts of the Works, and such parts will be identified in the **TDS**, as will the method for their evaluating, and described in Section VII, Works' Requirements.

140 Tender Prices and Discounts

- The prices and discounts (including any price reduction) quoted by the Tenderer in the Form of Tender and in the Billof Quantities shall conform to the requirements specified below.
- The Tenderer shall fill in rates and prices for all items of the Works described in the Bill of Quantities. Items against which no rate or price is entered by the Tenderer shall be deemed covered by the rates for other items in the Bill of Quantities and will not be paid for separately by the Procuring Entity. An item not listed in the priced Bill of Quantities shall be assumed to be not included in the Tender, and provided that the Tender is determined substantially responsive notwithstanding this omission, the average price of the item quoted by substantially responsive Tenderers will be added to the Tender price and the equivalent total cost of the Tender so determined will be used for price comparison.
- The price to be quoted in the Form of Tender, in accordance with ITT 12.1, shall be the total price of the Tender, including any discounts offered.
- The Tenderer shall quote any discounts and the methodology for their application in the Form of Tender, in accordance with ITT 12.1.
- It will be specified in the **TDS** if the rates and prices quoted by the Tenderer are or are not subject to adjustment during the performance of the Contract in accordance with the provisions of the Conditions of Contract, except incases where the contract is subject to fluctuations and adjustments, not fixed price. In such a case, the Tenderer shall furnish the indices and weightings for the price adjustment formulae in the Schedule of Adjustment Data and the Procuring Entity may require the Tenderer to justify its proposed indices and weightings.
- Where tenders are being invited for individual lots (contracts)or for any combination of lots (packages), tenderers wishing to offer discounts for the award of more than one Contract shall specify in their Tender the price reductions applicable to each package, or alternatively, to individual Contracts within the package. Discounts shall be submitted in accordance with ITT 14.4, provided the Tenders for all lots (contracts) are opened at the sametime.

All duties, taxes, and other levies payable by the Contractor under the Contract, or for any other cause, as of the date 30 days prior to the deadline for submission of Tenders, shall be included in the rates and prices and the total Tender Price submitted by the Tenderer.

15.0 Currencies of Tender and Payment

- 15.1 The currency(ies) of the Tender and the currency(ies) of payments shall be the same.
- Tenderers shall quote entirely in Kenya Shillings. The unit rates and the prices shall be quoted by the Tenderer in the Bill of Quantities, entirely in Kenya shillings.
 - a) A Tenderer expecting to incur expenditures in other currencies for inputs to the Works supplied from outside Kenya (referred to as "the foreign currency requirements") shall (if so allowed in the TDS) indicate in the Appendix to Tender the percentage(s) of the Tender Price (excluding Provisional Sums), needed by the Tenderer for the payment of such foreign currency requirements, limited to no more than two foreign currencies.
 - b) The rates of exchange to be used by the Tenderer in arriving at the local currency equivalent and the percentage(s) mentioned in (a) above shall be specified by the Tenderer in the Appendix to Tender and shall be based on the exchange rate provided by the Central Bank of Kenya on the date 30 days prior to the actual date of tender opening. Such exchange rate shall apply for all foreign payments under the Contract.
- 153 Tenderers may be required by the Procuring Entity to justify, to the Procuring Entity's satisfaction, their local and foreign currency requirements, and to substantiate that the amounts included in the unit rates and prices and shown in the Schedule of Adjustment Data in the Appendix to Tender are reasonable, in which case a detailed break down of the foreign currency requirements shall be provided by Tenderers.

16.0 Documents Comprising the Technical Proposal

The Tenderer shall furnish a technical proposal including a statement of work methods, equipment, personnel, schedule and any other information as stipulated in Section IV, Tender Forms, insufficient detail to demonstrate the adequacy of the Tenderer's proposal to meet the work's requirements and the completion time.

17.0 Documents Establishing the Eligibility and Qualifications of the Tenderer

- 17.1 Tenderers shall complete the Form of Tender, included in Section IV, Tender Forms, to establish Tenderer's eligibility in accordance with ITT 4.
- In accordance with Section III, Evaluation and Qualification Criteria, to establish its qualifications to perform the Contract the Tenderer shall provide the information requested in the corresponding information sheets included in Section IV, Tender Forms.
- If a marg in of preference applies as specified in accordance with ITT 33.1, nation al tenderers, individually or in joint ventures, applying for eligibility for national preference shall supply all information required to satisfy the criteria for eligibility specified in accordance with ITT 33.1.
- 17.4 Tenderers shall be asked to provide, as part of the data for qualification, such information, including details of ownership, as shall be required to determine whether, according to the classification established by the Procuring Entity, a particular contractor or group of contractors qualifies for a margin of preference. Further the information will enable the Procuring Entity identify any actual or potential conflict of interest in relation to the procurement and/or contract management processes, or a possibility of collusion between tenderers, and thereby help to prevent any corrupt influence in relation to the procurement process or contract management.
- The purpose of the information described **in ITT 17.4** above overrides any claims to confidentiality which a tenderer may have. There can be no circumstances in which it would be justified for a tenderer to keep information relating to its ownership and control confidential where it is tendering to undertake public sector work and receive public sector funds. Thus, confidentiality will not be accepted by the Procuring Entity as a justification for a Tenderer's failure to disclose, or failure to provide required information on its ownership and control.
- 17.6 The Tenderer shall provide further documentary proof, information or authorizations that the Procuring Entity may request in relation to owner ship and control which in formation on any changes to the information which was provided by the tenderer under ITT 6.4. The obligations to require this information shall continue for the duration of the procurement process and contract performance and after completion of the contract, if any change to the information previously provided may reveal a conflict of interest in relation to the award or management of the contract.
- 17.7 All information provided by the tenderer pursuant to these requirements must be complete, current and accurate

as at the date of provision to the Procuring Entity. In submitting the information required pursuant to these requirements, the Tenderer shall warrant that the information submitted is complete, current and accurate as at the date of submission to the Procuring Entity.

- 178 If a tenderer fails to submit the information required by these requirements, its tender will be rejected. Similarly, ifthe Procuring Entity is unable, after taking reasonable steps, to verify to a reasonable degree the information submitted by a tenderer pursuant to these requirements, then the tender will be rejected.
- 179 If information submitted by a tenderer pursuant to these requirements, or obtained by the Procuring Entity (whether through its own enquiries, through notification by the public or otherwise), shows any conflict of interest which could materially and improperly benefit the tenderer in relation to the procurement or contract management process, then:
 - i) If the procurement process is still ongoing, the tenderer will bed is qualified from the procurement process,
 - ii) if the contract has been awarded to that tenderer, the contract award will be set as idepending the outcome of (iii),
 - iii) the tenderer will be referred to the relevant law enforcement authorities for investigation of whether the tenderer or any other person shave committed any criminal offence.
- 17.10 If a tenderer submits information pursuant to these requirements that is in complete, in accurate or out-of-date, or attempts to obstruct the verification process, then the consequences ITT 17.8 will ensue unless the tenderer can show to the reasonable satisfaction of the Procuring Entity that any such act was not material, or was due to genuine error which was not attributable to the intentional act, negligence or recklessness of the tender.

18.0 Period of Validity of Tenders

- 18.1. Tenders shall remain valid for the Tender Validity period specified in the **TDS**. The Tender Validity period starts from the date fixed for the Tender submission deadline (as prescribed by the Procuring Entity in accordance with ITT 22). At ender valid for a shorter period shall be rejected by the Procuring Entity as non-responsive.
- 18.2 In exceptional circumstances, prior to the expiration of the Tender validity period, the Procuring Entity may requestTendererstoextendtheperiodofvalidityoftheirTenders. Therequestandtheresponsesshallbemadein writing. If a Tender Security is requested in accordance with ITT 19, it shall also be extended for thirty (30) days beyond the deadline of the extended validity period. A Tenderer may refuse the request without forfeiting its Tendersecurity. A Tenderer granting therequests hall not be required or permitted to modify its Tender.

19.0 Tender Security

- 19.1 The Tenderer shall furnish as part of its Tender, either a Tender-Securing Declaration or a Tender Security as specified in the **TDS**, in original form and, in the case of a Tender Security, in the amount and currency **specified** in the **TDS**. A Tender-Securing Declaration shall use the form included in Section IV, Tender Forms.
- 192 If a Tender Security is specified pursuant to ITT 19.1, the Tender Security shall be a demand guarantee in any of the following forms at the Tenderer's option:
 - I) cash;
 - ii) a bank guarantee;
 - iii) a guarantee by an insurance company registered and licensed by the Insurance Regulatory Authority listed by the Authority;
 - (iv) a guarantee issued by a financial institution approved and licensed by the Central Bank of Kenya, from a reputable source, and an eligible country.
- 193 If an unconditional bank guarantee is issued by a bank located outside Kenya, the issuing bank shall have a correspondent bank located in Kenya to make it enforceable. The Tender Security shall be valid for thirty (30) days beyond the original validity period of the Tender, or beyond any period of extension if requested under ITT 18.2.
- 194 If a Tender Security or Tender-Securing Declaration is specified pursuant to ITT 19.1, any Tender not accompanied by a substantially responsive Tender Security or Tender-Securing Declaration shall be rejected by the Procuring Entity as non-responsive.
- If a Tender Security is specified pursuant to ITT 19.1, the Tender Security of unsuccessful Tenderers shall be returned as promptly as possible upon the successful Tenderer's signing the Contract and furnishing the Performance Security and any other documents required in the TDS. The Procuring Entity shall also promptly

- return the tender security to the tenderers where the procurement proceedings are terminated, all tenders were determined non-responsive or a bidder declines to extend tender validity period.
- The Tender Security of the successful Tenderer shall be returned as promptly as possible once the successful Tenderer has signed the Contract and furnished the required Performance Security, and any other documents required in the TDS.
- 19.7 The Tender Security may be forfeited or the Tender-Securing Declaration executed:
 - a) if a Tenderer withdraws its Tender during the period of Tender validity specified by the Tenderer on the Form of Tender, or any extension there to provided by the Tenderer; or
 - b) if the successful Tenderer fails to:
 - i) signthe Contract in accordance with ITT47; or
 - ii) furnish a Performance Security and if required in the TDS, and any other documents required in the TDS.
- 198 Where tender securing declaration is executed, the Procuring Entity shall recommend to the PPRA to debars the Tenderer from participating in public procurement as provided in the law.
- The Tender Security or the Tender-Securing Declaration of a JV shall be in the name of the JV that submits the Tender. If the JV has not been legally constituted into a legally enforceable JV at the time of tendering, the Tender Security or the Tender-Securing Declaration shall be in the names of all future members as named in the letter of intent referred to in ITT 4.1 and ITT 11.2.
- **19.10** A tenderer shall not issue a tender security to guarantee itself.

20.0 Format and Signing of Tender

- The Tenderer shall prepare one original of the documents comprising the Tender as described in ITT 11 and clearly mark it "ORIGINAL." Alternative Tenders, if permitted in accordance with ITT 13, shall be clearly marked "ALTERNATIVE." In addition, the Tenderer shall submit copies of the Tender, in the number specified in the **TDS** and clearly mark them "COPY." In the event of any discrepancy between the origin a landthe copies, the original shall prevail.
- 202 Tenderers shall mark as "CONFIDENTIAL" all information in their Tenders which is confidential to their business. This may include proprietary information, trade secrets, or commercial or financially sensitive information.
- The original and all copies of the Tender shall be typed or written in indelible ink and shall be signed by a person duly authorized to sign on behalf of the Tenderer. This authorization shall consist of a written confirmation as specified in the **TDS** and shall be attached to the Tender. The name and position held by each person signing the authorization must be typed or printed below the signature. All pages of the Tender where entries or amendments have been made shall be signed or initialed by the person signing the Tender.
- Incase the Tenderer is a JV, the Tender shall be signed by an authorized representative of the JV on behalf of the JV, and so as to be legally binding on all the members as evidenced by a power of attorney signed by their legally authorized representatives.
- Any inter-lineation, erasures, or overwriting shall be valid only if they are signed or initialed by the person signing the Tender.

D. SUBMISSION AND OPENING OF TENDERS

21.0 Sealingand Marking of Tenders

- 21.1 The Tenderer shall deliver the Tender in a single sealed envelope, or in a single sealed package, or in a single sealed container bearing the name and Reference number of the Tender, addressed to the Procuring Entity and a warning not to open before the time and date for Tender opening date. Within the single envelope, package or container, the Tenderer shall place the following separate, sealed envelopes:
 - a) in an envelope or package or container marked "ORIGINAL", all documents comprising the Tender, as described in ITT 11: and
 - b) in a nenvelope or package or container marked "COPIES", all required copies of the Tender; and
 - c) if alternative Tenders are permitted in accordance with ITT 13, and if relevant:

- i) in an envelope or package or container marked "ORIGINAL -ALTERNATIVE TENDER", the alternative Tender; and
- ii) in the envelope or package or container marked "COPIES- ALTERNATIVE TENDER", all required copies of the alternative Tender.

The inner envelopes or packages or containers shall:

- a) bear the name and address of the Procuring Entity,
- b) bear the name and address of the Tenderer; and
- c) bear the name and Reference number of the Tender.
- 21.2 If an envelope or package or container is not sealed and marked as required, the *Procuring Entity* will assume no responsibility for the misplacement or premature opening of the Tender. Tenders misplaced or opened prematurely will not be accepted.

220 Deadline for Submission of Tenders

- Tenders must be received by the Procuring Entity at the address specified in the **TDS** and no later than the date and timeals ospecified in the **TDS**. When so specified in the **TDS**, tenderers shall have the option of submitting their Tenders electronically. Tenderers submitting Tenders electronically shall follow the electronic Tender submission procedures specified in the **TDS**.
- The Procuring Entity may, at its discretion, extend the deadline for the submission of Tenders by amending the TenderDocumentsinaccordance with ITT 8, in which case all rights and obligations of the Procuring Entity and Tenderers previously subject to the deadline shall there after be subject to the deadline as extended.

23.0 Late Tenders

The Procuring Entity shall not consider any Tender that arrives after the deadline for submission of tenders, in accordance with ITT 22. Any Tender received by the Procuring Entity after the deadline for submission of Tenders shall be declared late, rejected, and returned unopened to the Tenderer.

24.0 Withdrawal, Substitution, and Modification of Tenders

- A Tenderer may withdraw, substitute, or modify its Tenderafterith as been submitted by sending a written notice, duly signed by an authorized representative, and shall include a copy of the authorization in accordance with ITT 20.3, (except that withdrawal notices do not require copies). The corresponding substitution or modification of the Tender must accompany the respective written notice. All notices must be:
 - a) prepared and submitted in accordance with ITT 20 and ITT 21 (except that withdrawals notices do not require copies), and in addition, the respective envelopes shall be clearly marked "WITHDRAWAL," "SUBSTITUTION," "MODIFICATION;" and
 - b) received by the Procuring Entity prior to the deadline prescribed for submission of Tenders, in accordance with ITT 22.
- 242 Tenders requested to be withdrawn in accordance with ITT 24.1 shall be returned unopened to the Tenderers.
- No Tender may be withdrawn, substituted, or modified in the interval between the deadline for submission of Tenders and the expiration of the period of Tender validity specified by the Tenderer on the Form of Tender or any extension thereof.

25. Tender Opening

- Except in the cases specified in ITT 23 and ITT 24.2, the Procuring Entity shall publicly open and read out all Tenders received by the deadline, at the date, time and place specified in the TDS, in the presence of Tenderers' designated representatives who chooses to attend. Any specific electronic Tender opening procedures required if electronic Tendering is permitted in accordance with ITT 22.1, shall be as specified in the TDS.
- First, envelopes marked "WITHDRAWAL" shall be opened and read out and the envelopes with the corresponding Tender shall not be opened but returned to the Tenderer. No Tender withdrawal shall be permitted unless the corresponding withdrawal notice contains a valid authorization to request the withdrawal and is read out at Tender opening.
- Next, envelopes marked "SUBSTITUTION" shall be opened and read out and exchanged with the corresponding Tender being substituted, and the substituted Tender shall not be opened, but returned to the

Tenderer. No Tender substitution shall be permitted unless the corresponding substitution notice contains a valid authorization to request the substitution and is read out at Tender opening.

- Next, envelopes marked "MODIFICATION" shall be opened and read out with the corresponding Tender. No Tender modification shall be permitted unless the corresponding modification notice contains a valid authorizationtorequestthemodificationandisreadoutatTenderopening.
- Next, all remaining envelopes shall be opened one at a time, reading out: the name of the Tenderer and whether there is a modification; the total Tender Price, per lot (contract) if applicable, including any discounts and alternative Tenders; the presence or absence of a Tender Security or Tender-Securing Declaration, if required; and any other details as the Procuring Entity may consider appropriate.
- Only Tenders, alternative Tenders and discounts that are opened and read out at Tender opening shall be considered further for evaluation. The Form of Tender and pages of the Bill of Quantities (to be decided on by the tender opening committee) are to be initialed by the members of the tender opening committee attending the opening.
- 25.7 At the Tender Opening, the Procuring Entitys hall neither discuss the merits of any Tender nor reject any Tender (except for late Tenders, in accordance with ITT 23.1).
- 258 The Procuring Entity shall prepare minutes of the Tender Opening that shall include, as a minimum:
 - a) the name of the Tenderer and whether there is a withdrawal, substitution, or modification;
 - b) the Tender Price, per lot (contract) if applicable, including any discounts;
 - c) any alternative Tenders;
 - d) the presence or absence of a Tender Security, if new as required;
 - e) number of pages of each tender document submitted.
- The Tenderers' representatives who are present shall be requested to sign the minutes. The omission of a Tenderer's signature on the minutes shall not invalidate the contents and effect of the minutes. A copy of the tender opening register shall be distributed to all Tenderers.

E. EVALUATION AND COMPARISON OF TENDERS

26. Confidentiality

- Information relating to the evaluation of Tenders and recommendation of contract award shall not be disclosed to Tenderersorany other persons not officially concerned with the Tender process until information on Intention to Award the Contract is transmitted to all Tenderers in accordance with ITT 43.
- Any effort by a Tenderer to influence the Procuring Entity in the evaluation of the Tenders or Contract award decisions may result in the rejection of its tender.
- Not withstanding ITT 26.2, from the time of tender opening to the time of contract award, if a tenderer wishes to contact the Procuring Entity on any matter related to the tendering process, it shall do so in writing.

27.0 Clarification of Tenders

- To assist in the examination, evaluation, and comparison of the tenders, and qualification of the tenderers, the Procuring Entity may, at its discretion, ask any tenderer for a clarification of its tender, given a reasonable time for aresponse. Any clarification submitted by a tenderer that is not in response to a request by the Procuring Entity shallnot be considered. The Procuring Entity's request for clarification and the response shall be in writing. No change, including any voluntary increase or decrease, in the prices or substance of the tender shall be sought, offered, or permitted, except to confirm the correction of arithmetic errors discovered by the Procuring Entity in the evaluation of the tenders, in accordance with ITT 31.
- 272 If a tenderer does not provide clarifications of its tender by the date and time set in the Procuring Entity's request for clarification, its Tender may be rejected.

28.0 Deviations, Reservations, and Omissions

- 28.1 During the evaluation of tenders, the following definitions apply:
 - a) "Deviation" is a departure from the requirements specified in the tender document;
 - b) "Reservation" is the setting of limiting conditions or withholding from complete acceptance of the

- requirements specified in the tender document; and
- c) "Omission" is the failure to submit part or all of the information or documentation required in the Tender document.

29.0 Determination of Responsiveness

- 29.1 The Procuring Entity's determination of a Tender's responsiveness is to be based on the contents of the tender itself, as defined in ITT 11.
- A substantially responsive Tender is one that meets the requirements of the Tender document withoutmaterial deviation, reservation, or omission. A material deviation, reservation, or omission is one that, if accepted, would:
 - a) Affect in any substantial way the scope, quality, or performance of the Works specified in the Contract;
 - b) limit in any substantial way, inconsistent with the tender document, the Procuring Entity's rights or the tenderer's obligations under the proposed contract;
 - c) if rectified, would unfairly affect the competitive position of other tenderers presenting substantially responsive tenders.
- 293 The Procuring Entity shall examine the technical aspects of the tender submitted in accordance with ITT 16, to confirm that all requirements of Section VII, Works' Requirements have been met without any material deviation, reservation or omission.
- 29.4 If a tender is not substantially responsive to the requirements of the tender document, it shall be rejected by the Procuring Entity and may not subsequently be made responsive by correction of the material deviation, reservation, or omission.

30.0 Non-material Non-conformities

- *30.1* Provided that a tender is substantially responsive, the Procuring Entity may waive any non-conformities in the tender.
- 30.2 Provided that a Tender is substantially responsive, the Procuring Entity may request that the tenderer submit the necessary information or documentation, within a reasonable period of time, to rectify non-material non-conformities in the tender related to documentation requirements. Requesting information or documentation on such non-conformities shall not be related to any aspect of the price of the tender. Failure of the tenderer to comply with the request may result in the rejection of its tender.
- 303 Provided that a tender is substantially responsive, the Procuring Entity shall rectify quantifiable non-material non-conformities related to the Tender Price. To this effect, the Tender Price shall be adjusted, for comparison purposes only, to reflect the price of a missing or non-conforming item or component in the manner specified in the TDS.

31.0 Arithmetical Errors

- 31.1 The tender sum as submitted and read out during the tender opening shall be absolute and final and shall not be the subject of correction, adjustment or amendment in any way by any person or entity.
- 31.2 Provided that the Tender is substantially responsive, the Procuring Entity shall handle errors on the following basis:
 - a) Any error detected if considered a major deviation that affects the substance of the tender, shall lead to disqualification of the tender as non-responsive.
 - b) Any errors in the submitted tender arising from a miscalculation of unit price, quantity, subtotal and total bidpriceshallbe considered as a major deviation that affects the substance of the tender and shall lead to disqualification of the tender as non-responsive. and
 - c) if there is a discrepancy between words and figures, the amount in words shall prevail
- 31.3 Tenderers shall be notified of any error detected in their bid during the notification of award.

32.0 Conversion to Single Currency

For evaluation and comparison purposes, the currency(ies) of the Tender shall be converted in to a single currency asspecified in the **TDS**.

33.0 Margin of Preference and Reservations

- A margin of preference may be allowed only when the contract is open to international competitive tendering where foreign contractors are expected to participate in the tendering process and where the contract exceeds the value/threshold specified in the Regulations.
- 332 A margin of preference shall not be allowed unless it is specified so in the TDS.
- 333 Contracts procured on basis of international competitive tendering shall not be subject to reservations exclusive to specific groups as provided in ITT 33.4.
- Where it is intended to reserve a contract to as pecific group of businesses (these groups are Small and Medium Enterprises, Women Enterprises, Youth Enterprises and Enterprises of persons living with disability, as the case may be), and who are appropriately registered as such by the authority to be specified in the **TDS**, a procuring entity shall ensure that the invitation to tender specifically indicates that only businesses or firms belonging to the specified group are eligible to tender. No tender shall be reserved to more than one group. If not so stated in the Invitation to Tender and in the Tender documents, the invitation to tender will be open to all interested tenderers.

34.0 Nominated Subcontractors

- 34.1 Unless otherwise stated in the **TDS**, the Procuring Entity does not intend to execute any specific elements of the Works by subcontractors selected/nominated by the Procuring Entity. Incase the ProcuringEntity nominates a subcontractor, the subcontract agreement shall be signed by the Subcontractor and the Procuring Entity. The main contract shall specify the working arrangements between the main contractor and the nominated subcontractor.
- 34.2 Tenderers may propose sub-contracting up to the percentage of total value of contracts or the volume of works as specified in the TDS. Subcontractors proposed by the Tenderer shall be fully qualified for their parts of the Works.
- 34.3 Domestic subcontractor's qualifications shall not be used by the Tenderer to qualify for the Works unless their specialized parts of the Works were previously designated so by the Procuring Entity in the **TDS** a scan be met by subcontractors referred to hereafter as 'Specialized Subcontractors', in which case, the qualifications of the Specialized Subcontractorsproposed by the Tenderer may be added to the qualifications of the Tenderer.

35. Evaluation of Tenders

- 35.1 The Procuring Entity shall use the criteria and methodologies listed in this ITT and Section III, Evaluation and Qualification Criteria No other evaluation criteria or methodologies shall be permitted. By applying the criteria and methodologies the Procuring Entity shall determine the Lowest Evaluated Tender in accordance with ITT 40
- 352 To evaluate a Tender, the Procuring Entity shall consider the following:
 - a) priceadjustment in accordance with ITT 31.1 (iii); excluding provisional sums and contingencies, if any, but including Daywork items, where priced competitively;
 - b) price adjustment due to discounts offered in accordance with ITT 14.4;
 - c) converting the amount resulting from applying (a) and (b) above, if relevant, to a single currency in accordance with ITT 32;
 - d) price djustment due to quantifiable non material non-conformities in accordance with ITT 30.3; and
 - e) any additional evaluation factors specified in the **TDS** and Section III, Evaluation and Qualification Criteria.
- 353 The estimated effect of the price adjustment provisions of the Conditions of Contract, applied over the period of execution of the Contract, shall not be considered in Tender evaluation.
- Where the tender involves multiple lots or contracts, the tenderer will be allowed to tender for one or more lots (contracts). Each lot or contract will be evaluated in accordance with ITT 35.2. The methodology to determine the lowest evaluated tenderer or tenderers base done lot (contract) or based on a combination of lots (contracts), will be specified in Section III, Evaluation and Qualification Criteria. In the case of multiple lots or contracts, tenderer will be will be required to prepare the Eligibility and Qualification Criteria Form for each Lot.

36.0 Comparison of tenders

The Procuring Entity shall compare the evaluated costs of all substantially responsive Tenders established in accordance with ITT 35.2 to determine the Tender that has the lowest evaluated cost.

37.0 Abnormally low tenders and abnormally high tenders

Abnormally LowTenders

- 37.1 An Abnormally Low Tender is one where the Tender price, in combination with other elements of the Tender, appears so low that it raises material concerns as to the capability of the Tenderer in regards to the Tenderer's ability to perform the Contract for the offered Tender Price or that genuine competition between Tenderersis compromised.
- 37.2 In the event of identification of a potentially Abnormally Low Tender, the Procuring Entity shall seek written clarifications from the Tenderer, including detailed price analyses of its Tender price in relation to the subject matter of the contract, scope, proposed methodology, schedule, allocation of risks and responsibilities and any other requirements of the Tender document.
- 373 After evaluation of the price analyses, in the event that the Procuring Entity determines that the Tenderer has failed to demonstrate its capability to perform the Contract for the offered Tender Price, the Procuring Entity shall reject the Tender.

Abnormally high tenders

- Anabnormally high tender price is one where the tender price, in combination with other constituent elements of the Tender, appears unreasonably too high to the extent that the Procuring Entity is concerned that it (the Procuring Entity) may not be getting value for money or it may be paying too high a price for the contract compared with market prices or that genuine competition between Tenderers is compromised.
- Incase of a nab normally high price, the Procuring Entity shall make a survey of the market prices, check if the estimated cost of the contract is correct and review the Tender Documents to check if the specifications, scope of work and conditions of contract are contributory to the abnormally high tenders. The Procuring Entity may also seek written clarification from the tenderer on the reason for the high tender price. The Procuring Entity shall proceed as follows:
 - i) If the tender price is abnormally high based on wrong estimated cost of the contract, the Procuring Entity may accept or not a ccept the tender depending on the Procuring Entity's budget considerations.
 - ii) If specifications, scope of work and/or conditions of contract are contributory to the abnormally high tender prices, the Procuring Entity shall reject all tenders and may retender for the contract based on revised estimates, specifications, scope of work and conditions of contract, as the case may be.
- 37.6 If the Procuring Entity determines that the Tender Price is abnormally too high because genuine competition between tenderers is compromised (often due to collusion, corruption or other manipulations), the Procuring Entity shall reject all Tenders and shall institute or cause competent Government Agencies to institute an investigation on the cause of the compromise, before retendering.

38.0 Unbalanced and/ or front-loaded tenders

- 38.1 If in the Procuring Entity's opinion, the Tender that is evaluated as the lowest evaluated price is seriously unbalanced and/or frontloaded, the Procuring Entity may require the Tenderer to provide written clarifications. Clarifications may include detailed price analyses to demonstrate the consistency of the tender prices with the scope of works, proposed methodology, schedule and any other requirements of the Tender document.
- 382 After the evaluation of the information and detailed price analyses presented by the Tenderer, the Procuring Entity may as appropriate:
 - a) accept the Tender;
 - b) require that the total amount of the Performance Security be increased at the expense of the Tenderer to a level not exceeding a 30% of the Contract Price;
 - c) agree on a payment mode that eliminates the inherent risk of the Procuring Entity paying too much for undelivered works;
 - d) reject the Tender,

39.0 Qualifications of the tenderer

- 39.1 The Procuring Entity shall determine to its satisfaction whether the eligible Tenderer that is selected as having submitted the lowest evaluated cost and substantially responsive Tender, meets the qualifying criteria specified in Section III, Evaluation and Qualification Criteria.
- 39.2 The determination shall be based upon an examination of the documentary evidence of the Tenderer's qualifications submitted by the Tenderer, pursuant to ITT 17. The determination shall not take into consideration the qualifications of other firms such as the Tenderer's subsidiaries, parent entities, affiliates, subcontractors (other than Specialized Sub-contractors if permitted in the Tender document), or any other firm(s) different from the Tenderer.
- 393 An affirmative determination shall be a prerequisite for award of the Contract to the Tenderer. A negative determination shall result in disqualification of the Tender, in which event the ProcuringEntityshallproceedto the Tenderer who offers a substantially responsive Tender with the next lowest evaluated price to make a similar determination of that Tenderer's qualifications to perform satisfactorily.

40.0 Lowest evaluated tender

Having compared the evaluated prices of Tenders, the Procuring Entity shall determine the Lowest Evaluated Tender. The Lowest Evaluated Tender is the Tender of the Tenderer that meets the Qualification Criteria and whose Tender has been determined to be:

- a) Mostresponsive to the Tender document; and
- b) the lowest evaluated price.

41.0 Procuring entity's right to accept any tender, and to reject any or all tenders.

The Procuring Entity reserves the right to accept or reject any Tender and to annul the Tender process and reject all Tenders at any time prior to Contract Award, without there by incurring any liability to Tenderers. Incase of annulment, all Tenders submitted and specifically, Tender securities, shall be promptly returned to the Tenderers.

F. AWARD OF CONTRACT

42.0 Award criteria

The Procuring Entity shall award the Contract to the successful tenderer whose tender has been determined to be the Lowest Evaluated Tender.

430 Notice of Intention to Enter into a Contract/Notification of Award

Uponaward of the contract and Prior to the expiry of the Tender Validity Period the Procuring Entity shall issue a Notification of Intention to Enter into a Contract/Notification of award to all tenderers which shall contain, at a minimum, the following information:

- a) the name and address of the Tenderer submitting the successful tender;
- b) the Contract price of the successful tender;
- c) a statement of the reason(s) the tender of the unsuccessful tenderer to whom the letter is addressed was unsuccessful, unless the price information in (c) above already reveals the reason;
- d) the expiry date of the Standstill Period; and
- e) instruction son how to request a debriefing and/ or submit a complaint during the stand still period;

44.0 Stand still Period

- **44.1** The Contract shall not be signed earlier than the expiry of a Standstill Period of 14 days to allow any dissatisfied tender to launch a complaint. Where only one Tender is submitted, the Standstill Period shall not apply.
- Where a Standstill Period applies, it shall commence when the Procuring Entity has transmitted to each Tenderer the Notification of Intention to Enter into a Contract with the successful Tenderer.

45.0 Debriefing by The Procuring Entity

- 45.1 On receipt of the Procuring Entity's Notification of Intention to Enter into a Contract referred to in ITT 43, an unsuccessful tenderer may make a written request to the Procuring Entity for a debriefing on specific issues or concerns regarding their tender. The Procuring Entity shall provide the debriefing within five days of receipt of the request.
- Debriefings of unsuccessful Tenderers may be done in writing or verbally. The Tenderer shall bear its own costs of attending such a debriefing meeting.

46.0 Letter of Award

Prior to the expiry of the Tender Validity Period and upon expiry of the Standstill Period specified in ITT 42.1, upon addressing a complaint that has been filed with in the Standstill Period, the Procuring Entity shall transmit the Letter of Award to the successful Tenderer. The letter of award shall request the successful tenderer to furnish the Performance Security within 21 days of the date of the letter.

47.0 Signing of Contract

- 47.1 Upon the expiry of the fourteen days of the Notification of Intention to enter in to contract and upon the parties meeting their respective statutory requirements, the Procuring Entity shall send the successful Tenderer the Contract Agreement.
- **47.2** Within fourteen (14) days of receipt of the Contract Agreement, the successful Tenderer shall sign, date, and returnittotheProcuringEntity.
- 47.3 The written contract shall be entered into within the period specified in the notification of award and before expiry of the tender validity period.

48.0 Performance Security

- 48.1 Within twenty-one (21) days of the receipt of the Letter of Award from the Procuring Entity, the successful Tenderer shall furnish the Performance Security and, any other documents required in the **TDS**, in accordance with the General Conditions of Contract, subject to ITT 38.2 (b), using the Performance Security and other Forms included in Section X, Contract Forms, or another form acceptable to the Procuring Entity. A foreign institution providing a bank guarantee shall have a correspondent financial institution located in Kenya, unless the Procuring Entity has agreed in writing that a correspondent bank is not required.
- **48.2** Failure of the successful Tenderer to submit the above-mentioned Performance Security and otherdocuments required in the **TDS** or sign the Contract shall constitute sufficient grounds for the annulment of the award and forfeiture of the Tender Security. In that event the Procuring Entity may award the Contract to the Tenderer offering the next Best Evaluated Tender.
- **483** Performance security shall not be required for contracts estimated to cost less than the amount specified in the Regulations.

49.0 Publication of Procurement Contract

Within fourteen days after signing the contract, the Procuring Entity shall publish the awarded contract at its notice boards and websites; and on the Website of the Authority. At the minimum, the notice shall contain the following information:

- a) name and address of the Procuring Entity;
- b) name and reference number of the contract being awarded, a summary of its scope and the selection method used;
- c) the name of the successful Tenderer, the final total contract price, the contract duration;
- d) dates of signature, commencement and completion of contract;
- e) names of all Tenderers that submitted Tenders, and their Tender prices as readout at Tender opening.

50.0 Procurement related Complaints and Administrative Review

- **50.1** The procedures for making Procurement-related Complaints are as specified in the **TDS.**
- **50.2** A request for administrative review shall be made in the form provided under contract forms.

Section II - Tender Data Sheet (TDS)

The following specific data shall complement, supplement, or amend the provisions in the Instructions to Tenderers (ITT). Whenever there is a conflict, the provisions herein shall prevail over those in ITT.

Reference to ITC Clause	PARTICULARS OF APPENDIX TO INSTRUCTIONS TO TENDERS
A. General	
ITT 1.1	The name of the contract isPROPOSED RENOVATION WORKS AND ASOCIATED SERVICES AT OFFICES FOR THE PRINCIPAL SECRETARY, STATE DEPARTMENTFOR MSME DEVELOPMENT ON 12 TH FLOOR, BLOCK A, EASTERN WING-NSSF BUILDING, NAIROBI
	The reference number of the Contract isW.P. ITEM NO. D1184 NB/NB/2201 JOB NO. 11108A
	The number and identification of lots (contracts) comprising this Tender are [insert number and identification of lots (contracts)]
	Lot 1- Name N/A
	Lot 2- Name N/A
	Lot Name N/A ETC.
ITT 2.4	The Information made available on competing firms is as follows:
ITT 2.4	The firms that provided consulting services for the contract being tendered for are: STATE DEPARTMENT FOR PUBLIC WORKS, P.O.BOX 30743-00100 NAIROBI
ITT 3.1	Maximum number of members in the Joint Venture (JV) shall be: <i>Not applicable</i>
B. Contents of	Tender Document
ITT 7.1	(i) The Tenderer will submit any request for clarifications in writing at the Address
	State Department for Cooperatives
	to reach the Procuring Entity not later than <u>as indicated in the tender</u>
	to reach the Procuring Entity not later than <u>as indicated in the tender</u>
ITT 7.2	to reach the Procuring Entity not later than <u>as indicated in the tender</u> advertisement (ii) The Procuring Entity shall publish its response at the website <u>as indicated in the tender</u>
ITT 7.2	to reach the Procuring Entity not later thanas indicated in the tenderadvertisement (ii) The Procuring Entity shall publish its response at the websiteas indicated in the tenderadvertisement (A) A pre-arranged pretender site visit [insert "shall" or "shall not"] take place at the following date, time and place: _As indicated in the tender advertisement
ITT 7.2	to reach the Procuring Entity not later thanas indicated in the tender advertisement

Reference to ITC Clause	PARTICULARS OF APPENDIX TO INSTRUCTIONS TO TENDERS	
ITT 7.5	The Procuring Entity's website where Minutes of the pre-Tender meeting and the pre-arranged pretender will be published is N/A	
ITT 9.1	For Clarification of Tender purposes, for obtaining further information and for purchasing tender documents, the Procuring Entity's address is:	
	(1) Name of Procuring Entity PRINCIPAL SECRETARY, STATE DEPARTMENT FOR COOPERATIVES	
	(2) Physical address for hand Courier Delivery to an office or Tender Box (City, Street, Building, Floor Number and Room) — <u>Block A. 16th floor. Eastern Wing. NSSF</u> <u>Building, Bishop Road, Upperhill</u>	
	(3) Postal Address <i>P.O. Box 30547 - 00100, Nairobi</i>	
	(4) Insert name, telephone number and e-mail address of the officer to be contacted Mr Boniface Muli, Phone no: 0716392375 Email: bmkingoto@gmail.com Hillary Kemboi, Phone no: 0725790243 Email: hilkaitany@gmail.com	
C. Preparatio		
ITT 11.1 (h)	The Tenderer shall submit the following additional documents in its Tender: Program of works	
ITT 13.1	Alternative Tenders ["shall not be"]considered.	
ITT 13.2	Alternative times for completion ["shall not be"]permitted.	
ITT 13.4	Alternative technical solutions shall be permitted for the following parts of the Works: <i>Not applicable</i>	
ITT 14.5	The prices quoted by the Tenderer shall be: Fixed	
ITT 15.2 (a)	Foreign currency requirements anot allowed.	
ITT 18.1	The Tender validity period shall be120 days.	
ITT 18.3	(a) The Number of days beyond the expiry of the initial tender validity period will be30days.	
	(b) The Tender price shall be adjusted by the following percentages of the tender price:	
	(i) By Not applicable) % of the local currency portion of the Contract price adjusted to reflect local inflation during the period of extension, and	
	(ii) By Not applicable) % the foreign currency portion of the Contract price adjusted to reflect the international inflation during the period of extension.	
ITT 19.1	Tender shall provide a Tender Security The type of Tender security shall be <i>Bank guarantee</i> in the amount of Kenya shillings Three Hundred and Seventy Five Thousand(Ksh 500,000.00)	
ITT 20.1	In addition to the original of the Tender, the number of copies is: <i>One</i> (1)	
ITT 20.3	The written confirmation of authorization to sign on behalf of the Tenderer shall consist of: <i>proof of Power of attorney</i>	
D. Submission	n and Opening of Tenders	
ITT 22.1	(A) For <u>Tender submission purposes</u> only, the Procuring Entity's address is:	
	Name of Procuring Entity PRINCIPAL SECRETARY, STATE DEPARTMENT FOR COOPERATIVES (1) Postal Address B.O. Bay 20547, 00100, Nairahi	
	 (1) Postal Address P.O. Box 30547 - 00100, Nairobi (2) Physical address for hand Courier Delivery to an office or Tender Box NSSF 	
	Building, Bishop Road, Upperhill	
	(3) Date and time for submission of Tenders As indicated in tender advertisment	

Reference to ITC Clause	PARTICULARS OF APPENDIX TO INSTRUCTIONS TO TENDERS
	(5) Tenders shall shall not submit tenders electronically.
ITT 25.1	The Tender opening shall take place at the time and the address for Opening of Tenders provided below: As indicated in the tender advertisment
	(1) Name of Procuring Entity PRINCIPAL SECRETARY, STATE DEPARTMENT FOR COOPERATIVES
	(2) Physical address for the location NSSF Building, Bishop Road, Upperhill
	(3) State date and time of tender opening. As indicated in the tender advertisment
ITT 25.1	If Tenderers are allowed to submit Tenders electronically, they shall follow the electronic tender submission procedures specified below [insert a description of the electronic Tender opening procedures]: N/A
E. Evaluation	and Comparison of Tenders
ITT 30.3	The adjustment shall be based on the[insert "average" or "highest"] price of the item or component as quoted in other substantially responsive Tenders. If the price of the item or component cannot be derived from the price of other substantially responsive Tenders, the Procuring Entity shall use its best estimate.
TT 32.1	The currency that shall be used for Tender evaluation and comparison purposes only to convert at the selling exchange rate all Tender prices expressed in various currencies into a single currency is: Kenya Shillings [insert name of currency]
	The source of exchange rate shall be: The Central bank of Kenya (mean rate)
	The date for the exchange rate shall be: the deadline date for Submission of the Tenders.
	For comparison of Tenders, the Tender Price, corrected pursuant to ITT 31, shall first be broken down into the respective amounts payable in various currencies by using the selling exchange rates specified by the Tenderer in accordance with ITT 15.1.
	In the second step, the Procuring Entity will convert the amounts in various currencies in which the Tender Price is payable (excluding Provisional Sums but including Daywork where priced competitively) to the single currency identified above at the selling rates established for similar transactions by the authority specified and, on the date, stipulated above.
ITT 33.2	A margin of preference shall <i>Not</i> apply.
ITT 33.4	The invitation to tender is extended to the following group that qualify for ReservationsNot applicable
ITT 34.1	At this time, the Procuring Entity["does not intend"] to execute certain specific parts of the Works by subcontractors selected in advance.

Reference to ITC Clause	PARTICULARS OF APPENDIX TO INSTRUCTIONS TO TENDERS
ITT 34.2	Contractor's may propose subcontracting: Maximum percentage of subcontracting permitted is: 10% of the total contract amount. Tenderers planning to subcontract more than 10% of total volume of work shall specify, in the Form of Tender, the activity (ies) or parts of the Works to be subcontracted along with complete details of the subcontractors and their qualification and experience.
ITT 34.3	The parts of the Works for which the Procuring Entity permits Tenderers to propose Specialized Subcontractors are designated as follows:
	qualifications of the proposed Specialized Subcontractors will be added to the qualifications of the Tenderer for the purpose of evaluation.
ITT 35.2 (e)	Additional requirements apply. These are detailed in the evaluation criteria in Section III, Evaluation and Qualification Criteria.
ITT 48.1	Other documents required in addition to the Performance Security are N/A
ITT 50.1	The procedures for making a Procurement-related Complaint are detailed in the "Notice of Intention to Award the Contract" herein and are also available from the PPRA Website www.ppra.go.ke or email complaints@ppra.go.ke .
	If a Tenderer wishes to make a Procurement-related Complaint, the Tenderer should submit its complaint following these procedures, in writing (by the quickest means available, that is either by hand delivery or email to:
	For the attention: [insert full name of person receiving complaints]
	Title/position: [insert title/position]
	Procuring Entity: [insert name of Procuring Entity]
	Email address: [insert email address]
	In summary, a Procurement-related Complaint may challenge any of the following (among others):
	(i) the terms of the Tender Documents; and
	(ii) the Procuring Entity's decision to award the contract.

SECTION III - EVALUATION AND OUALIFICATION CRITERIA

10 GENERAL PROVISIONS

- This section contains the criteria that the Employer shall use to evaluate tender and qualify tenderers. No other factors, methods or criteria shall be used other than specified in this tender document. The Tenderer shall provide all the information requested in the forms included in Section IV, Tendering Forms. The Procuring Entity shall use the Standard Tender Evaluation Document for Goods and Works for evaluating Tenders.
- Wherever a Tenderer is required to state a monetary amount, Tenderers should indicate the Kenya Shilling equivalent using the rate of exchange determined as follows:
 - a) For construction turnover or financial data required for each year Exchange rate prevailing on the last day of the respective calendar year (in which the amounts for that year is to be converted) was originally established.
 - b) Value of single contract Exchange rate prevailing on the date of the contract signature.
 - (c) Exchange rates shall be taken from the publicly available source identified in the ITT 14.3. Any error in determining the exchange rates in the Tender may be corrected by the Procuring Entity.

13 EVALUATION AND CONTRACT AWARD CRITERIA

The Procuring Entity shall use the criteria and methodologies listed in this Section to evaluate tenders and arrive at the Lowest Evaluated Tender. The tender that(i) meets the qualification criteria, (ii) has been determined to be substantially responsive to the Tender Documents, and (iii) is determined to have the Lowest Evaluated Tender price shall be selected for award of contract.

2.0 PRELIMINARY EXAMINATION FOR DETERMINATION OF

RESPONSIVENESS Preliminary examination for Determination of Responsiveness

The Procuring Entity will start by examining all tenders to ensure they meet in all respects the eligibility criteria and other mandatory requirements in the ITT, and that the tender is complete in all aspects in meeting the requirements provided for in the preliminary evaluation criteria outlined below. The Standard Tender Evaluation Report Document for Goods and Works for evaluating Tenders provides very clear guide on how to deal with review of these requirements. Tenders that do not pass the Preliminary Examination will be considered non-responsive and will not be considered further.

	PRELIMINARY EVALUATION CRITERIA / MANDATORY REQUIREMENTS FOR MAIN
S/No	CONTRACTOR
MR1	Dully filled and signed form of tender prepared in accordance with ITT 12
MR2	Provide proof of registration with the National Construction Authority (NCA) category 4 and above under
	builders works category with current annual contractors practicing license.
MR3	Must submit one original copy of the Tender Document and one copy . Submission of Original and Copy (all
MIKS	Volumes) in the format required by the procuring entity and all the tender document (all volumes) to be BOUND
MR4	Properly bound, perfect cover, hard cover or case bound(documents submitted in loose or spiral binding will be
	automatically disqualified) paginated, serialized tender document (each page of the tender submission must
	have a number and the numbers must be in chronological order). For pagination, Arabic Numerals shall be
	used, i.e. 1,2,3,4,5,6,7,8,9,10n (n being the last numerical page of the tender document)
MR5	Tender Security in accordance with ITT 19.1; of Bank Guarantee from a bank or insurance approved by Public
	Procurement Regulatory Authority (PPRA) in the amount of Kenya shillings 375,000.00. The tender security
	shall be as per the subscribed forms in the conditions.
MR6	Provide proof of power of attorney (of tender signatory if not director of the company/ partner, signed and
	stamped by Commissioner of Oaths)
MR7	Valid Copy of Certificate of Incorporation/ Registration. (Certified by a Commissioner of Oaths)
MR8	Valid Current Tax Compliance Certificate
MR9	Dully filled, signed and stamped Confidential Business Questionnaire
MR10	Valid Copy of Current Single Business permit (for the year 2022)
MR11	Submission of valid CR12 form showing the list of directors /shareholding (issued within the last 12months) or
	National Identity Card(s) for Sole Proprietorship/ Partnership
MR12	Letter of authority to seek references from the Tenderer's bankers.

MR13	Must fill and submit the Certificate of Independent Tender Determination in the format provided
MR14	Must fill and submit the Self-declaration form that the person/tenderer is not debarred in the matter of the Public
	Procurement and Asset Disposal Act 2015 in the format provided - Form SD1.
MR15	Must fill and submit the Self-declaration that the person/tenderer will not engage in any corrupt or fraudulent
	practice in the format provided - Form SD2
MR16	Must fill and submit Declaration and Commitment to The Code of Ethics in the format provided
MR17	Domestic Contractor's Agreement- A duly signed and stamped Agreement dated within the period of tender for
	this works between the Main contractor and the
	a) Electrical Installation works subcontractor
	b) Mechanical Installation Works Subcontractor
	Stating that if the main contractor is awarded the contract, he shall work with the firms as their domestic subcontractors
	The agreement must be witnessed by an attorney/advocate
	(Not necessary if the main contractor is registered for specialist work)
	NB:
	• The criteria for the subcontract bids shall be referred from the Mechanical and Electrical folios
	respectively.
	 Bidders who do not satisfy any of the above requirements shall be considered non responsive and their tenders will not be evaluated further.
	• <i>Preliminary Evaluation</i> for the proposed specialist works listed under ITT 34.3 to be as <i>contained in this volume</i> as per the section below.
	Order of evaluation of works will be as follows:
	a) Preliminary evaluation of Main Works
	b) Preliminary Evaluation of Electrical Installation Works, Mechanical Installation Works
	c) Technical Evaluation of Main Works (Qualification Form)
	d) Technical Evaluation of Electrical & Mechanical Works and Financial Evaluation

30 TENDER EVALUATION (ITT 35)

Price	evaluation:	in addition to	the criteri	a listed in	ITT 35.2 (a) $-$ (d) the followin	g criteria shal	l apply:
(i)	Alternative	Completion	Times, if 1	permitted	under ITT13.2,	will be evalua	ated as follow	/s:

- (ii) Alternative Technical Solutions for specified parts of the Works, if permitted under ITT 13.4, will be evaluated as follows:.....
- (iii) Other Criteria; if permitted under ITT 35.2(j):

.....

4.0 MULTIPLE CONTRACTS

Multiple contracts will be permitted in accordance with ITT 35.4. Tenderers are evaluated on basis of Lots and a lowest evaluated tenderer identified for each Lot. The Procuring Entity will select one Option of the two Options listed below for award of Contracts.

OPTION 1

(i) If a tenderer wins only one Lot, the tenderer will be awarded a contract for that Lot, provided the tenderer meets the Eligibility and Qualification Criteria for that Lot.

(ii) If a tenderer wins more than one Lot, the tender will be awarded a contract for all won Lots, provided the tenderer meets the aggregate Eligibility and Qualification Criteria for all the won Lots. The tenderer will be awarded only the combinations for which the tenderer qualifies and the others will be considered for award to second lowest the tenderers.

OPTION2

The Procuring Entity will consider all possible combinations of won Lots [contract(s)] and determine the combination with the lowest evaluated price. Tenders will then be awarded to the Tenderer or Tenderers in the combination provided the tenderer meets the aggregate Eligibility and Qualification Criteria for all the won Lots.

5.0 ALTERNATIVE TENDERS (ITT 13.1)

Alternative Tenders (ITT 13.1)

An alternative if permitted under ITT 3.1, will be evaluated as follows:

The Procuring Entity shall consider Tenders offered for alternatives as specified in Part 2 - Works requirements. Only the technical alternatives, if any, of the Tenderer with the Best Evaluated Tender conforming to the basic technical requirements shall be considered by the Procuring Entity.

60 MARGIN OF PREFERENCE

- If the TDS so specifies, the Procuring Entity will grant a margin of preference of fifteen percent (15%) to be loaded on evaluated prices of the foreign tenderers, where the percentage of shareholding of Kenyan citizens is less than fifty- one percent (51%).
- 62 Contractors shall be asked to provide, as part of the data for qualification, such information, including details of ownership, as shall be required to determine whether, according to the classification established by the Procuring Entity, a particular contractor or group of contractors qualifies for a margin of preference.
- After Tenders have been received and reviewed by the Procuring Entity, responsive Tenders shall be assessed to ascertain their percentage of shareholding of Kenyan citizens. Responsive tenders shall be classified into the following groups:
 - i) *Group A:* tenders offered by Kenyan Contractors and other Tenderers where Kenyan citizens hold shares of over fifty one percent (51%).
 - ii) *Group B*: tenders offered by foreign Contractors and other Tenderers where Kenyan citizens hold shares of less than fifty one percent (51%).
- All evaluated tenders in each group shall, as a first evaluation step, be compared to determine the lowest tender, and the lowest evaluated tender in each group shall be further compared with each other. If, as a result of this comparison, a tender from Group A is the lowest, it shall be selected for the award of contract. If a tender from Group B is the lowest, an amount equal to the percentage indicated in Item 6.1 of the respective tender price, including unconditional discounts and excluding provisional sums and the cost of day works, if any, shall be added to the evaluated price offered in each tender from Group B. All tenders shall then be compared using new prices with added prices to Group B and the lowest evaluated tender from Group A. If the tender from Group A is still the lowest tender, it shall be selected forward. If not, the lowest evaluated tender from Group B based on the first evaluation price shall be selected.

7. Post qualification and Contract ward (ITT 39), more specifically,

- a) In case the tender <u>was subject to post-qualification</u>, the contract shall be awarded to the lowest evaluated tenderer, subject to confirmation of pre-qualification data, if so required.
- b) In case the tender <u>was not subject to post-qualification</u>, the tender that has been determined to be the lowest evaluated tenderer shall be considered for contract award, subject to <u>meeting each of the following conditions</u>.
 - i) The Tenderer shall demonstrate that it has access to, or has available, liquid assets, unencumbered real assets, lines of credit, and other financial means (independent of any contractual advance payment) sufficient to meet the construction cash flow of Kenya Shillings 12,500,000.00(Attach evidence in form of letter from bank, overdraft facility, current bank statements for the last 6 months)
 - *ii*) Minimum <u>average</u> annual construction turnover of Kenya Shillings <u>62,500,000.00</u> equivalent calculated as total certified payments received for contracts in progress and/or completed within the last <u>3</u> years.

(Attach evidence in form of audited accounts serialized on every page; duly signed and stamped by a registered auditor /audit firm (ICPAK REGISTERED)

iii)	or tl a pr 20, 0	ast3 of contract(s) of a similar nature executed within Kenya, the East African Community or a broad, that have been satisfactorily and substantially completed as time contractor, or joint venture member or sub-contractor each of minimum value Kenya shillings equivalents. (Attach evidence of letter of award, exptance letter, contract signed and certificate of practical completion)						
iv)	Cor	ntractor's Representative and Key Personnel, which are specified as listed in qualification form						
v)		tractors key equipment listed on the table "Contractor's Equipment" below and more specifically das <i>listed in qualification form</i>						
iv)	Oth	er conditions depending on their seriousness.						
	a)	History of non-performing contracts:						
		Tenderer and each member of JV in case the Tenderer is a JV, shall demonstrate that Non-performance of a contract did not occur because of the default of the Tenderer, or the member of a JV in the last						
	b)	Pending Litigation						
		Financial position and prospective long-term profit ability of the Single Tenderer, and in the case the Tenderer is a JV, of each member of the JV, shall remain sound according to criteria established with respect to Financial Capability under Paragraph (i) above if all pending litigation will be resolved against the Tenderer. Tenderer shall provide information on pending litigations in the appropriate form.						
	c)	Litigation History						
		There shall be no consistent history of court/arbitral award decisions against the Tenderer, in the last						

QUALIFICATION FORM*

1	2	3	4	5
Item No.	Qualification Subject	Qualification Requirement	Document To be Completed by Tenderer	For Procuring Entity's Use (Qualification met or Not Met)
1	Nationality	Nationality in accordance with ITT 3.6	Forms ELI – 1.1 and 1.2, with attachments	
2	Tax Obligations for Kenyan Tenderers	Has produced a current tax clearance certificate or tax exemption certificate issued by Kenya Revenue Authority in accordance with ITT 3.14.	Attachment	
3	Conflict of Interest	No conflicts of interest in accordance with ITT 3.3	Form of Tender	
4	PPRA Eligibility	Not having been declared ineligible by the PPRA as described in ITT 3.7	Form of Tender	
5	State- owned Enterprise	Meets conditions of ITT 3.8	Forms ELI – 1.1 and 1.2, with attachments	
6	Goods, equipment and services to be supplied under the contract	To have their origin in any country that is not determined ineligible under ITT 4.1	Forms ELI – 1.1 and 1.2, with attachments	
7	History of Non- Performing Contracts	Non-performance of a contract did not occur as a result of contractor default since 1 st January [].	Form CON-2	
8	Suspension Based on Execution of Tender/Proposal Securing Declaration by the Procuring Entity	Not under suspension based on-execution of a Tender/Proposal Securing Declaration pursuant to ITT 19.9	Form of Tender	
9	Pending Litigation	Tender's financial position and prospective long-term profitability still sound according to criteria established in 3.1 and assuming that all pending litigation will NOT be resolved against the Tenderer.	Form CON – 2	
10	Litigation History	No consistent history of court/arbitral award decisions against the Tenderer since 1 st January [insert year].	Form CON – 2	

^{1.} Non performance, as decided by the Employer, shall include all contracts where (a) nonperformance was not challenged by the contractor, including through referral to the dispute resolution mechanism under the respective contract, and (b) contracts that were so challenged but fully settled against the contractor. Non performance shall not include contracts where Employers decision was overruled by the dispute resolution mechanism. Non performance must be based on all information on fully settled disputes or litigation, i.e. dispute or litigation that has been resolved in accordance with the dispute resolution mechanism under the respective contract and where all appeal instances available to the Bidder have been exhausted.

^{2.} This requirement also applies to contracts executed by the Bidder as JV member.

11	Financial Capabilities	(i) The Tenderer shall demonstrate that it has access to, or	Form $FIN - 3.1$, with	
		has available, liquid assets, unencumbered real assets, lines	attachments	
		of credit, and other financial means (independent of any		
		contractual advance payment) sufficient to meet the		

1	2	3	4	5
Item	Qualification Subject	Qualification Requirement	Document To be Completed	For Procuring Entity's
No.			by Tenderer	Use (Qualification met or
				Not Met)
		construction cash flow requirements estimated as Kenya		
		Shillings 12,500,000.00 equivalent for the subject		
		contract(s) net of the Tenderer's other commitments.		
		(ii) The Tenderers shall also demonstrate, to the satisfaction		
		of the Procuring Entity, that it has adequate sources of		
		finance to meet the cash flow requirements on works		
		currently in progress and for future contract commitments.		
		(iii) The audited balance sheets or, if not required by the		
		laws of the Tenderer's country, other financial statements		
		acceptable to the Procuring Entity, for the last [3] years		
		shall be submitted and must demonstrate the current		
		soundness of the Tenderer's financial position and indicate		
		its prospective long-term profitability. <i>Attach evidence in</i>		
		form of letter from bank, overdraft facility, current bank		
		statements for the last 6 months)		
12	Average Annual	Minimum average annual construction turnover of Kenya	Form FIN – 3.2	
	Construction Turnover	Shillings 62,500,000.00, equivalent calculated as total		
		certified payments received for contracts in progress and/or		
		completed within the last 3 years, divided by 3 years Attach		
		evidence in form of audited accounts serialized on every		
		page; duly signed and stamped by a registered auditor /audit firm		
		(ICPAK REGISTERED)		
		(TCI TIK REGISTERED)		
13	General Construction	Experience under construction contracts in the role of prime	Form EXP – 4.1	
	Experience	contractor, JV member, sub-contractor, or management		
	_	contractor for at least the last 3 years, starting 1 st January		
		2017.		
14	Specific Construction &	A minimum number of 3 similar contracts specified below	Form EXP 4.2(a)	
	Contract Management	that have been satisfactorily and substantially completed as		
	Experience	a prime contractor, joint venture member, management		
		contractor or sub-contractor between 1st January 2017 and		
		tender submission deadline i.e3 (contracts, each of		
		minimum value Kenya shillings20,000,000.00		
		equivalent.		
		[Bidders shall attach copies of the following:		
		a) Letters of Award or,		
		b) Signed Contract and Completion Certificate for the		
		respective projects. or If project is ongoing it must be at least 80% complete. Bidder to		
		in project is ongoing it must be at least 80% complete. Didder to		

1	2	3	4	5
Item	Qualification Subject	Qualification Requirement	Document To be Completed	For Procuring Entity's
No.			by Tenderer	Use (Qualification met or
				Not Met)
		attach copies of interim payment certificates The similarity of		
		the contracts shall be based on the following: [Based on		
		Section VII, Scope of Works, specify the minimum key		
		requirements in terms of physical size, complexity,		
		construction method, technology and/or other		
		characteristics including part of the requirements that may		
		be met by specialized subcontractors, if permitted in		
		accordance with ITT 34.3]		

- 1. The similarity shall be based on the physical size, complexity, methods/technology and/or other characteristics described in the Bills of Quantities and Drawings. Summation of number of small value contracts (less than the value specified under requirement) to meet the overall requirement will not be accepted.
- 2. Substantial completion shall be based on 80% or more works completed under the contract.
- 3. For contracts under which the Bidder participated as a joint venture member or sub-contractor, only the Bidder's share, by value, shall be considered to meet this requirement.
- 4. In the case of JV, the value of contracts completed by its members shall not be aggregated to determine whether the requirement of the minimum value of a single contract has been met. Instead, each contract performed by each member shall satisfy the minimum value of a single contract as required for single entity. In determining whether the JV meets the requirement of total number of contracts, only the number of contracts completed by all members each of value equal or more than the minimum value required shall be aggregated.

Item No.	Qualification Subject	Qualification Requirement	Document To be Completed by Tenderer	For Procuring Entity's Use (Qualification met or Not Met)
	5. Equipment			
15	Contractors key equipment	 Pick up (2 tonne)— Four (4) Diesel generator(200kVA)- One (1) Tippers- Two (2) Notes If the equipment is owned, must provide CLEAR copies of logbook or proof of ownership. If equipment is hired or leased Provide a commitment letter from the lessor of the equipment addressed to the Principal Secretary — State Department for MSME Development indicating that the lessor shall avail the equipment upon award of the tender and submit a copy of a written agreement to lease between lessee and lessor indicating list of equipment and their corresponding copies of log books or proof of ownership by lessor; The equipment listed shall be available on site when required 	Form EQU: Equipment	

Item	Qualification Subject	Qualification Requirement	Document To be	For Procuring Entity's Use
No.	Qualification Subject	Quantitation requirement	Completed by Tenderer	(Qualification met or Not Met)
	6. Key Personnel	<u> </u>		
6.1	T	a) Project Manager	Form PER -1	
6.1	Contractor's Representative and Key Personnel	 a) Project Manager Minimum qualifications and technical experience Bachelor's degree in Architecture, Quantity Surveying, Construction Management or Civil / Structural Engineering. Registered Professional with the respective registration bodies Engineers Board of Kenya (EBK) or Board of Registration of Architects and Quantity Surveyors (BORAQS) with a valid practicing license - Mandatory General Experience -15 years. Specific experience on Construction of building works - 10 years. Bite Agent Minimum qualifications and technical experience Higher Diploma in Building Construction or equivalent. Specific experience on Construction of building works - 10 years. 	Form PER -1 & Form PER -2	
		 c) Foreman <u>Minimum qualifications and technical experience</u> 1. Certificate- Building Construction, Electrical, Mechanical 2. Experience – 5 years 		
		d) Artisans Minimum qualifications and technical experience 1 Trade Test certificate in relevant field 2 Experience-5 years		
		 e) Occupational Health and Safety Personnel Qualifications and technical experience 1. Certificate- Occupational Safety and Health 2. Experience – 5 years 		
		f) ICT Works Supervisor Minimum qualifications and technical experience 1. Bachelors degree/diploma holder in Information Technology/Computer Science/Computer Engineering 2. Experience-5 years		
		Note: Certified copies of certificates to be provided as		

	evidence.	

SECTION IV - TENDERING FORMS

QUALIFICATION FORMS

1. FOREIGN TENDERERS 40%RULE

Pursuant to ITT 3.9, a foreign tenderer must complete this form to demonstrate that the tender fulfils this condition.

ITEM	-	Describe location of Source	COST in K. shillings	Comments, if any
A	Local Labor			
1				
2				
3				
4				
5				
В	Sub contracts from Local source	es		
1				
2				
3				
4				
5				
С	Local materials			
1				
2				
3				
4				
5				
D	Use of Local Plant and Equipme	ent		
1				
2				
3				
4 5				
5				
Е	Add any other items			
1				
2				
3				
4				
5				
6				
	TOTAL COST LOCAL CONT	ENT	XXXXX	
	PERCENTAGE OF CONTRAC	CT PRICE		

2. FORM EOU: EOUIPMENT

The Tenderer shall provide adequate information to demonstrate clearly that it has the capability to meet the requirements for the key equipment listed in Section III, Evaluation and Qualification Criteria. A separate Form shall be prepared for each item of equipment listed, or for alternative equipment proposed by the Tenderer.

Item of equipme	ent			
Equipment information	Name of manufacturer	Model and power rating		
	Capacity	Year of manufacture		
Current status	Current location			
	Details of current commitments			
Source	e Indicate source of the equipment ☐ Owned ☐ Rented ☐ Leased ☐ Specially manufactured			
Omit the following	ng information for equipment owned by the Te	enderer.		
Owner	Name of owner			
	Address of owner			
	Telephone	Contact name and title		
Fax Telex				
Agreements	Details of rental / lease / manufacture agreements specific to the project			
	l			

3. **FORM PER -1**

Contractor's Representative and Key Personnel Schedule

Tenderers should provide the names and details of the suitably qualified Contractor's Re presentative and Key Personnel to perform the Contract. The data on their experience should be supplied using the Form PER-2 below for each candidate.

Contractor' Representative and Key Personnel

1.	Title of position: Contractor's Representative					
	Name of candidate:					
	Duration of	[insert the whole period (start and end dates) for which this position will be				
	appointment:	engaged]				
	Time commitment: for	[insert the number of days/week/months/ that has been scheduled for this				
	this position:	[position]				
	Expected time schedule	[insert the expected time schedule for this position (e.g. attach high level				
	for this position:	Gantt chart]				
2.	Title of position: /					
	Name of candidate:					
	Duration of	[insert the whole period (start and end dates) for which this position will be				
	appointment:	engaged]				
	Time commitment: for	[insert the number of days/week/months/ that has been scheduled for this				
	this position:	[position]				
	Expected time schedule	[insert the expected time schedule for this position (e.g. attach high level				
	for this position:	Gantt chart]				
3.	Title of position: []				
	Name of candidate:					
	Duration of	[insert the whole period (start and end dates) for which this position will be				
appointment: Time commitment: for		engaged]				
		[insert the number of days/week/months/ that has been scheduled for this				
	this position:	position]				
	Expected time schedule	[insert the expected time schedule for this position (e.g. attach high level				
	for this position:	Gantt chart]				
4. Title of position: [] Name of candidate:]				
	Duration of	[insert the whole period (start and end dates) for which this position will be				
	appointment:	engaged]				
	Time commitment: for	[insert the number of days/week/months/ that has been scheduled for this				
	this position:	position]				
	Expected time schedule	[insert the expected time schedule for this position (e.g. attach high level				
	for this position:	[Gantt chart]				
5.	Title of position: [insert title] Name of candidate	le]				
Duration of [insert a		[insert the whole period (start and end dates) for which this position will be				
	appointment:	engaged]				
	Time commitment: for	[insert the number of days/week/months/ that has been scheduled for this				
	this position:	position]				
	Expected time schedule	[insert the expected time schedule for this position (e.g. attach high level				
	for this position:	Gantt chart]				

4. **FORM PER - 2:**

Resume and Declaration - Contractor's Representative and Key Personnel.

Name of Tend	erer				
Position [#1]:	[title of position from Form PER-1]				
Personnel information					
	Address:	E-mail:			
	Professional qualifications:				
	Academic qualifications:				
	Language proficiency: [language and leve	els of speaking, reading and writing skills]			
Details					
	Address of Procuring Entity:				
	Telephone:	Contact (manager / personnel officer):			
	Fax:				
	Job title:	Years with present Procuring Entity:			

Summarize professional experience in reverse chronological order. Indicate particular technical and managerial experience relevant to the project.

Project	Role	Duration of involvement	Relevant experience
[main project details]	[role and responsibilities on the project]	[time in role]	[describe the experience relevant to this position]

Declaration

I, the undersigned [insert either "Contractor's Representative" or "Key Personnel" as applicable], certify that to the best of my knowledge and belief, the information contained in this Form PER-2 correctly describes myself, my qualifications and my experience.

I confirm that I am available as certified in the following table and throughout the expected time schedule for this position as provided in the Tender:

Commitment	Details	
Commitment to duration of contract:	[insert period (start and end dates) for which this	
	Contractor's Representative or Key Personnel is available	
	to work on this contract]	
Time commitment:	[insert period (start and end dates) for which this	
	Contractor's Representative or Key Personnel is available	
	to work on this contract]	

I understand that any misrepresentation or omission in this Form may:

- (a) be taken into consideration during Tender evaluation;
- (b) result in my disqualification from participating in the Tender;
- (c) result in my dismissal from the contract.

Name of Contractor's Representative or Key Personnel: [insert name]
Signature:
Date: (day month year):
Countersignature of authorized representative of the Tenderer:
Signature:
Date: (day month year):

5. TENDERERS QUALIFICATION WITHOUT PREQUALIFICATION

To establish its qualifications to perform the contract in accordance with Section III, Evaluation and Qualification Criteria the Tenderer shall provide the information requested in the corresponding Information Sheets included hereunder.

51 FORM ELI -1.1

Tenderer Information
Form
Date:
ITT No. and title:
Tenderer's name
In case of Joint Venture (JV), name of each member:
Tenderer's actual or intended country of registration:
[indicate country of Constitution]
Tenderer's actual or intended year of incorporation:
Tenderer's legal address [in country of registration]:
Tenderer's authorized representative information
Name:
Address:
Telephone/Fax numbers:
E-mail address:
1. Attached are copies of original documents of
Articles of Incorporation (or equivalent documents of constitution or association), and/or
documents of registration of the legal entity named above, in accordance with ITT 3.6
In case of JV, letter of intent to form JV or JV agreement, in accordance with ITT 3.5
□ In case of state-owned enterprise or institution, in accordance with ITT 3.8, documents establishing:
• Legal and financial autonomy
Operation under commercial law
1. Establishing that the Tenderer is not under the supervision of the Procuring Entity
2. Included are the organizational chart and a list of Board of Directors

52 FORM ELI -1.2

Tenderer's JV Information Form (to be completed for each member of Tenderer's JV) ITT No. and title:_____ Tenderer's JV name: JV member's name: JV member's country of registration: JV member's year of constitution: JV member's legal address in country of constitution: JV member's authorized representative information Name: Address: Telephone/Fax numbers: E-mail address: 1. Attached are copies of original documents of ☐ Articles of Incorporation (or equivalent documents of constitution or association), and/or registration documents of the legal entity named above, in accordance with ITT 3.6. ☐ In case of a state-owned enterprise or institution, documents establishing legal and financial autonomy, operation in accordance with commercial law, and that they are not under the supervision of the Procuring Entity, in accordance with ITT 3.5.

2. Included are the organizational chart and a list of Board of Directors.

53 FORM CON -2

2.4. □

indicated below.

Historical Contract Non-Performance, Pending Litigation and Litigation History

				, - ·	
Tenderer's					
Date:					
ITT No. ar	nd title: _				
Non-Perfo	rmed Co	ntracts in	accordance wi	th Section III, Evaluation and Qualification C	riteria
				occur since 1 st January [insert year] specified in	
Oualificat				secui since 1 January [mseri year] specified i	ii Section III, Evaluation and
Quantition	1011 0111	114, 545 -	uctor 2.1.		
□ C	ontract(s)	not perfo	rmed since 1st	January [insert year] specified in Section III,	Evaluation and Qualification
Criteria, re		_		· · ·	-
_					
			n since 1st Jan	uary [insert year] specified in Section III, Eva	duation and Qualification
Criteria, re			T-:		· .
Year			Contract Ide	entification	Total Contract Amount
	portion				(current value, currency,
	contrac	et			exchange rate and Kenya
r·	Circums on	4	Contract Idea	CC - C Fig. 1: Into a contract name of	Shilling equivalent)
[insert	[insert a			- •	[insert amount]
year]	ana perc	centage]		any other identification] curing Entity: [insert full name]	
				cocuring Entity: [insert juit name] cocuring Entity: [insert street/city/country]	
				nonperformance: [indicate main reason(s)]	
Pending Li	itigation.	in accorda		on III, Evaluation and Qualification Criteria	
				e with Section III, Evaluation and Qualification	on Criteria. Sub-Factor 2.3.
				h Section III, Evaluation and Qualification Cri	
indicated l	_	8			
Year of	_		in dispute	Contract Identification	Total Contract Amount
dispute		(currenc	y)		(currency), Kenya
					Shilling Equivalent
				Contract Identification:	(exchange rate)
				Name of Procuring Entity:	
				Address of Procuring Entity:	-
				Matter in dispute:	-
				Party who initiated the dispute:	
				Status of dispute:	
				Contract Identification:	
				Name of Procuring Entity:	
				Address of Procuring Entity:	
				Matter in dispute:	
				Party who initiated the dispute:	
				Status of dispute:	
Litigation	on Histor	y in accor	dance with So	ection III, Evaluation and Qualification Crite	eria

No Litigation History in accordance with Section III, Evaluation and Qualification Criteria, Sub-Factor

Litigation History in accordance with Section III, Evaluation and Qualification Criteria, Sub-Factor 2.4 as

Year of dispute	Amount in dispute (currency)	Contract Identification	Total Contract Amount (currency), Kenya Shilling Equivalent (exchange rate)
[insert [insert year]		Contract Identification: [indicate complete contract name, number, and any other identification] Name of Procuring Entity: [insert full name] Address of Procuring Entity: [insert street/city/country] Matter in dispute: [indicate main issues in dispute] Party who initiated the dispute: [indicate "Procuring Entity" or "Contractor"] Reason(s) for Litigation and award decision [indicate main reason(s)]	[insert amount]

Include details relating to potential bid-rigging practices such as previous occasions where tenders were withdrawn, joint bids with competitors, subcontracting work to unsuccessful tenderers, etc.

54 **FORM FIN – 3.1:**

Financial Situation and Performance

Tenderer's Name:					
Date:					
JV Member's Name					
ITT No. and title:					
5.4.1. Financial Data					
Type of Financial information in	Historic in	nformation fo	r previous	years,	,
(currency)	(amount i	n currency, cu	ırrency, exch	ange rate*, U	SD equivalent)
	Year 1	Year 2	Year 3	Year 4	Year 5
Statement of Financial Position (Info	ormation from	m Balance She	eet)		
Total Assets (TA)					
Total Liabilities (TL)					
Total Equity/Net Worth (NW)					
Current Assets (CA)					
Current Liabilities (CL)					
Working Capital (WC)					
Information from Income Statement	-				
Total Revenue (TR)					
Profits Before Taxes (PBT)					
Cash Flow Information					
Cash Flow from Operating Activitie	es				

^{*}Refer to ITT 15 for the exchange rate

5.4.2 Sources of Finance

Specify sources of finance to meet the cash flow requirements on works currently in progress and for future contract commitments.

No.	Source of finance	Amount (Kenya Shilling equivalent)
1		
2		
3		

5.4.3 Financial documents

The Tenderer and its parties shall provide copies of financial statements for	years pursuant Section III, Evaluation
and Qualifications Criteria, Sub-factor 3.1. The financial statements shall:	

- (a) reflect the financial situation of the Tenderer or in case of JV member, and not an affiliated entity (such as parent company or group member).
- (b) be independently audited or certified in accordance with local legislation.
- (c) be complete, including all notes to the financial statements.
- (d) correspond to accounting periods already completed and audited.

¹ If the most recent set of financial statements is for a period earlier than 12 months from the date of Tender, the reason for this should be justified.

55 **FORM FIN – 3.2:**

Average Annual Construction Turnover Tenderer's Name:

Date: ______

JV Member's Name_____

ITT No. and title: _____

Annual turnover data (construction only)					
Year	Amount	Exchange rate	Kenya Shilling equivalent		
	Currency				
[indicate year]	[insert amount and indicate currency]				
Average Annual					
Construction Turnover *					

^{*} See Section III, Evaluation and Qualification Criteria, Sub-Factor 3.2.

5.6 **FORM FIN – 3.3:**

Financial Resources

Specify proposed sources of financing, such as liquid assets, unencumbered real assets, lines of credit, and other financial means, net of current commitments, available to meet the total construction cash flow demands of the subject contract or contracts as specified in Section III, Evaluation and Qualification Criteria

Fina	Financial Resources			
No.	Source of financing	Amount (Kenya Shilling equivalent)		
1				
2				
3				

5.7 **FORM FIN – 3.4:**

Current Contract Commitments / Works in Progress

Tenderers and each member to a JV should provide information on their current commitments on all contracts that have been awarded, or for which a letter of intent or acceptance has been received, or for contracts approaching completion, but for which an unqualified, full completion certificate has yet to be issued.

Current C	Current Contract Commitments				
No.	Name of Contract	Procuring Entity's Contact Address, Tel,	Value of Outstanding Work [Current Kenya Shilling/month Equivalent]	Estimated Completion Date	Average Monthly Invoicing Over Last Six Months [Kenya Shilling /month)]
1					
2					
3					
4					
5					

FORM EXP - 4.1

General Construction Experience

Tenderer's N Date: JV Member' ITT No. and	's Name_			
Page		_of		_pages
Starting	Ending	Contr	act Identi	fication

Starting	Ending	Contract Identification	Role of
	Year		Tenderer
Year			
		Contract name:	
		Brief Description of the Works performed by the	
		Tenderer:	
		Amount of contract:	
		Name of Procuring Entity:	
		Address:	
		Contract name:	
		Brief Description of the Works performed by the	
		Tenderer:	
		Amount of contract:	
		Name of Procuring Entity:	
		Address:	
		Contract name:	
		Brief Description of the Works performed by the	
		Tenderer:	
		Amount of contract:	
		Name of Procuring Entity:	
		Address:	

FORM EXP - 4.2(a)

Specific Construction and Contract Management Experience

Tenderer's Name:				
Date:				
JV Member's Name				
ITT No. and title:				
Similar Contract No.	Information			
Contract Identification				
Award date				
Completion date				
Role in Contract	Prime Contractor □	Member in JV □	Management Contractor □	Sub- contractor □
Total Contract Amount		II.	Kenya Shilling	
If member in a JV or sub-contractor, specify participation in total Contract amount			, 3	
Procuring Entity's Name:				
Address: Telephone/fax number E-mail:				
Tenderer's Name:				
Date:				
JV Member's Name				
ITT No. and title:				
Similar Contract No.	Information			
Contract Identification				
Award date				
Completion date				
Role in Contract	Prime Contractor □	Member in JV □	Management Contractor □	Sub- contractor
Total Contract Amount		·	Kenya Shilling	ı
If member in a JV or sub-contractor, specify participation in total Contract amount				
Procuring Entity's Name:		1		
Address:				
Telephone/fax number E-mail:				

5.9 **FORM EXP - 4.2 (a) (cont.)**

Specific Construction and Contract Management Experience (cont.)

Similar	Contract No.	Information
	otion of the similarity in accordance ab-Factor 4.2(a) of Section III:	
1.	Amount	
2. items	Physical size of required works	
3.	Complexity	
4.	Methods/Technology	
5.	Construction rate for key activities	
6.	Other Characteristics	

5.10 **FORM EXP - 4.2(b)**

Construction Experience in Key Activities

ITT 34)	:			
		rmation in	n this form as p	per ITT 34 and
Informatio	n			
Prime Contractor	Mem JV □	nber in	Management Contractor □	Sub-contractor □
			Kenya Shillin	g
Total quantite the contract				Actual Quantity Performed (i) x (ii)
	Information Prime Contractor Total quanting the contract	Information Prime Men Contractor JV Total quantity in rithe contract	Information Prime Member in Contractor JV Total quantity in Percentage participation	Information Prime Contractor U Kenya Shilling Total quantity in Past complete the information in this form as probability and the contract Representation Management Contractor Kenya Shilling Percentage participation

² If applicable 44

	Information
Description of the key activities in accordance with Sub-Factor 4.2(b) of Section III:	

2. Activity No. Two 3.

OTHER FORMS

6. FORM OF TENDER

(Amended and issued pursuant to PPRA CIRCULAR No. 02/2022)

INSTRUCTIONS TO TENDERERS

- a) All italicized text is to help the Tenderer in preparing this form.
- ii) The Tenderer must prepare this Form of Tender on stationery with its letterhead clearly showing the Tenderer's complete name and business address. Tenderers are reminded that this is a mandatory requirement.
- iii) Tenderer must complete and sign CERTIFICATE OF INDEPENDENT TENDER DETERMINATION and the SELF DECLARATION FORMS OF THE TENDERER as listed under (xxii) below.

Date	e of this Tender submission:[insert date (as day, month and year) of Tender submission] Tender				
Nam	ne and Identification:[insert identification] Alternativ				
No.:.	[insert identification No if this is a Tender for an alternative]				
То	[Insert complete name of Procuring Entity]				
for [ins	te of this Tender submission: [insert date (as day, month and year) of Tender submission] Request Tender No.: [insert identification] Name and description of Tender [Insert as per ITT) Alternative No.: sert identification No if this is a Tender for an alternative] [insert complete name of Procuring Entity]				
Dea	ar Sirs,				
1.	In accordance with the Conditions of Contract, Specifications, Drawings and Bills of Quantities for the execution of the above named Works, we, the undersigned offer to construct and complete the Works and remedy any defects therein for the sum ³ of Kenya Shillings [[Amount in figures] Kenya Shillings [[amount in words] Kenya Shillings				
	The above amount includes foreign currency ⁴ amount (s) of [state figure or a percentage and currency] [figures][words]				
2.	We undertake, if our tender is accepted, to commence the Works as soon as is reasonably possible after the receipt of the Architect notice to commence, and to complete the whole of the Works comprised in the Contract within the time stated in the Special Conditions of Contract.				
3.	We agree to adhere by this tender until[Insert date], and it shall remain binding upon us and may be accepted at any time before that date.				
4.	We understand that you are not bound to accept the lowest or any tender you may receive.				
5.	We, the under signed, further declare that:				
	i) No reservations: We have examined and have no reservations to the tender document, including Addenda issued in accordance with ITT 28;				
	ii) Eligibility: We meet the eligibility requirements and have no conflict of interest in accordance with ITT 3				

³ This sum should be carried forward from the Summary of the Bills of Quantities.

⁴ The percentage quoted above should not include provisional sums, and not more than two foreign currencies are allowed.

- iii) <u>Tender Securing Declaration</u>: We have not been suspended nor declared ineligible by the Procuring Entity based on execution of a Tender-Securing or Proposal-Securing Declaration in the Procuring Entity's Country in accordance with ITT 19.8;
- *iv)* Conformity: We offer to execute in conformity with the tendering documents and in accordance with the implementation and completion specified in the construction schedule, the following Works: [insert a brief description of the Works];
- v) <u>Tender Price:</u> The total price of our Tender, excluding any discounts offered in item 1 above is: [Insert one of the options below as appropriate]
- vi Option 1, in case of one lot: Total price is: [insert the total price of the Tender in words and figures, indicating the various amounts and the respective currencies]; or

Option2, in case of multiple lots:

- (a) <u>Total price of each lot</u> [insert the total price of each lot in words and figures, indicating the various amounts and the respective currencies]; and
- (b) <u>Total price of all lots</u> (sum of all lots) [insert the total price of all lots in words and figures, indicating the various amounts and the respective currencies];
- vii) <u>Discounts:</u> The discounts offered and the methodology for their application are:
- viii) The discounts offered are: [Specify in detail each discount offered.]
- ix) The exact method of calculations to determine the net price after application of discounts is shown below: [Specify in detail the method that shall be used to apply the discounts];
- x) <u>Tender Validity Period</u>: Our Tender shall be valid for the period specified in TDS 18.1 (as amended, if applicable) from the date fixed for the Tender submission deadline specified in TDS 22.1 (as amended, if applicable), and it shall remain binding upon us and may be accepted at any time before the expiration of that period;
- xi) <u>Performance Security:</u> If our Tender is accepted, we commit to obtain Performance Security in accordance with the Tendering document;
- xii) One Tender Per Tender: We are not submitting any other Tender(s) as an individual Tender, and we are not participating in any other Tender(s) as a Joint Venture member or as a sub-contractor, and meet the requirements of ITT 3.4, other than alternative Tenders submitted in accordance with ITT 13.3;
- xiii) <u>Suspension and Debarment</u>: We, along with any of our subcontractors, suppliers, Engineer, manufacturers, or service providers for any part of the contract, are not subject to, and not controlled by any entity or individual that is subject to, a temporary suspension or a debarment imposed by the Public Procurement Regulatory Authority or any other entity of the Government of Kenya, or any international organization.
- xiv) <u>State-owned enterprise or institution:</u> [select the appropriate option and delete the other] [We are not a state-owned enterprise or institution]/ [We are a state-owned enterprise or institution but meet the requirements of ITT3.8];
- xv) Commissions, gratuities, fees: We have paid, or will pay the following commissions, gratuities, or fees with respect to the tender process or execution of the Contract: [insert complete name of each Recipient, its full address, the reason for which each commission or gratuity was paid and the amount and currency of each such commission or gratuity].

Name of Recipient	Address	Reason	Amount

- xvi) <u>Binding Contract:</u> We understand that this Tender, together with your written acceptance there of included in your Letter of Acceptance, shall constitute a binding contract between us, until a formal contract is prepared and executed;
- xvii) Not Bound to Accept: We understand that you are not bound to accept the lowest evaluated cost Tender, the Most Advantageous Tender or any other Tender that you may receive;
- xviii) <u>Fraud and Corruption:</u> We here by certify that we have taken steps to ensure that no person acting for us or on our behalf engages in any type of Fraud and Corruption; and
- xix) <u>Collusive practices:</u> We hereby certify and confirm that the tender is genuine, non-collusive and made with the intention of accepting the contract if awarded. To this effect we have signed the "Certificate of Independent Tender Determination" attached below.
- we undertake to adhere by the Code of Ethics for Persons Participating in Public Procurement and Asset Disposal, copy available from _______(specify website) during the procurement process and the execution of any resulting contract.
- xxi) **Beneficial Ownership Information:** We commit to provide to the procuring entity the Beneficial Ownership Information in conformity with the Beneficial Ownership Disclosure Form upon receipt of notification of intention to enter into a contract in the event we are the successful tenderer in this subject procurement proceeding.
- xxii) We, the Tenderer, have duly completed, signed and stamped the following Forms as part of our Tender:
 - a) Tenderer's Eligibility; Confidential Business Questionnaire to establish we are not in any conflict to interest.
 - (b) Certificate of Independent Tender Determination to declare that we completed the tender without colluding with other tenderers.
 - (a) Self-Declaration of the Tenderer to declare that we will, if awarded a contract, not engage in any form of fraud and corruption.
 - (d) Declaration and commitment to the Code of Ethics for Persons Participating in Public Procurement and Asset Disposal.

Further, we confirm that we have read and understood the full content and scope of fraud and corruption as informed in "Appendix 1 - Fraud and Corruption" attached to the Form of Tender.

Name of the Tenderer: *[insert complete name of person signing the Tender]

Name of the person duly authorized to sign the Tender on behalf of the Tenderer: **[insert complete name of person duly authorized to sign the Tender]

Title of the person signing the Tender: [insert complete title of the person signing the Tender]

Signature of the person named above: [insert signature of person whose name and capacity are shown above]

Date signed [insert date of signing] day of [insert month], [insert year]				
Date signed	day of	,		

Notes

^{*} In the case of the Tender submitted by joint venture specify the name of the Joint Venture as Tenderer.

**Person signing the Tender shall have the power of attorney given by the Tenderer to be attached with the Tender.

(a) TENDERER'S ELIGIBILITY-CONFIDENTIAL BUSINESS QUESTIONNAIRE

Instruction to Tenderer

Tender is in structured to complete the particulars required in this Form, *one form for each entity if Tender is a JV*. Tenderer is further reminded that it is an offence to give false information on this Form.

(a) Tenderer's details

	ITEM	DESCRIPTION
1	Name of the Procuring Entity	
2	Reference Number of the Tender	
3	Date and Time of Tender Opening	
4	Name of the Tenderer	
5	Full Address and Contact Details of the Tenderer.	 Country City Location Building Floor Postal Address Name and email of contact person.
6	Current Trade License Registration Number and Expiring date	•
7	Name, country and full address (postal and physical addresses, email, and telephone number) of Registering Body/Agency	
8	Description of Nature of Business	
9	Maximum value of business which the Tenderer handles.	
10	State if Tenders Company is listed in stock exchange, give name and full address (postal and physical addresses, email, and telephone number) of state which stock exchange	

General and Specific Details

(b)	Sole Proprietor, provide the following details.

Name in full	Age
Nationality	Country of Origin
Citizenship	• • •

(c) **Partnership,** provide the following details.

	Names of Partners	Nationality	Citizenship	% Shares owned
1				
2				
3				

(d)	Registered	Company	provide	the	follo	owing	details
(u)	Megister eu	Company.	DIOVIGE	uic	IOII	JWIII	uctans.

I)	Private or public	c Compan	V

	ii) State the nominal and issued capital of the Company					
	Name and Marcon Chillians (Familian)					
	Nominal Kenya Shillings (Equivalent)					
	Issued Kenya Shillings (Equivalent)					
	iii) Give details of Directors as fo	ollows.				
	Names of Director Nat	ionality	Citizenship	,	% Shares owned	
1	Trustes of Birector		Civizensinp		, o shares owned	
2						
3						
(e)	DISCLOSURE OF INTEREST - I	nterest of the Fi	rm in the Pro	ocuring l	Entity.	
	i) Are there any person/persons i	n	(Name o	of Procur	ring Entity) who has/have an	
	interest or relationship in this f					
	If yes, provide details as follow	vs.				
	Names of Person	Designation i	n the	Interes	t or Relationship with	
		Procuring Er		Tender	-	
1						
2						
3						
		-				
/***						
(iii)	Conflict of interest disclosure	1				
	Type of Conflict	Disclosure VES OR NO	If YES prov	vide detai	ls of the relationship with	
1	Tenderer is directly or indirectly	YES OR NO	Tenderer			
1	controls, is controlled by or is under					
	common control with another					
	tenderer.					
2	Tenderer receives or has received					
2	any direct or indirect subsidy from					
	another tenderer.					
3	Tenderer has the same legal					
5	representative as another tenderer					
4	Tender has a relationship with					
•	another tenderer, directly or through					
	common third parties, that puts it in a					
	position to influence the tender of					
	another tenderer, or influence the					
	decisions of the Procuring Entity					
	regarding this tendering process.					
5	Any of the Tenderer's affiliates					
	participated as a consultant in the					
	preparation of the design or technical					
	specifications of the works that are					
	the subject of the tender.					
6	Tenderer would be providing goods,					
	works, non-consulting services or					
	consulting services during					
	implementation of the contract					
	specified in this Tender Document.					
7	Tenderer has a close business or					
	family relationship with a					
	professional staff of the Procuring					
	Entity who are directly or indirectly					
	involved in the preparation of the					

	Type of Conflict	Disclosure	If YES provide details of the relationship with
		YES OR NO	Tenderer
	Tender document or specifications		
	of the Contract, and/or the Tender		
	evaluation process of such contract.		
8	Tenderer has a close business or		
	family relationship with a		
	professional staff of the Procuring		
	Entity who would be involved in		
	the implementation or supervision		
	of the such Contract.		
9	Has the conflict stemming from		
	such relationship stated in item 7		
	and 8 above been resolved in a		
	manner acceptable to the Procuring		
	Entity throughout the tendering		
	process and execution of the		
	Contract.		

Certification	
---------------	--

On behalf of the Tenderer, I certify that the information given above submission.	re is complete, current and accurate as at the date of
Full Name	
Titleor Designation	
(Signature)	(Date)

b) <u>CERTIFICATE OF INDEPENDENT TENDER DETERMINATION</u>

I, tl	ne ur	ndersigned, in submitting the accompanying Letter of Tender to the	[Name of Procuring Entity] for:			
			[Name and number of tender] in			
res	pons ke th	se to the request for tenders made by:	[Name of Tenderer] do hereby respect:			
Ice	rtify	, on behalf of	_[NameofTenderer]that:			
1.	I ha	ave read and I understand the contents of this Certificate;				
2.		inderstand that the Tender will be disqualified if this Certificate is foun spect;	nd not to be true and complete in every			
3.		on the authorized representative of the Tenderer with authority to sign tender on behalf of the Tenderer;	this Certificate, and to submit the			
4.		or the purposes of this Certificate and the Tender, I understand that the dividual or organization, other than the Tenderer, whether or not affiliate				
	a) b)	Has been requested to submit a Tender in response to this request for could potentially submit a tender in response to this request for tend abilities or experience;				
5.	Th	neTenderer discloses that [check one of the following, as applicable]:				
	a)	a) The Tenderer has arrived at the Tender independently from, and without consultation, communication, agreement or arrangement with, any competitor;				
	b)	theTenderer has entered into consultations, communications, agreed competitors regarding this request for tenders, and the Tenderer complete details thereof, including the names of the competitors a consultations, communications, agreements or arrangements;	discloses, in the attached document(s)			
6.		particular, without limiting the generality of paragraphs (5)(a) or(5)(b) mmunication, agreement or arrangement with any competitor regarding				
	a)b)c)d)	prices; methods, factors or formulas used to calculate prices; the intentiono r decision to submit, or not to submit, a tender; or the submission of a tender which does not meet the specifications of specifically disclosed pursuan tto paragraph (5)(b) above;	f the request for Tenders; except as			
7.	In addition, there has been no consultation, communication, agreement or arrangement with any competitor regarding the quality, quantity, specifications or delivery particulars of the works or services to which this request for tenders relates, except as specifically authorized by the procuring authority or as specifically disclosed pursuant toparagraph(5)(b) above;					
8.	The terms of the Tender have not been, and will not be, knowingly disclosed by the Tenderer, directly or indirectly to any competitor, prior to the date and time of the official tender opening, or of the awarding of the Contract whichever comes first, unless otherwise required by aw or as specifically disclosed pursuant to paragraph (5)(babove.					
Na	me					
Tit	le					

[Name, title and signature of authorized agent of Tenderer and Date]

(c) <u>SELF- DECLARATION FORMS</u>

FORM SD1

SELF DECLARATION THAT THE PERSON/TENDERER IS NOT DEBARRED IN THE MATTER OF THE PUBLIC PROCUREMENT AND ASSET DISPOSAL ACT 2015.

of	in the Republic of
1.	THAT I am the Company Secretary/ Chief Executive/Managing Director/Principal Officer/Direct or of
2.	THAT the aforesaid Bidder, its Directors and subcontractors have not been debarred from participating in procurement proceeding under Part IV of the Act.
3.	THAT what is deponed to here in above is true to the best of my knowledge, information and belief.
	(Title) (Signature) (Date)
	Bidder Official Stamp

FORM SD2

SELF DECLARATION THAT THE PERSON/TENDERER WILL NOT ENGAGE IN ANY CORRUPT OR FRAUDULENT PRACTICE.

1.	THAT I am the Chief Executive/Managing Director/Principal Officer/Director of
2.	THAT theafore said Bidder, its servants and/oragents/subcontractorswillnotengageinanycorruptorfraudulent practice and has not been requested to pay any inducement to any member of the Board, Management, Staff and/or employees and/or agents of (insert name of the Procuring entity) which is the procuring entity.
3.	THAT the aforesaid Bidder, its servants and/or agents /subcontractors have not offered any inducement to any member of the Board, Management, Staff and/or employees and/or agents of(name of the procuring entity).
4.	THAT the aforesaid Bidder will not engage /has not engaged in any corrosive practice with other bidders participating in the subject tender
5.	THAT what is deponed to here in above is true to the best of my knowledge information and belief.
	(Title) (Signature) (Date)
	Bidder's Official Stamp

DECLARATION AND COMMITMENT TO THE CODE OF ETHICS

I (person) on behalf of (Name of the Business/ Company/Firm)
declare that I have read and fully understood the contents of the
Public Procurement & Asset Disposal Act, 2015, Regulations and the Code of Ethics for persons participating in Public Procurement and Asset Disposal and my responsibilities under the Code.
I do here by commit to abide by the provisions of the Code of Ethics for persons participating in Public Procuremen and Asset Disposal.
Name of Authorized signatory
Sign
Position
Office address
E-mail
Name of the Firm/Company
Date
(Company Seal/ Rubber Stamp where applicable)
Witness
Name
Sign.
Date

(d) APPENDIX 1 - FRAUD AND CORRUPTION

(Appendix 1 shall not be modified)

1. Purpose

1.1 The Government of Kenya's Anti-Corruption and Economic Crime laws and their sanction's policies and procedures, Public Procurement and Asset Disposal Act (no. 33 of 2015) and its Regulation, and any other Kenya's Acts or Regulations related to Fraud and Corruption, and similar offences, shall apply with respect to Public Procurement Processes and Contracts that are governed by the laws of Kenya.

2. Requirements

- 21 The Government of Kenya requires that all parties including Procuring Entities, Tenderers, (applicants/proposers), Consultants, Contractors and Suppliers; any Sub-contractors, Sub-consultants, Service providers or Suppliers; any Agents (whether declared or not); and any of their Personnel, involved and engaged in procurement under Kenya's Laws and Regulation, observe the highest standard of ethics during the procurement process, selection and contract execution of all contracts, and refrain from Fraud and Corruption and fully comply with Kenya's laws and Regulations as per paragraphs 1.1 above.
- Kenya's public procurement and asset disposal act (no. 33 of 2015) under Section 66 describes rules to be followed and actions to be taken in dealing with Corrupt, Coercive, Obstructive, Collusive or Fraudulent practices, and Conflicts of Interest in procurement including consequences for offences committed. A few of the provisions noted below highlight Kenya's policy of no tolerance for such practices and behavior:
 - 1) A person to whom this Act applies shall not be involved in any corrupt, coercive, obstructive, collusive or fraudulent practice; or conflicts of interest in any procurement or as set disposal proceeding;
 - 2) A person referred to under subsection (1) who contravenes the provisions of that sub-section commits an offence;
 - 3) Without limiting the generality of the subsection (1) and (2), the person shall be:
 - a) disqualified from entering into a contract for a procurement or asset disposal proceeding; or
 - b) if a contract has already been entered into with the person, the contract shall be voidable;
 - 4) The voiding of a contract by the procuring entity under subsection (7) does not limit any legal remedy the procuring entity may have;
 - 5) An employee or agent of the procuring entity or a member of the Board or committee of the procuring entity whohas a conflict of interest with respect to a procurement:
 - a) Shall not take part in the procurement proceedings;
 - b) shall not, after a procurement contract has been entered in to, take part in any decision relating to the procurement or contract; and
 - c) shall not be a subcontract or for the tender to whom was awarded contract, or a member of the group of tenderers to whom the contract was awarded, but the subcontractor appointed shall meet all the requirements of this Act.
 - 6) An employee, agent or member described in subsection (1) who refrains from doing anything prohibited under that subsection, but for that subsection, would have been within his or her duties shall disclose the conflictofinteresttotheprocuringentity;
 - 7) If a person contravenes subsection (1) with respect to a conflict of interest described in subsection (5)(a) and the contract is awarded to the person or his relative or to another person in whom one of them had a direct or indirect pecuniary interest, the contract shall be terminated and all costs incurred by the public entity shall be made good by the awarding officer. Etc.
- 3. In compliance with Kenya's laws, regulations and policies mentioned above, the Procuring Entity:

- a) Defines broadly, for the purposes of the above provisions, the terms setf orth below as follows:
 - i) "corrupt practice" is the offering, giving, receiving, or soliciting, directly or indirectly, of anything of value to influence improperly the actions of another party;
 - ii) "fraudulent practice" is any act or omission, including is representation, that knowingly or recklessly misleads, or attempts to mislead, a party to obtain financial or other benefit or to avoid an obligation;
 - iii) "collusive practice" is an arrangement between two or more parties designed to achieve an improper purpose, including to influence improperly the actions of another party; "coercive practice" is impairing or harming, or threatening to impair or harm, directly or indirectly, any party or the property of the party to influence improperly the actions of a party;
 - iv) "obstructive practice" is:
 - Deliberately destroying, falsifying, altering, or concealing of evidence material to the
 investigation or making false statements to investigators in order to materially impede
 investigation by Public Procurement Regulatory Authority (PPRA) or any other appropriate
 authority appointed by Government of Kenya into allegations of a corrupt, fraudulent, coercive,
 or collusive practice; and/or threatening, harassing, or intimidating any party to prevent it from
 disclosing its knowledge of matters relevant to the investigation or from pursuing the
 investigation; or
 - acts intended to materially impede the exercise of the PPRA's or the appointed authority's inspection and audit rights provided for under paragraph 2.3 e. below.
- b) Defines more specifically, in accordance with the above procurement Act provisions set forth for fraudulent and collusive practices as follows:
 - "fraudulent practice" includes a misrepresentation of fact in order to influence a procurement or disposal processorthe exercise of a contract to the detriment of the procuring entity or the tenderer or the contractor, and includes collusive practices amongst tenderers prior to or after tender submission designed to establish tender prices at artificial non-competitive levels and to deprive the procuring entity of the benefits of free and open competition.
- c) Rejects a proposal for award of a contract if PPRA determines that the firm or individual recommended for award, any of its personnel, or its agents, or its sub-consultants, sub-contractors, service providers, suppliers and/ or their employees, has, directly or indirectly, engaged in corrupt, fraudulent, collusive, coercive, or obstructive practices in competing for the contract in question;
- d) Pursuant to the Kenya's above stated Acts and Regulations, may recommend to appropriate authority(ies) for sanctioning and debarment of a firm or individual, as applicable under the Acts and Regulations;
- e) Requires that a clause be included in Tender documents and Request for Proposal documents requiring(i) Tenderers (applicants/proposers), Consultants, Contractors, and Suppliers, and their Sub-contractors, Sub-consultants, Service providers, Suppliers, Agents personnel, permit the PPRA or any other appropriate authority appointed by Government of Kenya to inspect² all accounts, records and other documents relating to the procurement process, selection and/or contract execution, and to have them audited by auditors appointed by the PPRA or any other appropriate authority appointed by Government of Kenya; and
- f) Pursuant to Section 62 of the above Act, requires Applicants/Tenderers to submit along with their Applications/Tenders/Proposals a "Self-Declaration Form" as included in the procurement document declaring that they and all parties involved in the procurement process and contract execution have not engaged/will not engage in any corrupt or fraudulent practices.

For the avoidance of doubt, a party's in eligibility to be awarded a contract shall includee, without limitation, (i) applying for pre-qualification, expressing interest in a consultancy, and tendering, either directly or as a nominated sub-contractor, nominated consultant, nominated manufacturer or supplier, or nominated service provider, in respect of such contract, and (ii) entering into an addendum or amendment introducing a material modification to any existing contract.

² Inspections in this context usually are investigative (i.e., forensic) in nature. They involve fact-finding activities undertaken by the Investigating Authority or persons appointed by the Procuring Entity to address specific matters related to investigations/audits, suc has evaluating the veracity of an allegation of possible Fraud and Corruption, through the appropriate mechanisms. Such activity includes but is not limited to: accessing and examining a firm's or individual's financial records and information, and making copies thereof as relevant; accessing and examining any other documents, data and information (whether in hard copyor electronic format) deemed relevant for th einvestigation/audit, and making copies there of as relevant; interviewing staff and other relevant individuals; performing physical inspections and site visits; and obtaining third party verification of information.

FORM OF TENDER SECURITY-[Option 1-Demand Bank Guarantee]

Be	neficiary:
	quest for Tenders No:
	te:
	ENDER GUARANTEE No.:
	parantor:
1.	We have been informed that(here inafter called "the Applicant") has submitted or will submit to the Beneficiary its Tender (here inafter called "the Tender") for the execution of("the ITT").
2.	Furthermore, we understand that, according to the Beneficiary's conditions, Tenders must be supported by a Tender guarantee.
3.	At the request of the Applicant, we, as Guarantor, hereby irrevocably undertake to pay the Beneficiary any sum or sums not exceeding in total an amount of() upon receipt by us of the Beneficiary's complying demand, supported by the Beneficiary's statement, whether in the demand itself or a separate signed document accompanying or identifying the demand, stating that either the Applicant:
(a)	has withdrawn its Tender during the period of Tender validity set forth in the Applicant's Letter of Tender ("the Tender Validity Period"), or any extension thereto provided by the Applicant; or
b)	having been notified of the acceptance of its Tender by the Beneficiary during the Tender Validity Period or any extension there to provided by the Applicant, (i) has failed to execute the contract agreement, or (ii) has failed to furnish the Performance.
4.	This guarantee will expire: (a) if the Applicant is the successful Tenderer, upon our receipt of copies of the contract agreement signed by the Applicant and the Performance Security and, or (b) if the Applicant is not the successful Tenderer, upon the earlier of (i) our receipt of a copy of the Beneficiary's notification to the Applicant of the results of the Tendering process; or (ii) thirty days after the end of the Tender Validity Period.
5.	Consequently, any demand for payment under this guarantee must be received by us at the office indicated above onor before that date.
	$\overline{[signature(s)]}$

Note: All italicized text is for use in preparing this form and shall be deleted from the final product.

FORMAT OF TENDER SECURITY [Option 2–Insurance Guarantee]

TEN.	DER GUARANTEE No.:
1.	Whereas [Name of the tenderer] (hereinafter called "the tenderer") has submitted its tender dated [Date of submission of tender] for the
2.	KNOW ALL PEOPLE by these presents that WE
	Sealed with the Common Seal of the said Guarantor thisday of20
3.	NOW, THEREFORE, THE CONDITION OF THIS OBLIGATION is such that if the Applicant:
	a) has withdrawn its Tender during the period of Tender validity set forth in the Principal's Letter of Tender ("the Tender Validity Period"), or any extension thereto provided by the Principal; or
	b) having been notified of the acceptance of its Tender by the Procuring Entity during the Tender Validity Period or any extension thereto provided by the Principal; (i) failed to execute the Contrac agreement; or (ii) has failed to furnish the Performance Security, in accordance with the Instructions to tenderers ("ITT") of the Procuring Entity's Tendering document.
	then the guarantee undertakes to immediately pay to the Procuring Entity up to the above amount upon receipt of the Procuring Entity's first written demand, without the Procuring Entity having to substantiate its demand, provided that in its demand the Procuring Entity shall state that the demand arises from the occurrence of any of the above events, specifying which event(s) has occurred.
4.	This guarantee will expire: (a) if the Applicant is the successful Tenderer, upon our receipt of copies of the contract agreement signed by the Applicant and the Performance Security and, or (b) if the Applicant is not the successful Tenderer, upon the earlier of (i) our receipt of a copy of the Beneficiary's notification to the Applicant of the results of the Tendering process; or (ii)twenty-eight days after the end of the Tender Validity Period.
5.	Consequently, any demand for payment under this guarantee must be received by us at the office indicated above on or before that date.
	[Date] [Signature of the Guarantor]
	[Witness] [Seal]

Note: All italicized text is for use in preparing this form and shall be deleted from the final product.

FORM OF TENDER - SECURING DECLARATION

[T	[The Bidder shall complete this Form in accordance	with the instructions indicated]
Da	Date: [insert date (as day, month and year) of Tender Submission]
Te	Tender No[insert	number of tendering process]
То	To:[insert complet	e name of Purchaser] I/We, the undersigned, declare that:
1.	I/We understand that, according to your condition	ons, bids must be supported by a Tender-Securing Declaration.
2.	Purchaser for the period of time of [insert number of our obligation(s) under the bid conditions, be tender validity specified by us in the Tendering Bid by the Purchaser during the period of bid value.	bended from being eligible for tendering in any contract with the er of months or years] starting on [insert date], if we are in breach ecause we—(a) have withdrawn our tender during the period of Data Sheet; or (b) having been notified of the acceptance of our alidity, (i) fail or refuse to execute the Contract, if required, or urity, in accordance with the instructions to tenders.
3.	3. I/We understand that this Tender Securing Declathe earlier of:a) Our receipt of a copy of your notification of thirty days after the expiration of our Tender	
4.	the Joint Venture that submits the bid, and the Joi	Tenture, the Tender Securing Declaration must be in the name of nt Venture has not been legally constituted at the time of bidding, names of all future partners as named in the letter of intent.
Sig	Signed:	Capacity/title (director or partner or
sol	sole proprietor, etc.)	
Na	Name:	
bid	bid for and on behalf of: [insert complete name of Te	nderer]
Da	Dated on day of,	[Insert date of signing] Seal orstamp

Appendix to Tender

Schedule of Currency requirements

Summary of currencies of the Tender for	[insert name of Sectio	n of the Works]
Name of currency	Amounts payable	
Local currency:		
Foreign currency #1:		
Foreign currency #2:		
Foreign currency #3:		
Provisional sums expressed in local currency	[To be entered by the Procuring Entity]	



SECTION V - BILLS OF QUANTITIES

A. Notes and Sample Items for Preparing a Bill of Quantities

- 1. These Notes for Preparing a Bill of Quantities are intended only as information for the Procuring Entity or the person drafting the Tender Documents. Priced Bills of Quantities shall be part and parcel of the Contract Documents.
- 2 The objectives and purpose of the Bills of Quantities are to provide sufficient information on the specifications, descriptions and quantities of Works to be performed to enable tenders to be prepared efficiently and accurately and when a contract has been entered into, to provide a priced Bill of Quantities for use in the periodic valuation of Works executed. Inorder to attain these objectives, Works should be itemized in the Bill of Quantities insufficient detail to distinguish between the different classes of Works, or between Works of the same nature carried outin different locations or in other circumstances which may give rise to different considerations of cost. Consistent with these requirements, the layout and content of the Bill of Quantities should be as simple and clear as possible.
- 3. The Bills of Quantities should be divided generally into the following sections:
 - a) Preambles
 - b) Preliminary items
 - c) Work Items
 - c) Daywork Schedule: and
 - d) Provisionalitems
 - e) Summary.

4. NOTES TO PREPARING PREAMBLES

- 4.1 The Preambles should include only those items that constitute the cost of the works but would not be priced separately as they are expected to be included in the unit prices. Care should be taken to ensure that these items are not are petition of the conditions of contract. The Preambles should indicate the inclusiveness of the unit prices and should state the methods of measurement that have been adopted in the preparation of the Bill of Quantities, that are to be used for the measurement of any part of the Works. The units of measurement and abbreviations should be defined and any mandatory national units defined and described. The methods of and procedure for re- measurement should be described in the Preambles.
- 4.2 Units of Measurement The following units of measurement and abbreviations shall be used, unless other national units are mandatory in Kenya.

Unit	Abbreviation	Unit	Abbreviation
cubic meter	m ³ or cu m	millimetre	mm
hectare	ha	month	mon
hour	h	number	nr
kilogram	kg	square meter	m ² or sq m
lump sum	1s	square millimeter	mm ² or sq mm
meter	m	week	wk
metric ton	t		

- The Bills of Quantities shall be read in conjunction with the Instructions to Tenders, General and Special Conditions of Contract, Technical Specifications, and Drawings.
- 44. The quantities given in the Bills of Quantities are estimated and partly provisional and are given to provide a common basis for tendering. The basis of payment will be the actual quantities of work ordered and carried out, as measured by the Contractor and verified by the Architect and valued at the rates and prices tender in the priced

Bills of Quantities, where applicable, and otherwise at such rates and prices as the Architect may fix within the terms of the Contract.

- 45. The rates and prices tender in the priced Bills of Quantities shall, except in so far as it is otherwise provided under the Contract, include all Constructional Plant, labour, supervision, materials, erection, maintenance, insurance, profit, taxes, and duties, together with all general risks, liabilities, and obligations set out or implied in the Contract.
- 4.6 Arateorprice shall be entered against each item in the priced Bill of Quantities, whether quantities are stated or not. The cost of Items against which the Contractor has failed to enter a rate or price shall be deemed to be covered by other rates and prices entered in the Bill of Quantities.
- 47. The whole cost of complying with the provisions of the Contract shall be included in the Items provided in the priced Bills of Quantities, and where no Items are provided, the cost shall be deemed to be distributed among the rates and prices entered for the related Items of Work.
- 48 General directions and descriptions of work and materials are not necessarily repeated nor summarized in the Bills of Quantities. References to the relevant sections of the Contract documents shall be made before entering prices against each item in the priced Bills of Quantities.
- 49 Provisional Sums and contingency sums included and so designated in the Bills of Quantities shall be expended in whole or in part at the direction and discretion of the Architect in accordance with Sub-Clause 13.5 and Clause 13.6 of the General Conditions of contract.
- 4.10 In preparing the Bills of Quantities, notes should be removed as they are intended to guide the person preparing the Tender Documents. The Contractor must allow in his rates for any costs associated with and complying with the requirements in the Preambles.
- 4.11 Should a tenderer/contractor not price any item in any section of the Bills of Quantities including Preliminary items, it will be assumed that he/she has spread its cost in other areas that he/she will have priced. Therefore, the itemor items will be executed without any additional costs or without being treated like variations.

5. NOTES ON PREPARING BILLS OF QUANTITIES

- 5.1 The <u>Preliminary Items</u> should be limited to tangible items that should be priced by the tenderer, are identifiable and can be priced separately and included in the interim valuations precisely. Such items may include such items as site office, notice boards, and other temporary works, otherwise items such as security for the Works which are primarily part of the Contractor's obligations should be included in the Contractor's rates.
- The work items in the Bills of Quantities should be grouped into sections to distinguish between those parts of the Works which by nature, location, access, timing, or any other special characteristics may give rise to different methods of construction, or phasing of the Works, or considerations of cost. Such groups could be ground excavations, structures, external works, services, etc. General items common to all parts of the Works may be grouped as a separate section in the Bill of Quantities.
- Quantities should be computed net from the Drawings, unless directed otherwise in the Contract, and no allowance should be made for bulking, shrinkage or waste. Quantities should be rounded upwhere appropriate.
- Where the measured items a redeemed not to be exact because of the likelihood that the scope can change during the execution of the works, such items could be subject to re-measurement, the word "provisional" should be used to identify such cases. Where whole sections of the work items fall in this class, for example foundations, they should be labelled "Provisional Quantities" or "Provisional Items" so that the Tenderer/Contractor is advised up front that such items are subject to re-measurement to done before such work is cover-up.
- All items that have not been measured and therefore not subject tot enders pricing should be listed in the Bills of Quantities as **Provisional Sums** for particular item or class of Work, which may be subject to a nominated subcontract or separate measurements at a later date during the execution of the works. For example, if it is deemed not possible to measure electrical works before going to tender because detail designs are not ready, a provisional sum can be allowed in the Bills of Quantities for "Installation of Electrical Works" to be executed later when actual design details are completed. To the extent not covered above, there should be in the Bills of Quantities a general provision for physical and financial contingencies made as a "Provisional Sum for

- Contingencies" and "Provisional Sum for Fluctuations". The inclusion of such provisional sums often facilitates budgetary approval by avoiding the need to request periodic supplementary approvals as the future need arises.
- Provisional sums to cover specialized works normally carried out by Nominated Sub Contractors should be avoided and instead Bills of Quantities of the specialized Works should be included as a section of the main Bills of Quantities to be priced by the Main Contractor. The Main Contractor should be required to indicate the name(s) of the specialized firms he proposes to engage to carry out the specialized Works as his approved domestic sub-contractors. Only provisional sums to cover specialized Works by statutory authorities should be included in the Bills of Quantities.
- 5.7 A Daywork Schedule should be included if the probability of unforeseen work, outside the items included in the Bill of Quantities, is relatively high. To facilitate checking by the Procuring Entity of the realism of rates quoted by the tenderers, the Daywork Schedule should normally comprise:
 - i) A list of the various classes of labor, and materials for which basic.
 - ii) Daywork rates and prices for various categories of labor are to be inserted by the tenderer, together with a statement of the conditions under which the Contractor will be paid for Work executed on a Daywork basis.
 - iii) A percent a get o be entered by the tenderer agains teach basic Day work item.
 - iv) Subtotal amount for labor, materials and plant representing the Contractor's profit, overheads, supervision and other charges.
- The Summary should contain a tabulation of the separate parts of the Bills of Quantities carried forward, with provisional sums for Daywork, Provisional sums and Contingencies, and provision for Total Costing. The last line should allow for tenderer to indicate any discounts before arriving at a total cost carried forward to the Form of Tender.

BILLS OF QUANTITIES

(a) Preambles

- 1. The method of measurement of completed work for payment shall be in accordance with [insert the name of a standard reference guide, or full details of the methods to be used].
- 2. The Site is situated in (provide full description where the site is situated, coordinates from the nearest known landmark like a town and its size) ______ It is approximately _____ Kilometers from Nairobi. Access to the site shall be through ______,

Which is an existing public road. Any damage caused to the surfaces of this road shall be made good at the Contractor's expense. The Contractor shall visit the site and acquaint itself with its nature and position, the nature of the ground, substrata and other local conditions, positions of existing power, water and other services, access roads or any other limitations that might affect his cost or progress. No claim for extras shall be considered on account of lack of knowledge in this respect.

- 3. The Contractor shall obtain the Architect's approval on the siting of all temporary buildings, spoil heaps, temporary access path, and storage of materials. The Contractor shall also obtain the Architect approval and direction regarding the use of any materials found on the Site.
- 4. The drawings used in the preparation of these Bills of Quantities can be inspected at the offices of the Procuring Entityor Procuring Entity's Representative during normal working hours. Two sets of the Working Drawings shall be provided to the contractor but additional copies shall be provided at a cost to be determined by the Engineer.
- 5. The Contractor shall allow for the payment of all bank charges in connection with the procurement of Bank Guarantees and stamp charges in connection with this contract Agreement.
- 6. The Contractor shall carry out the various sections of the Works in such an order as the Architect May direct. The Procuring Entity reserves the right to occupy the Works by sections on completion provided that such occupation is considered to be both practical and reasonable and will not interfere with the Works. The Contractor shall allow any costs associated with such occupation.
- 7. The main Contractor will be fully responsible for paying his Sub-Contractor but the Procuring Entity reserves the right in very exceptional circumstances to make such payments direct in the interests of the project where the completion thereof might be jeopardized by any dispute or vicariousness between the Contractor and the Sub-Contractor involve.
- 8. The Contractor shall complete and deliver the Works in the period inserted in the Form of Tender as his time for completion of the Works from the date for Possession, to be agreed with the Engineer. The Contract Period is presumed to have been calculated making due allowance for seasonal inclement weather conditions. Noclaimfor extension of time due to the normal in clement weather for this area shall be entertained.
- 9. The Contractor shall, upon receiving instructions to proceed with the Works, draw up a Programme and Progress Chart setting out the order in which the Works are to be carried out, with the appropriate dates there of. This Chart shall be agreed with the Architect and no deviation from the order set out in it will be permitted without the written consent of the Engineer. The Contractor will be responsible for arranging the above programme with all his sub-Contractors and Specialties. The Contractor shall allow in his rates for carrying out this exercise, and for updating it as required.
- 10. The Contractor shall submit to the Architect on the first day of each week or such longer period as the Architect from time to time direct, a Progress Report and any information for the proceeding period, showing the progress during the period and the up-to-date cumulative progresson all important items of each section or portion of the Works.
- 11. The Contractor shall arrange for photographs of the Site to be taken by a professional photographer approved by the Engineer. The Photographs shall provide a record of the Site and adjacent are as prior to the commencement of the Works and shall cover such portion of the works in progress and completion as the Architect shall direct. All prints shall be full plate size, unmounted, and marked on the reverse side with the date of exposure, identification reference and brief description. The copyright of all photographs shall be vested in the Procuring Entity. The negatives and four prints from each negative shall be delivered to the Architect within two weeks of exposure.

- 12. Figured dimensions are to be followed in preference to dimensions scaled from the Drawings, but whenever possible dimensions are to be taken on the Site or from the buildings. Before any work is commenced by Sub-Contractors or Specialist Firms, dimensions must be checked on the site comparable dimensions shown on the drawings. The Contractor shall be responsible for the accuracy of such dimensions.
- 13. Prior to commencement of any work the Contractor is to ascertain from the relevant Authorities the exact position, depth and level of all existing electric cables, waterpipes or other services in the are and he shall make whatever provisions may be required by the Authorities concerned for the support and protection of such services. Any damage or disturbance caused to any services shall be reported immediately to the Architect and the relevant Authority and shall be made good to their satisfaction at the Contractor's expense. Where appropriate the Contractor shall open up the ground in advance of the main work by hand digging if necessary, to locate precisely the position and details of the services which are likely to affect his operations.
- 14. The Contractor shall include in his prices for the transport of materials, workmen, etc./, to and from the site of the proposed works, at such hours and by such route as are permitted by the Authorities.
- 15. The Contractor will be required to make good, at his own expense and damage he may cause to the present road surface and pavements within or beyond the boundary of the Site, during the period of the works. All existing paths, storm water channels, etc., that may be destroyed or damaged during the progress of the Works shall be reinstated by the Contractor to the satisfaction of the Engineer.
- 16. The Contractor is to allow for complying with all instructions and regulations of the Police Authorities.
- 17. All water shall be fresh, clean and pure, free from earthly, vegetable or organic matter, acid or alkaline substance in solution. The Contractor shall provide at his own risk and cost all water for use in connection with the Works, (including works of sub—contractors). If need be, he shall make arrangements with the Local Water Authority for the installation of a separate meter for all water used by him throughout the Contract and pay all cost and fees in connection therewith. He shall also provide temporary storage tanks and tubing, etc., as may be necessary, and clear away at completion.
- 18. The Contractor shall provide all artificial lighting and power for his own use on the Works, (including Sub Contractor's) including all temporary connections, wiring, fittings, etc., and clearing away on completion. The Contractor shall pay all fees and obtain all permits in connection there with.
- 19. The Contractor shall constantly keep on the Works a Literate English-speaking Agent or Representative, competent and experienced in the kind of work involved, who shall given is whole time to the superintendence of the works. (Including works of sub contractors). Such Agent or Representative shall receive on behalf of the Contractordirections and instruction from the Engineer, and such directions and instructions shall be deemed to be given to the contractor in accordance with the Conditions of Contract. The Agent shall not be replaced without the specific approval of the Engineer.
- 20. The Contractor shall ensure that the safety of his work people and all authorized visitors to the site are protected at all times. In particular, there shall be the proper provision of guard—rails to scaffolding, protection against falling materials, tools on site, dust, nail and other sharp objects. The site shall be kept tidy and clear of dangerous rubbish. The Architect shall be empowered to suspend work on site should it be considered this condition is not being observed and no claim arising from such suspension will be allowed.
- 21. The are as available to the Contractor for workyards, offices and other facilities shall be directed by the Architect and any existing features to remain shall be protected from damage throughout the Contract Period and handed back in good condition when they are vacated at the end of the Contract. If additional areas are required, the contractorshallsourcethenatowncost.
- 22. The Contractor shall give the Architect reasonable notice of the intention to set out or take levels for any part of the Works so that arrangements may be made for checking the work. The accuracy of setting out and leveling shall be within the tolerances specified in the Specifications or on the Drawings. The checking of setting out or leveling by the Architect shall not relieve the Contractor of his duties or responsibilities under the Contract.
- 23. The Contractor must take steps necessary to safe guard and shall beheld fully responsible for any damage caused to existingand adjacent property, including buildings that are not a subject of demolition. He shall make good at his own cost damage to persons and property caused there on, and he shall indemnify the Procuring Entity against any loss or claim that may arise.

- 24. The Contractor shall take such steps and exercise such care and diligence as to minimize nuisance arising from dust, noise or any other cause to the occupiers of the existing and adjacent property. He must provide such temporary and special screens and tarpaulins or gummy bags, hoarding, barriers, warning signs etc. as he considers necessary and sufficient for the protection of the existing and adjacent property and or prevention of nuisance etc. as directed by Engineer.
- 25. The Contractors attention is drawn to the standards levy order which was amended on 15thOctober 1998.Legal notice No.154 of 1998. The Contractor is required to pay a monthly level of 0.2% of his factory price of construction works with effect from January 1999. Tenderer shall allow for this in the build-upo f his rates.
- 26. The Contractor shall provide temporary sheds, offices meshrooms, sanitary, accommodation and other temporary buildings for the use of the contractor and sub-contractors, including lighting furniture equipment and attendance.
- 27. Contractor shall provide/build labor camp sat areas to be agreed with the Engineer. Labor camps shall be complete with sanitary accommodation and fencing gates.
- 28. The Contractor must provide the necessary toilet facilities to the requirement and satisfaction of the Health Authorities and maintain the same in a thoroughly clean and sanitary condition and pay all conservancy fees during the period of the Works and remove when no longer required.
- 29. The Contractor shall provide at his own risk and cost all watching and lighting as necessary to safeguard the Works, Plant and materials against damage and theft.
- 30. The Contractor shall provide all necessary hoists, tackle, plant, equipment, vehicles, tools and appliances of every description for the due and satisfactory completion of the Works and shall remove the same on completion. All such plant, tools and equipment shall comply with all regulations in force throughout the period of the Contract and shall be altered or adopted during the Contract period as may be necessary to comply with any amendments in or additions to such regulations.
- 31. Provide, erect and maintain all necessary scaffolding, sufficiently strong and efficient for the due performance of the works, including Sub-Contract Works, provide special scaffolding as required by Sub-Contractors, alter and adopt all scaffolding as and when required during the Works, and remove on completion. No scaffolding is measured here in after and the Contractor must allow in his rates for this.
- 32. The Contractor shall take all necessary precautions such as temporaryf encing, hoarding fans, planked footways, guard–rails gantries screen, etc., for the safe custody of the Works, materials and public protection and adjacent properties.
- 33. Cover up all and protect from damage, including damage from in clement weather, all finished work and unfixed materials, including that of Sub-Contractors, etc., to the satisfaction of the Architect until the completion of the Contract.
- 34. The Contractor shall, after completion of the works, at his own expense, remove and clear away all surplus excavated demolition materials, plant, rubbish and unused materials and shall leave the whole of the Site and Works in a clean and tidy state to the satisfaction of the Engineer, sheds, camps, etc. Particular care shall be taken toleavecleanallfloors and windows and tore move all paint and cement all rubbis hand dirt as it accumulates. The Contractor is to find his own dump and shall pay all charges in connection there with.
- 35. Concrete test cubes shall be prepared in a set of three, as described including testing fees, labor and materials, making molds, transport, handling, etc. Allow in your rates for making at least four cubes on each occasion, from different batches; the concrete being taken from the point of deposit.
- 36. The Contractors hall furnish at the earliest possible opportunity before work commences, and at his own cost, any samples of materials and workmanship that may be called for by the Architect for the approval or rejection, and any further samples in the case of rejection, until such samples are approved by the Engineer. Such samples, when approved, shall be the minimum standard for the work to which they apply. The proceduref or submitting samples of materials for testing or approval and the method of marking for identification shall be as laid down by the Engineer. The Contractor shall allow in his Tender for such samples and tests, including those in connection with his Sub-Contractors work.
- 37. The Contractors attention is drawn to the Finance Bill of the year 2000/2001 on withholding tax on contractual payment section 35(7)(i)(ii) which became effective on 1st July 2000. A 3% withholding tax will be applicable

- to all in terim payments exceeding Kshsfor work done in respect of building or civil works. The contractor shall allow for any costs arising resulting there from in the build-up of rates.
- 38. Blasting will only be allowed with the express permission of the Architect in writing. All blasting operations shall be carried out at the Contractor's sole risk and cost, in accordance with any Government regulations in force for the time being, and any special regulations laid down by the Architect governing the use and storage of explosives.
- 39. The National Construction Authority is a state corporation established under the national construction authority Act No.14 of 2011. The broad Mandate of the Authority is to over see the construction industry and coordinate its development. The National Construction Authority Regulations 2014 with an effective date of 6th June 2014, regulation 25, Allow 0.5% of the tender sum/contract sum for construction levy.
- 40. The Contractor attention is drawn to Finance Bill of 1993 where VAT was introduced in all contracts for construction services. The tenderer is also drawn to VATAct Cap 476 clause 19(9). The tenderer must allow for VAT1.19 as instructed else where.
- 41. The contractor shall allow and pay for all insurance to cover risks and indemnities required Items 17 and 18 of the Conditions of contract and also specified in the Special Conditions of Contract.

BILL NO. 1 - PRELIMINARY ITEMS

	DESCRIPTION	AMOUNT
ITEM		
No.		
1.	The Contractor shall provide, or erect and maintain an approved lock-up	
	office for the sole use of the Architect and his own site staff. The office,	
	which will have a total floor area of not less thansquare	
	metres, will be divided into two separate interconnected offices. Services	
	to be provided shall include a telephone, water sanitary and electrical	
	supply and drainage. The offices shall be supplied with furniture and	
	equipment that shall include:	
	4 No. desks with chairs; 1 No. large table with sufficient number of	
	chairs; drawing table along the full length of one side with plan drawers and drawing stools: 4 No. waste paper baskets: sufficient number of pin	
	boards: and any additional furniture and fittings as may reasonably be	
	required during the Contract period. The Contractor shall provide the	
	Architect and site staff with computer sets or laptops, printers and	
	telephones all that are necessary for project use.	
	The office furniture and equipment shall all be to the approval of the	
	Engineer. The Contractor shall also provide all labor, equipment and	
	consumable stores equipment throughout the currency of the contract.	
2	[OPTIONAL] Contractor shall provide a house for Engineers site agent,	
	which shall be one bedroomed temporary house with a sitting room, toilet,	
	bathroom and a kitchen complete with electrical and sanitary installations	
	and provide maintenance and paying of bills of water and electricity up to	
	and including end of the contract period.	
3	Provide a signboard not less thansquare meters in size	
	of a design type, and with lettering and coloring and in a position	
	approved by the Engineer. The signboard shall be for the display of the	
	Main Contractor's name and the names of all his Sub-Contractors, with	
	the Procuring Entity's name painted thereon. All Consultants names be	
	printed in letters not exceeding 50 mm high. No other signboard or advertising shall be allowed. The signboard shall be fully maintained	
	during the Contract Period and shall be pulled down and removed at the	
	end of the contract.	
4	Add others (if any)	
5	rida omoro (ir any)	
6		
9	TOTAL CARRIED TO GRAND SUMMARY	

BILL NO. 2: WORK ITEMS

(organized appropriately into work sections, such as foundations, walls/structure, finishes, doors and windows, mechanical installations. etc.

Bill No 2 - (Name of Section E.g. Foundations).

Item no.	Description	Unit	Quantity	Rate	Amount
Total for	Bill No. 2 (carried forward to Su	ımmary, p)			

Bill No. 3: Schedule of Daywork Rates - Labor

Item no.	Description	Unit	Nominal quantity	Rate	Amount
	Subtotal				
	Allowpercent ^a of Subtotal for Contractor profit, etc., in accordance with paragraph 3 (head,		
	Total for Daywork (carried forward to Dayw	vork Sumr	mary, p)		

a. To be entered by the Tenderer.

Bill No. 4: Schedule of Daywork Rates - Materials

Item no.	Description	Unit	Nominal quantity	Rate	Extended amount
	Subtotal				
		cent a. of Subtotal for Contractor's overhead, coordance with paragraph 4 (b) above.			
	Total for Daywork: Materials (carried forward to Daywork Summary, p			ary, p.	

a. To be entered by the Tenderer.

Bill No. 5: Schedule of Daywork Rates - Contractor's Equipment

Item no.	Description	Nominal quantity (hours)	Basic hourly rental rate	Extended amount	
	Allow _ percent a of Subtotal for				
	Contractor's overhead, profit, etc., in				
	accordance with paragraph 5 above.				
Total for l	Total for Daywork: Contractor's Equipment (carried forward to Daywork Summary, p)				

a. To be entered by the Tenderer.

Bill No. 6: Daywork Summary

	Amount ^a	% Foreign	Currency
1. Total for Daywork: Labor			
2. Total for Daywork: Materials			
3. Total for Daywork: Contractor's Equipment			
Total for Daywork (Provisional Sum) (carried forward to Summary of Bills of Quantities, p)			

Bill No. 7: Provisional Sums

Bill no.	Item no.	Description	Amount
1			
2			
3			
4			
etc.			
Total for	Specified Pro	ovisional Sums (carried forward to Grand Summary	

GRAND SUMMARY

SUMMARY ITEMS	Page	Amount
Bill No. 1: Preliminary Items		
Bill No. 2: Work Items		
Bill No 3: Daywork Summary		
Bill No 4: Provisional Sums		
Subtotal of Bills No 1-4		
Allow for any Discounts i		
TOTAL TENDER PRICE Carried forward to Form of Tender		

(i) If a percentage used, it should be indicated on which Bill No. items but on Bill No.4 – Provisional Sums.

SECTION VI - SPECIFICATIONS

Notes for preparing Specifications

- 1. Specifications must be drafted to present a clear and precise statement of the required standards of materials, and workmanshipfor tenderers to respond realistically and competitively to the requirements of the Procuring Entity and ensure responsiveness of tenders. The Specifications should require that all materials, plant, and other supplies to be permanently incorporated in the Works be new, unused, of the most recent or current models, and incorporating all recent improvements in design and materials unless provided otherwise in the Contract. Where the Contractor is responsible for the design of any part of the permanent Works, the extent of his obligations must be stated.
- 2. Specifications from previous similar projects are useful and may not be necessary to re-write specifications for every Works Contract.
- 3. There are considerable advantages in standardizing **General Specifications** for repetitive Works in recognized public sectors, such as high ways, urban housing, irrigation and water supply. The General Specifications should cover all classes of workmanship, materials and equipment commonly involved in constructions, although not necessarily to be used in a particular works contract. Deletions or addenda should then adapt the General Specifications to the particular Works.
- 4. Caremust be taken in drafting Specifications to ensure they are not restrictive. In the Specifications of standards for materials, plant and workmanship, existing Kenya Standards should be used as much as possible, otherwise recognized international standards may also be used.
- 5. The Procuring Entity should decide whether technical solutions to specified parts of the Works are to be permitted. Alternatives are appropriate in cases where obvious (and potentially less costly) alternatives are possible to the technical solutions indicated in tender documents for certain elements of the Works, taking into consideration the comparative specialized advantage of potential tenderers.
- 6. The Procuring Entity should provide a description of the selected parts of the Works with appropriate reference to Drawings, Specifications, Bills of Quantities, and Design or Performance criteria, stating that the alternative solutions shall be at least structurally and functionally equivalent to the basic design parameters and Specifications.
- 7. Such alternative solutions shall be accompanied by all information necessary for a complete evaluation by the Procuring Entity, including drawings, design calculations, technical specifications, breakdown of prices, proposed construction methodology, and other relevant details. Technical alternatives permitted in this manner shall be considered by the Procuring Entity each on its own merits and independently of whether the tenderer has priced the item as described in the Procuring Entity's design included with the tender documents.

SECTION VII - DRAWINGS

<u>Note</u> A list of drawings should be inserted here. The actual drawings including Site plans should be annexed in a separate booklet.



SECTION VIII - GENERAL CONDITIONS OF CONTRACT (GCC)

[Name of Procuring Entity]

[Name of Contract]

[Architect Name and Address]

General Conditions of Contract

1. GENERALPROVISIONS

1.1 Definitions

In this Contract, except where context otherwise requires, the following terms shall be interpreted as indicated below. Words indicating persons or parties include corporations and other legal entities, except where the context requires otherwise.

- "Accepted Contract Amount" means the amount accepted in the Letter of Acceptance for the execution and completion of the Works and the remedying of any defects.
- "Base Date" means a date 30 day prior to the submission of tenders.
- "Bill of Quantities" means the priced and completed Bill of Quantities forming part of the tender.
- "Completion Date" means the date of completion of the Works as certified by the Engineer.
- "Contract Price" means the price defined in the contract and thereafter as adjusted in accordance with the provisions of the Contract.
- "Contract" means the agreement entered into between the Procuring Entity and the Contractor as recorded in the Agreement Form and signed by the parties including all attachments and appendices thereto and all documents incorporated by reference therein to execute, complete, and maintain the Works.
- "Contractor's Documents" means the calculations, computer programs and other software, progress reports, drawings, manuals, models and other documents of a technical nature (if any) supplied by the Contractor under the Contract.
- "Contractor's Equipment" means all apparatus, machinery, vehicles and other things required for the execution and completion of the Works and the remedying of any defects. However, Contractor's Equipment excludes Temporary Works, Procuring Entity's Equipment (if any), Plant, Materials and any other things intended to form or forming part of the Permanent Works.
- "Contractor's Personnel" means the Contractor's Representative and all personnel whom the Contractor utilizes on Site, who may include the staff, labor and other employees of the Contractor and of each Subcontractor; and any other personnel assisting the Contractor in the execution of the Works.
- "Contractor's Representative" means the person named by the Contractor in the Contractor appointed from time to time by the Contractor who acts on behalf of the Contractor.
- "Contractor" means the person(s) named as contractor in the Form of Tender accepted by the Procuring Entity.
- "Cost" means expenditure reasonably incurred (or to be incurred) by the Contractor, whether on or off the Site, including overhead and similar charges, but does not include profit.
- "Day" means a calendar day and "year" means 365 days.
- "Dayworks" means Work inputs subject to payment on a time basis for labor and the associated materials and plant.

- "Defect" means any part of the Works not completed in accordance with the Contract.
- "Defects Liability Certificate" means the certificate issued by Architect upon correction of defects by the Contractor.
- "Defects Liability Period" means the period named in the Special Conditions of Contract and calculated from the Completion Date, within which the contractor is liable for any defects that may develop in the handed over works.
- "Defects Notification Period" means the period for notifying defects in the Works oraSection(asthecasemaybe) under Sub-Clause 11.1 [Completion of Outstanding Work and Remedying Defects], whichextendsoverthedaysstated intheSpecialConditionsofContract.
- "Drawings" means the drawings of the Works, as included in the Contract, and any additional and modified drawings issued by (or on behalf of) the Procuring Entity in accordance with the Contract.
- "Final Payment Certificate" means the payment certificate issued under Sub-Clause 14.13 [Issue of Final Payment Certificate].
- "Final Statement" means the statement defined in Sub-Clause 14.11 [ApplicationforFinalPaymentCertificate].
- "Force Majeure" is defined in Clause19 [Force Majeure].
- "Foreign Currency" means a currency of another country (not Kenya) in which part (or all) of the Contract Price is payable, but not the Local Currency.
- "Goods" means Contractor's Equipment, Materials, Plant and Temporary Works, or any of them as appropriate.
- "Interim Payment Certificate" means a payment certificate issued under Clause 14 [Contract Price and Payment], other than the Final Payment Certificate.
- "Laws" means all national legislation, statutes, ordinances, and regulations and by-laws of any legally constituted public authority.
- "Letter of Acceptance" means the letter of formal acceptance of a tender, signed by Procuring Entity, including any annexed memoranda comprising agreements between and signed by both Parties.
- "Local Currency" means the currency of Kenya.
- "Materials" means things of all kinds (other than Plant) intended to form or forming part of the Permanent Works, including the supply-only materials (if any) to be supplied by the Contractor under the Contract.
- "Notice of Dissatisfaction" means the notice given by either Party to the other under Sub-Clause 20.3 indicating its dissatisfaction and intention to commence arbitration.
- "Special Conditions of Contract" means the pages completed by the Procuring Entity entitled Special Conditions of Contract which constitute Part A of the Special Conditions.
- "Party" means the Procuring Entity or the Contractor, as the context requires.
- "Payment Certificate" means a payment certificate issued under Clause 14 [Contract Price and Payment].
- "Performance Certificate" means the certificate issued under Sub-Clause 11.9 [Performance Certificate].
- "Performance Security" means the security (or securities, if any) under Sub-Clause 4.2 [Performance Security].
- "Permanent Works" means the permanent works to be executed by the Contractor under the Contract.
- "Plant" means the apparatus, machinery and other equipment intended to form or forming part of the Permanent Works, including vehicles purchased for the Procuring Entity and relating to the construction or operation of the Works.
- "Procuring Entity's Equipment" means the apparatus, machinery and vehicles (if any) made available by the

Procuring Entity for the use of the Contract or in the execution of the Works, as stated in the Specification; but does not include Plant which has not been taken over by the Procuring Entity.

- "Procuring Entity's Personnel" means the Engineer, the Engineer, the assistants and all other staff, labor and other employees of the Architect and of the Procuring Entity; and any other personnel notified to the Contractor, by the Procuring Entity or the Engineer, as Procuring Entity's Personnel.
- "Procuring Entity" means the Entity named in the Special Conditions of Contract.
- **"Engineer"** is the person named in the Appendix to Conditions of Contract (or any other competent person appointed by the Procuring Entity and notified to the Contractor, to act in replacement of the Engineer) who is responsible for supervising the execution of the Works and administering the Contract and shall be an "Architect" or a "Quantity Surveyor" registered under the Architects and Quantity Surveyors Act Cap 525 or an "Engineer" registered under Engineers Registration Act Cap 530.
- **"Engineer"** means the person appointed by the Procuring Entity to act as the Architect for the purposes of the Contract and named in the Special Conditions of Contract, or other person appointed from time to time by the Procuring Entity and notified to the Contractor
- "Provisional Sum" means a sum (if any) which is specified in the Contract as a provisional sum, for the execution of any part of the Works or for the supply of Plant, Materials or services under Sub-Clause 13.5 [Provisional Sums].
- "Retention Money" means the accumulated retention moneys which the Procuring Entity retains under Sub-Clause 14.3 [Application for Interim Payment Certificates] and pays under Sub-Clause 14.9 [Payment of Retention Money].
- "Schedules" means the document(s) entitled schedules, completed by the Contractor and submitted with the Form of Tender, as included in the Contract.
- "Section" means a part of the Works specified in the Special Conditions of Contract as a Section (if any)
- "Site Investigation Reports" are those reports that may be included in the tendering documents which a ref actual and interpretative about the surface and sub-surface condition sat the Site.
- "Site" means the places where the Permanent Works are to be executed, including storage and working areas, and to which Plant and Materials are to be delivered, and any other places as may be specified in the Contract as forming part of the Site.
- "Specification" means the document entitled specification, as included in the Contract, and any additions and modifications to the specification in accordance with the Contract. Such document specifies the Works.
- "Start Date" or "Commencement Date" is the latest date when the Contractor shall commence execution of the Works. It does not necessarily coincide with the Site possession date(s).
- "Statement" means a statement submitted by the Contractor as part of an application, under Clause 14 [Contract Price and Payment], for a payment certificate.
- "Subcontractor" means any person named in the Contract as a subcontractor, or any person appointed as a subcontractor, for a part of the Works.
- "Taking-Over Certificate" means a certificate issued under Clause 10 [Procuring Entity's Taking Over].
- "Temporary Works" means all temporary works of every kind (other than Contractor's Equipment) required on Site for the execution and completion of the Permanent Works and the remedying of any defects.
- "Temporary works" means works designed, constructed, installed, and removed by the Contractor which are needed for construction or installation of the Works.
- **"Tender"** means the Form of Tender and all other documents which the Contractor submitted with the Form of Tender, as included in the Contract.
- "Tests after Completion" means the tests (if any) which are specified in the Contract and which are carried out in

accordance with the Specification after the Works or a Section (as the case may be) are taken over by the Procuring Entity.

- "Testson Completion" means the tests which are specified in the Contractor agreed by both Parties or instructed as a Variation, and which are carried out under Clause 9 [Tests on Completion] before the Works or a Section (as the case may be) are taken over by the Procuring Entity.
- "Time for Completion" means the time for completing the Works or a Section (as the case may be) as stated in the Special Conditions of Contract (with any extension calculated from the Commencement Date.
- "Unforeseeable" means not reasonably foreseeable by an experienced contractor by the Base Date.
- "Variation" means any change to the Works, which is instructed or approved as a variation under Clause 13 [Variations and Adjustments].
- "Works" means the items the Procuring Entity requires the Contractor to undertake as defined in the Appendix to Conditions of Contract. "Works" may also mean the Permanent Works and the Temporary Works, or either of them as appropriate.

1.2 Interpretation

In the Contract, except where the context requires otherwise:

- a) Words indicating one gender include all genders;
- b) words indicating the singular also include the plural and words indicating the plural also include the singular;
- c) provisions including the word "agree", "agreed" or "agreement" require the agreement to be recorded in writing;
- d) "written" or "in writing" means hand-written, type-written, printed or electronically made, and resulting in a permanent record; and

The marginal words and other headings shall not be taken into consideration in the interpretation of these Conditions.

1.3 Communications

- 13.1 Wherever these Conditions provide for the giving or issuing of approvals, certificates, consents, determinations, notices, requests and discharges, these communications shall be:
 - a) In writing and delivered by hand (against receipt), sent by mail or courier, or transmitted using any of the agreed systems of electronic transmission as stated in the Special Conditions of Contract; and
 - b) delivered, sent or transmitted to the address for the recipient's communications as stated in the SpecialConditions of Contract. However:
 - i) if the recipient gives notice of another address, communications shall thereafter be delivered accordingly; and
 - ii) if the recipient has not stated otherwise when requesting an approval or consent, it may be sent to the address from which the request was issued.
- 1.3.2 Approvals, certificates, consents and determinations shall not be unreasonably withheld or delayed. When a certificate is issued to a Party, the certifier shall send a copy to the other Party. When a notice is issued to a Party, by the other Party or the Engineer, a copy shall be sent to the Architect or the other Party, as the case may be.

1.4 Law and Language

- **1.4.1** The Contract shall be governed by the laws of **Kenya**.
- 1.4.2 The ruling language of the Contract shall be English.

1.5 Priority of Documents

The documents forming the Contract are to be taken as mutually explanatory of one another. For the purposes of interpretation, the priority of the documents shall be in accordance with the following sequence:

- a) The Contract Agreement,
- b) The Letter of Acceptance,
- c) The Special Conditions Part A,
- d) the Special Conditions Part B
- e) the General Conditions of Contract
- f) the Form of Tender,
- g) the Specifications and Bills of Quantities
- h) the Drawings, and
- i) the Schedules and any other documents forming part of the Contract.

If an ambiguity or discrepancy is found in the documents, the Architect shall issue any necessary clarification or instruction.

1.6 Contract Agreement

The Parties shall enter into a Contract Agreement within 14 days after the Contractor receives the Contract Agreement, unless the Special Conditions establish otherwise. The Contract Agreement shall be based upon the form annexed to the Special Conditions. The costs of stamp duties and similar charges (if any) imposed bylaw in connection with entry into the Contract Agreement shall be borne by the Procuring Entity.

1.7 Assignment

The Contractor shall not assign the whole or any part of the Contract or any benefit or interest in or under the Contract. However, the contractor:

- a) May as sign the whole or any part with the prior consent of the Procuring Entity, and
- b) may, as security in favor of a bank or financial institution, assign its right to moneys due, or to become due, under the Contract.

1.8 Care and Supply of Documents

- 1.8.1 The Specifications and Drawings shall be in the custody and care of the Procuring Entity. Unless otherwise stated in the Contract, two copies of the Contract and of each subsequent Drawings and Bills of Quantities shall be supplied to the Contractor, who may make or request further copies at the cost of the Contractor.
- 1.82 Each of the Contractor's Documents shall be in the custody and care of the Contractor, unless and until taken over by the Procuring Entity. Unless otherwise stated in the Contract, the Contractor shall supply to the Architect two copies of each of the Contractor's Documents.
- 1.83 The Contractor shall keep, on the Site, a copy of the Contract, publications named in the Specification, the Contractor's Documents (if any), the Drawings and Variations and other communications given under the Contract. The Procuring Entity's Personnel shall have the right of access to all these documents at all reasonabletimes.
- 1.84 If a Party becomes aware of an error or defect in a document which was prepared for use in executing the Works, the Party shall promptly give notice to the other Party of such error or defect.

1.9 Timely provision of Drawings or Instructions

- 1.9.1 The Contractor shall give notice to the Architect whenever the Works are likely to be delayed or disrupted if any necessary drawing or instruction is not issued to the Contractor within a particular time, which shall be reasonable. The notice shall include details of the necessary drawing or instruction, details of why and by when it should be issued, and the nature and amount of the delay or disruption likely to be suffered if it is late.
- 1.92 If the Contractor suffers delay and/or incurs Cost as a result of a failure of the Architect to issue the notified drawing or instruction within a time which is reasonable and is specified in the notice with supporting details, the Contractor shall give a further notice to the Architect and shall be entitled subject to Sub-Clause 20.1 [Contractor's Claims] to:
 - a) an extension of time for any such delay, if completion is or will be delayed, under Sub-Clause 8.4 [Extension of Time for Completion], and

- b) payment of any other associated costs accrued, which shall be included in the Contract Price.
- 1.93 After receiving this further notice, the Architect shall proceed in accordance with Sub-Clause 3.5 [Determinations] to agree or determine these matters.
- However, if and to the extent that the Architect failure was caused by any error or delay by the Contractor, including an error in, or delay in the submission of, any of the Contractor's Documents, the Contractor shall not be entitled to such extension of time, or costs accrued.

1.10 Procuring Entity's Use of Contractor's Documents

- 1.10.1 As agreed between the Parties, the Contractor shall retain the copyright and other intellectual property rightsin the Contractor's Documents and other design documents made by (or on behalf of) the Contractor.
- 1.102 The Contractor shall be deemed (by signing the Contract) to give to the Procuring Entity a non-terminable transferable non-exclusive royalty-free license to copy, use and communicate the Contractor's Documents, including making and using modifications of them. This license shall:
 - a) apply throughout the actual or intended working life (whichever is longer) of the relevant parts of the Works.
 - b) entitle any person in proper possession of the relevant part of the Works to copy, use and communicate the Contractor's Documents for the purposes of completing, operating, maintaining, altering, adjusting, repairing and demolishing the Works, and
 - c) in the case of Contractor's Documents which are in the form of computer programs and other software, permit their use on any computer on the Site and other places as envisaged by the Contract, including replacements of any computers supplied by the Contractor.
- 1.103 The Contractor's Documents and other design documents made by (or on behalf of) the Contractor shall not, without the Contractor's consent, be used, copied or communicated to a third party by (or on behalf of) the Procuring Entity for purposes other than those permitted under Sub-Clause 1.10.2.

1.11 Contractor's Use of Procuring Entity's Documents

As agreed between the Parties, the Procuring Entity shall retain the copyright and other intellectual property rights in the Specification, the Drawings and other documents made by (or on behalf of) the Procuring Entity. The Contractor may, at his cost, copy, use, and obtain communication of these documents for the purposes of the Contract. They shall not, without the Procuring Entity's consent, be copied, used or communicated to a third party by the Contractor, except as necessary for the purposes of the Contract.

1.12 Confidential Details

- 1.12.1 The Contractor's and the Procuring Entity's Personnel shall ensure confidentiality at all times. The confidentiality shall survive termination or completion of the contract. They shall disclose all such confidential and other information as may be reasonably required in order to verify compliance with the Contract and allow its proper implementation.
- 1.122 The Contractor's and the Procuring Entity's Personnel shall also treat the details of the Contract as private and confidential, except to the extent necessary to carry out their respective obligations under the Contract or to comply with applicable Laws. Each of them shall not publish or disclose any particulars of the Works prepared by the other Party without the previous agreement of the other Party. However, the Contractor shall be permitted to disclose any publicly available information, or information otherwise required to establish his qualifications to compete for other projects.

1.13 Compliance with Laws

The Contractor shall, in performing the Contract, comply with applicable Laws. Unless otherwise stated in the Special Conditions of Contract:

a) The Procuring Entity shall have obtained (or shall obtain) the planning, zoning, building permitor similar permission for the Permanent Works, and any other permissions described in the Specifications as having been (or to be) obtained by the Procuring Entity; and the Procuring Entity shall indemnify and hold the Contractor harmless against and from the consequences of any failure to do so; and

b) the Contractor shall give all notices, pay all taxes, duties and fees, and obtain all permits, licenses and approvals, as required by the Laws in relation to the execution and completion of the Works and the remedying of any defects; and the Contractor shall indemnify and hold the Procuring Entity harmless against and from the consequences of any failure to do so, unless the Contractor is impeded to accomplish these actions and shows evidence of its diligence.

1.14 Joint and Several Liability

If the Contractor constitutes (under applicable Laws) a joint venture, consortium or other unincorporated grouping of two or more persons:

- a) These persons shall be deemed to be jointly and severally liable to the Procuring Entity for the performance of the Contract;
- b) these persons shall notify the Procuring Entity of their leader who shall have authority to bind the Contractor and each of these persons; and
- c) the Contractor shall not alter its composition or legal status without the prior consent of the Procuring Entity.

1.15 Inspections and Audit by the Procuring Entity

Pursuant to paragraph 2.2(e). of Appendix B to the General Conditions, the Contractor shall permit and shall cause its subcontractors and sub-consultants to permit, the Public Procurement Regulatory Authority, Procuring Entity and/or persons appointed or designated by the Government of Kenya to inspect the Site and/or the accounts and records relating to the procurement process, selection and/or contract execution, and to have such accounts and records audited by auditors appointed by the Procuring Entity if requested by the Procuring Entity. The Contractor's and its Subcontractors' and sub-consultants' attention is drawn to Sub-Clause 15.6 (Fraud and Corruption) which provides, inter alia, that acts intended to materially impede the exercise of the Procuring Entity's inspection and audit rights constitute a prohibited practice subject to contract termination (as well as to a determination of in eligibility pursuant to the Procuring Entity's prevailing sanctions procedures).

2 THE PROCURING ENTITY

2.1 Right of Access to the Site

- 2.1.1 The Procuring Entity shall give the Contractor right of access to, and possession of, all parts of the Site within the time (or times) stated in the **Special Conditions of Contract.** The right and possession may not be exclusive to the Contractor. If, under the Contract, the Procuring Entity is required to give (to the Contractor) possession of any foundation, structure, plant or means of access, the Procuring Entity shall do so in the time and manner stated in the Specification. However, the Procuring Entity may withhold any such right or possession until the Performance Security has been received.
- If no such time is stated in the Special Conditions of Contract, the Procuring Entity shall give the Contractor right of access to, and possession of, the Site within such times as required to enable the Contractor to proceed without disruption in accordance with the programme submitted under Sub-Clause 8.3 [Programme].
- If the Contractor suffers delay and/or incurs Cost as a result of a failure by the Procuring Entity to give any such right or possession within such time, the Contractor shall give notice to the Architect and shall be entitled subject to Sub-Clause 20.1 [Contractor's Claims] to:
 - a) an extension of time for any such delay, if completion is or will be delayed, under Sub-Clause 8.4 [Extension of Time for Completion], and
 - b) payment of any such Cost-plus profit, which shall be included in the Contract Price.
- After receiving this notice, the Architect shall proceed in accordance with Sub-Clause 3.5 [Determinations] to agree or determine these matters.
- However, if and to the extent that the Procuring Entity's failure was caused by any error or delay by the Contractor, including an error in, or delay in the submission of, any of the Contractor's Documents, the Contractor shall not be entitled to such extension of time, Cost or profit.

22 Permits, Licenses or Approvals

- The Procuring Entity shall provide, at the request of the Contractor, such reasonable assistance as to allow the Contractor to obtain properly:
 - a) Copies of the Laws of Kenya which are relevant to the Contract but are not readily available, and
 - b) any permits, licenses or approvals required by the Laws of Kenya:
 - i) which the Contractor is required to obtain under Sub-Clause 1.13 [Compliance with Laws],
 - ii) for the delivery of Goods, including clearance through customs, and
 - iii) for the export of Contractor's Equipment when it is removed from the Site.

23 Procuring Entity's Personnel

The Procuring Entity shall be responsible for ensuring that the Procuring Entity's Personnel and the Procuring Entity's other contractor son the Site:

- a) co-operate with the Contractor's efforts under Sub-Clause 4.6 [Co-operation], and
- b) take actions similar to those which the Contractor is required to take under sub-paragraphs (a), (b) and (c) of Sub-Clause 4.8 [Safety Procedures] and under Sub-Clause 4.18 [Protection of the Environment].

24 Procuring Entity's Financial Arrangements

The Procuring Entity shall make and maintain all necessary financial arrangements which will enable the Procuring Entity to pay the Contract Price punctually (as estimated at that time) in accordance with Clause14 [Contract Price and Payment].

3 THE ENGINEER

3.1 Architect Duties and Authority

- 31.1 The Procuring Entity shall appoint the Architect who shall carry out the duties as signed to him in the Contract.

 The Architect staff shall include suitably qualified Assistants and other professionals who are competent to carry out these duties. The Architect Name and Address shall be provided in the **Special Conditions of Contract.**
- 3.12 The Architect shall have no authority to amend the Contract.
- 3.13 The Architect May exercise the authority attributable to the Architect as specified in or necessarily to be implied from the Contract. If the Architect is required to obtain the approval of the Procuring Entity before exercising a specified authority, the requirements shall be as stated in the Special Conditions of Contract. The Procuring Entity shall promptly inform the Contractor of any change to the authority attributed to the Engineer.
- 3.14 However, whenever the Architect exercises a specified authority for which the Procuring Entity's approval is required, then (for the purposes of the Contract) the contractor shall require the Architect to provide evidence of such approval before complying with the instruction.
- 3.15 Except as otherwise stated in these Conditions:
 - a) Whenever carrying out duties or exercising authority, specified in or implied by the Contract, the Architect shall be deemed to act for the Procuring Entity;
 - b) the Architect has no authority to relieve either Party of any duties, obligations or responsibilities under the Contract;
 - any approval, check, certificate, consent, examination, inspection, instruction, notice, proposal, request, test, or similar act by the Architect (including absence of disapproval) shall not relieve the Contractor from any responsibility he has under the Contract, including responsibility for errors, omissions, discrepancies and non-compliances; and
 - d) any act by the Architect in response to a Contractor's request shall be notified in writing to the Contractor within 14 days of receipt.

3.1.6 The following provisions shall apply:

The Architect shall obtain the specific approval of the Procuring Entity before taking action under thefollowing Sub-Clauses of these Conditions:

- a) Sub-Clause 4.12: agreeing or determining an extension of time and/or additional cost.
- b) Sub-Clause 13.1: instructing a Variation, except;
 - i) In an emergency situation as determined by the Engineer, or
 - **ii**) If such a Variation would increase the Accepted Contract Amount by less than the percentage specified in the **Special Conditions of Contract.**
- c) Sub-Clause 13.3: Approving a proposal for Variation submitted by the Contractor in accordance with Sub Clause 13.1 or 13.2.
- d) Sub-Clause 13.4: Specifying the amount payable in each of the applicable three currencies.
- 3.1.7 Not withstanding the obligation, as set out above, to obtain approval, if, in the opinion of the Engineer, an emergency occurs affecting the safety of life or of the Works or of adjoining property, he may, without relieving the Contractor of any of his duties and responsibility under the Contract, instruct the Contractor to execute all such work or to do all such things as may, in the opinion of the Engineer, be necessary to abate or reduce the risk. The Contractor shall forth with comply, despite the absence of approval of the Procuring Entity, with any such instruction of the Engineer. The Architect shall determine an addition to the Contract Price, in respect of such instruction, in accordance with Clause 13 and shall notify the Contractor accordingly, with a copy to the Procuring Entity.

3.2 Delegation by the Engineer

- The Architect may from time to time assign duties and delegate authority to assistants and may also revoke such assignment or delegation. These assistants may include a resident Engineer, and/or independent inspectors appointed to inspect and/ or test items of Plant and/or Materials. The assignment, delegation or revocation shall be in writing and shall not take effect until copies have been received by both Parties. However, unless otherwise agreed by both Parties, the Architect shall not delegate the authority to determine any matter in accordance with Sub-Clause 3.5 [Determinations].
- Each assistant, to whom duties have been assigned or authority has been delegated, shall only be authorized to issue instructions to the Contractor to the extent defined by the delegation. Any approval, check, certificate, consent, examination, inspection, instruction, notice, proposal, request, test, or similar act by an assistant, in accordance with the delegation, shall have the same effect as though the act had been an act of the Engineer. However:
 - a) Any failure to disapprove any work, Plant or Materials shall not constitute approval, and shall therefore not prejudice the right of the Architect to reject the work, Plant or Materials;
 - b) If the Contractor questions any determination or instruction of an assistant, the Contractor may refer the matter to the Engineer, who shall promptly confirm, reverse or vary the determination or instruction.

33 Instructions of the Engineer

- 33.1 The Architect may issue to the Contractor (at any time) instructions and additional or modified Drawings which may be necessary for the execution of the Works and the remedying of any defects, all in accordance with the Contract. The Contractor shall only take instructions from the Engineer, or from an assistant to whom the appropriate authority has been delegated under Clause 3.2.1.
- The Contractor shall comply with the instructions given by the Architect or delegated assistant, on any matter related to the Contract. Whenever practicable, their instructions shall be given in writing. If the Architect tor a delegated assistant:
 - a) Gives an oral instruction,
 - b) receives a written confirmation of the instruction, from (or on behalf of) the Contractor, within two working days after giving the instruction, and

c) does not reply by issuing a written rejection and/or instruction within two working days after receiving the confirmation.

Then the confirmation shall constitute the written instruction of the Architect or delegated assistant (as the case may be).

3.4 Replacement of the Engineer

If the Procuring Entity intends to replace the Engineer, the Procuring Entity shall, in not less than 21 days before the intended date of replacement, give notice to the Contractor of the name, address and relevant experience of the intended person to replace the Engineer.

35 Determinations

- 35.1 Whenever these Conditions provide that the Architect shall proceed in accordance with this Sub-Clause 3.5 to agree or determine any matter, the Architect shall consult with each Party in an endeavor to reach agreement. If agreement is not achieved, the Architect shall make a fair determination in accordance with the Contract, taking due regard of all relevant circumstances.
- 3.5.1 The Architect shall give notice to both Parties of each agree mentor determination, with supporting particulars, within 30 days from the receipt of the corresponding claim or request except when otherwise specified. Each Party shall give effect to each agreement or determination unless and until revised under Clause 20 [Claims, Disputes and Arbitration].

4 THE CONTRACTOR

4.1 Contractor's General Obligations

- 4.1.1 The Contractor shall design (to the extent specified in the Contract), execute and complete the Works in accordance with the Contract and with the Architect instructions, ands hall remedy any defects in the Works.
- 4.12 The Contractor shall provide the Plant and Contractor's Documents specified in the Contract, and all Contractor's Personnel, Goods, consumables and other things and services, whether of a temporary or permanent nature, required in and for this design, execution, completion and remedying of defects.
- 4.13 All equipment, material, and services to be incorporated in or required for the Works shall have their origin in any eligible source country.
- 4.14 The Contractor shall be responsible for the adequacy, stability and safety of all Site operations and of all methods of construction. Except to the extent specified in the Contract, the Contractor (i) shall be responsible for all Contractor's Documents, Temporary Works, and such design of each item of Plant and Materials as is required for the item to be in accordance with the Contract, and (ii) shall not otherwise be responsible for the design or specification of the Permanent Works.
- 4.15 The Contractor shall, whenever required by the Engineer, submit details of the arrangements and methods which the Contractor proposes to adopt for the execution of the Works. No significant alteration to these arrangements and methods shall be made without this having previously been notified to the Engineer.
- 4.1.6 If the Contract specifies that the Contractor shall design any part of the Permanent Works, then unless otherwise stated in the Special Conditions:
 - a) The Contractor shall submit to the Architect the Contractor's Documents for this part in accordance with the procedures specified in the Contract;
 - b) these Contractor's Documents shall be in accordance with the Specification and Drawings, shall be written in the language for communications defined in Sub-Clause 1.4 [Law and Language], and shall include additional information required by the Architect to add to the Drawings for co-ordination of each Party's designs;
 - c) the Contractor shall be responsible for this part and it shall, when the Works are completed, befit for such purposes for which the part is intended as are specified in the Contract; and
 - d) prior to the commencement of the Tests on Completion, the Contractor shall submit to the Architect the "as-built" documents and, if applicable, operation and maintenance manuals in accordance with the Specification and in sufficient detail for the Procuring Entity to operate, maintain, dismantle, reassemble, adjust and repair this part of the Works. Such part shall not be considered to be completed for the purposes of taking-over under Sub-Clause 10.1 [Taking Over of the Works and Sections] until these documents and manuals have been submitted to the Engineer.

4.2 Performance Security

- The Contractor shall obtain (at his cost) a Performance Security for proper performance, in the amount stated in the **Special Conditions of Contract** and denominated in the currency (ies) of the Contract or in a freely convertible currency acceptable to the Procuring Entity. If an amount is not stated in the Special Conditions of Contract, this Sub-Clause shall not apply.
- The Contractor shall deliver the Performance Security to the Procuring Entity within 30 days after receiving the Notification of Award and shall send a copy to the Engineer. The Performance Security shall be issued by a reputable bank selected by the Contractor and shall be in the form annexed to the Special Conditions, as stipulated by the Procuring Entity in the Special Conditions of Contract, or in another form approved by the Procuring Entity.
- The Contractor shall ensure that the Performance Security is valid and enforceable until the Contractor has executed and completed the Works and remedied any defects. If the terms of the Performance Security specifyits expiry date, and the Contractor has not become entitled to receive the Performance Certificate by the date 30 days prior to the expiry date, the Contractor shall extend the validity of the Performance Security until the Works have been completed and any defects have been remedied.
- The Procuring Entity shall not make a claim under the Performance Security, except for amounts to which the Procuring Entity is entitled under the Contract.
- The Procuring Entity shall indemnify and hold the Contractor harmless against and from all damages, losses and expenses (including legal fees and expenses) resulting from a claim under the Performance Security to the extent to which the Procuring Entity was not entitled to make the claim.
- The Procuring Entity shall return the Performance Security to the Contractor within 14 days after receiving a copy of the Taking-Over Certificate.
- Without limitation to the provisions of the rest of this Sub-Clause, whenever the Architect determines an addition or a reduction to the Contract Price as a result of a change in cost and/ or legislation, or as a result of a Variation, amounting to more than 25 percent of the portion of the Contract Price payable in a specific currency, the Contractor shall at the Architect request promptly increase, or may decrease, as the case may be, the value of the Performance Security in that currency by an equal percentage.

43 Contractor's Representative

- The Contractor shall appoint the Contractor's Representative and shall give him all authority necessary to act on the Contractor's behalf under the Contract. The Contractor's Representative's Name and Address shall be provided in the **Special Conditions of Contract.**
- Unless the Contractor's Representative **is named in the Contract**, the Contractor shall, prior to the Commencement Date, submit to the Architect for consent the name and particulars of the person the Contractor proposes to appoint as Contractor's Representative. If consent is withheld or subsequently revoked in terms of Sub-Clause 6.9 [Contractor's Personnel], or if the appointed person fails to act as Contractor's Representative, the Contractor shall similarly submit the name and particulars of another suitable person for such appointment.
- The Contractor shall not, without the prior consent of the Engineer, revoke the appointment of the Contractor's Representative or appoint are placement.
- The whole time of the Contractor's Representative shall be given to directing the Contractor's performance of the Contract. If the Contractor's Representative is to be temporarily absent from the Site during the execution of the Works, a suitable replacement person shall be appointed, subject to the Architect prior consent, and the Architect shall be notified accordingly.
- The Contractor's Representative shall, on behalf of the Contractor, receive instructions under Sub-Clause 3.3 [Instructions of the Engineer].
- 436 The Contractor's Representative may delegate any powers, functions and authority to any competent person, and may at any time revoke the delegation. Any delegation or revocation shall not take effect until the Architect has received prior notice signed by the Contractor's Representative, naming the person and specifying the powers, functions and authority being delegated or revoked.
- 43.7 The Contractor's Representative shall be fluent in the language for communications defined in Sub-Clause 1.4

[Law and Language]. If the Contractor's Representative's delegates are not fluent in the said language, the Contractor shall make competent interpreters available during all working hours in a number deemed sufficient by the Engineer.

4.4 Sub-contractors

- 4.4.1 The Contractor shall not subcontract the whole of the Works. The contractor may however subcontract the works as provided in Clause 34.2.
- 4.4.2 The Contractor shall be responsible for the acts or defaults of any Subcontractor, his agents or employees, as if they were the acts or defaults of the Contractor. Unless otherwise stated in the Special Conditions:
 - a) The Contractor shall not be required to obtain consent to suppliers solely of Materials, or to a subcontract for which the Subcontractor is named in the Contract;
 - b) The prior consent of the Procuring Entity shall be obtained to other proposed Subcontractors;
 - c) the Contractor shall give the Procuring Entity not less than 14 days' notice of the intended date of the commencement of each Subcontractor's work, and of the commencement of such work on the Site; and
 - d) each subcontract shall include provisions which would entitle the Procuring Entity to require the subcontract to be assigned to the Procuring Entity under Sub-Clause 4.5 [Assignment of Benefit of Subcontract] (if or when applicable) or in the event of termination under Sub-Clause 15.2 [Termination by Procuring Entity].
- The Contractor shall ensure that the requirements imposed on the Contractor by Sub-Clause 1.12 [Confidential Details] apply equally to each Subcontractor.
- Where practicable, the Contractor shall give fair and reasonable opportunity for contractors from Kenya to be appointed as Subcontractors.

45 Assignment of Benefit of Subcontract

If a Subcontractor's obligations extend beyond the expiry date of the relevant Defects Notification Period and the Engineer, prior to this date, instructs the Contractor to assign the benefit of such obligations to the Procuring Entity, then the Contractor shall do so. Unless otherwise stated in the assignment, the Contractor shall have no liability to the Procuring Entity for the work carried out by the Subcontractor after the assignment takes effect.

4.6 Co-operation

- 4.6.1 The Contractor shall, as specified in the Contract or as instructed by the Engineer, allow appropriate opportunities for carrying out work to:
 - a) The Procuring Entity's Personnel,
 - b) Any other contractors employed by the Procuring Entity, and
 - c) The personnel of any legally constituted public authorities, who may be employed in the execution on or near the Site of any work not included in the Contract.
- Any such instruction shall constitute a Variation if and to the extent that it causes the Contractor to suffer delays and/or to incur Unforeseeable Cost. Services for these personnel and other contractors may include theuse of Contractor's Equipment, Temporary Works or access arrangements which are the responsibility of the Contractor.
- 4.63 If, under the Contract, the Procuring Entity is required to give to the Contractor possession of any foundation, structure, plant or means of access in accordance with Contractor's Documents, the Contractor shall submit such documents to the Architect in the time and manner stated in the Specification.

4.7 Setting Out of the Works

- 4.7.1 The Contractor shall set out the Works in relation to original points, lines and levels of reference specified in the Contractor notified by the Engineer. The Contractor shall be responsible for the correct positioning of all parts of the Works, and shall rectify any error in the positions, levels, dimensions or alignment of the Works.
- 4.7.2 The Procuring Entity shall be responsible for any errors in these specified or notified items of reference, but the Contractor shall use reasonable efforts to verify their accuracy before they are used.

- 4.73 If the Contractor suffers delay and/or incurs Cost from executing work which was necessitated by an errorin these items of reference, and an experienced contractor could not reasonably have discovered such error and avoided this delay and/ or Cost, the Contractor shall give notice to the Architect and shall be entitled subject to Sub-Clause 20.1 [Contractor's Claims] to:
 - a) an extension of time for any such delay, if completion is or will be delayed, under Sub-Clause 8.4 [Extension of Time for Completion], and
 - b) payment of any such costs accrued, which shall be included in the Contract Price.
- 4.7.4 After receiving this notice, the Architect shall proceed in accordance with Sub-Clause 3.5 [Determinations] to agree or determine (i) whether and (if so) to what extent the error could not reasonably have been discovered, and (ii) the matters described in sub-paragraphs (a) and (b) above related to this.

48 Safety Procedures

The Contractor shall:

- a) Comply with all applicable safety regulations,
- b) Take care for the safety of all persons entitled to be on the Site,
- Use reasonable efforts to keep the Site and Works clear of unnecessary obstruction so as to avoid danger to these persons,
- d) provide fencing, lighting, guarding and watching of the Works until completion and taking over under Clause 10 [Procuring Entity's Taking Over], and
- e) provide any Temporary Works (including roadways, footways, guards and fences) which may be necessary, because of the execution of the Works, for the use and protection of the public and of owners and occupiers of adjacent land.

49 Quality Assurance

- 49.1 The Contractor shall institute a quality assurance system to demonstrate compliance with the requirements of the Contract. The system shall be in accordance with the details stated in the Contract. The Architect shall be entitled to audit any aspect of the system.
- 4.92 Details of all procedures and compliance documents shall be submitted to the Architect for information before each design and execution stage is commenced. When any document of a technical nature is issued to the Engineer, evidence of the prior approval by the Contractor itself shall be apparent on the document itself.

Compliance with the quality assurance system shall not relieve the Contractor of any of his duties, obligations or responsibilities under the Contract.

4.10 Site Data

- 4.10.1 The Procuring Entity shall have made available to the Contractor for his information, prior to the Base Date, all relevant data in the Procuring Entity's possession on sub-surface and hydrological conditions at the Site, including environmental aspects. The Procuring Entity shall similarly make available to the Contractor all such data which come into the Procuring Entity's possession after the Base Date. The Contractor shall be responsible for interpreting all such data.
- 4.102 To the extent which was practicable (taking account of cost and time), the Contractor shall be deemed to have obtained all necessary information as to risks, contingencies and other circumstances which may influence or affect the Tender or Works. To the same extent, the Contractor shall be deemed to have inspected and examined the Site, its surroundings, the above data and other available information, and to have been satisfied before submitting the Tender as to all relevant matters, including (without limitation):
 - a) The form and nature of the Site, including sub-surface conditions,
 - b) the hydrological and climatic conditions,
 - the extent and nature of the work and Goods necessary for the execution and completion of the Works and the remedying of any defects,
 - d) the Laws, procedures and labour practices of Kenya, and
 - e) the Contractor's requirements for access, accommodation, facilities, personnel, power, transport, water and other services.

4.11 Sufficiency of the Accepted Contract Amount

- 4.11.1 The Contractor shall be deemed to:
 - a) Have satisfied itself as to the correctness and sufficiency of the Accepted Contract Amount, and
 - b) have based the Accepted Contract Amount on the data, interpretations, necessary information, inspections, examinations and satisfaction as to all relevant matters referred to in Sub-Clause 4.10 [Site Datal.
- 4.11.2 Unless otherwise stated in the Contract, the Accepted Contract Amount covers all the Contractor's obligations under the Contract (including those under Provisional Sums, if any) and all things necessary for the proper execution and completion of the Works and the remedying of any defects.

4.12 Unforeseeable Physical Conditions

- 4.12.1 In this Sub-Clause, "physical conditions" means natural physical conditions and man-made and other physical obstructions and pollutants, which the Contractor encounters at the Site when executing the Works, including sub-surface and hydrological conditions but excluding climatic conditions.
- 4.122 If the Contractor encounters adverse physical conditions which he considers to have been Unforeseeable, the Contractor shall give notice to the Architect as soon as practicable.
- 4.123 This notice shall describe the physical conditions, so that they can be inspected by the Architect and shall set out the reasons why the Contractor considers them to be Unforeseeable. The Contractor shall continue executing the Works, using such proper and reasonable measures as are appropriate for the physical conditions, and shall comply with any instructions which the Architect may give. If an instruction constitutes a Variation, Clause 13 [Variations and Adjustments] shall apply.
- 4.124 If and to the extent that the Contractor encounters physical conditions which are Unforeseeable, gives such a notice, and suffers delay and/or incurs Cost due to these conditions, the Contractor shall be entitled subject to notice under Sub-Clause 20.1 [Contractor's Claims] to:
 - a) an extension of time for any such delay, if completion is or will be delayed, under Sub-Clause 8.4 [Extension of Time for Completion], and
 - b) payment of any such Cost, which shall be included in the Contract Price.
- 4.125 Upon receiving such notice and inspecting and/or investigating these physical conditions, the Architect shall proceed in accordance with Sub-Clause 3.5 [Determinations] to agree or determine (i) whether and (if so) to what extent these physical conditions were Unforeseeable, and (ii) the matters described in sub-paragraphs (a) and (b) above related to this extent.
- 4.126 However, before additional Cost is finally agreed or determined under sub-paragraph (ii), the Architect may also review whether other physical conditions in similar parts of the Works (if any) were more favorable than could reasonably have been foreseen when the Contractor submitted the Tender. If and to the extent that these more favorable conditions were encountered, the Architect may proceed in accordance with Sub-Clause 3.5 [Determinations] to agree or determine the reductions in Cost which were due to these conditions, which may be included (as deductions) in the Contract Price and Payment Certificates. However, the net effect of all adjustments under sub-paragraph (b) and all these reductions, for all the physical conditions encountered in similar parts of the Works, shall not result in a net reduction in the Contract Price.
- 4.127 The Architect shall take account of any evidence of the physical conditions foreseen by the Contractor when submitting the Tender, which shall be made available by the Contractor, but shall not be bound by the Contractor's interpretation of any such evidence.

4.13 Rights of Way and Facilities

Unless otherwise specified in the Contract the Procuring Entity shall provide effective access to and possession of the Site including special and/or temporary rights-of-way which are necessary for the Works. The Contractor shall obtain, at his risk and cost, any additional rights of way or facilities out side the Site

which he may require for the purposes of the Works.

4.14 Avoidance of Interference

- 4.14.1 The Contractor shall not interfere unnecessarily or improperly with:
 - a) The convenience of the public, or
 - b) The access to and use and occupation of all roads and foot paths, irrespective of whether they are public or in the possession of the Procuring Entity or of others.
- 4.142 The Contractor shall indemnify and hold the Procuring Entity harmless against and from all damages, losses and expenses (including legal fees and expenses) resulting from any such unnecessary or improper interference.

4.15 Access Route

- 4.15.1 The Contractor shall be deemed to have been satisfied as to the suitability and availability of access routes to the Site at Base Date. The Contractor shall use reasonable efforts to prevent any road or bridge from being damaged by the Contractor's traffic or by the Contractor's Personnel. These efforts shall include the proper use of appropriate vehicles and routes.
- 4.152 Except as otherwise stated in these Conditions:
 - a) The Contractor shall (as between the Parties) be responsible for any maintenance which may be required for his use of access routes;
 - b) the Contractor shall provide all necessary signs or directions along access routes, and shall obtain any permission which may be required from the relevant authorities for his use of routes, signs and directions;
 - c) the Procuring Entity shall not be responsible for any claims which may arise from the use or otherwise of any access route;
 - d) the Procuring Entity does not guarantee the suitability or availability of particular access routes; and
 - e) Costs due to non-suitability or non-availability, for the use required by the Contractor, of access routes shall be borne by the Contractor.

4.16 Transport of Goods

Unless otherwise stated in the Special Conditions:

- a) the Contractor shall give the Architect not less than 21 days' notice of the date on which any Plant or a major item of other Goods will be delivered to the Site;
- b) the Contractor shall be responsible for packing, loading, transporting, receiving, unloading, storing and protecting all Goods and other things required for the Works; and
- c) the Contractor shall indemnify and hold the Procuring Entity harmless against and from all damages, losses and expenses (including legal fees and expenses) resulting from the transport of Goods and shallnegotiate and pay all claims arising from their transport.

4.17 Contractor's Equipment

The Contractor shall be responsible for all Contractor's Equipment. When brought on to the Site, Contractor's Equipment shall be deemed to be exclusively intended for the execution of the Works. The Contractor shall not remove from the Site any major items of Contractor's Equipment without the consent of the Engineer. However, consent shall not be required for vehicles transporting Goods or Contractor's Personnel off Site.

4.18 Protection of the Environment

- 4.18.1 The contractor shall comply with the applicable environmental laws, regulations and policies.
- 4.182 The Contractor shall take all reasonable steps to protect the environment (both on and off the Site) and to limit damage and nuisance to people and property resulting from pollution, noise and other results of his operations.
- 4.183 The Contractors hall ensure that emissions, surfaced is charges and effluent from the Contractor's activities shall not exceed the values stated in the Specification or prescribed by applicable Laws.

4.19 Electricity, Water and Gas

- 4.19.1 The Contractor shall, except as stated below, be responsible for the provision of all power, water and other services he may require for his construction activities and to the extent defined in the Specifications, for the tests.
- 4.192 The Contractor shall be entitled to use for the purposes of the Works such supplies of electricity, water, gas and other services as may be available on the Site and of which details and prices are given in the Specifications. The Contractor shall, at his risk and cost, provide any apparatus necessary for his use of these services and for measuring the quantities consumed.
- 4.193 The quantities consumed and the amounts due (at these prices) for such services shall be agreed or determined by the Architect in accordance with Sub-Clause 2.5 [Procuring Entity's Claims] and Sub-Clause 3.5 [Determinations]. The Contractor shall pay these amounts to the Procuring Entity.

420 Procuring Entity's Equipment and Free-Issue Materials

- 420.1 The Procuring Entity shall make the Procuring Entity's Equipment (if any) available for the use of the Contractor in the execution of the Works in accordance with the details, arrangements and prices stated in the Specification. Unless otherwise stated in the Specification:
 - a) The Procuring Entity's hall be responsible for the Procuring Entity's Equipment, except that
 - b) the Contractor shall be responsible for each item of Procuring Entity's Equipment whilst any of the Contractor's Personnel is operating it, driving it, directing it or in possession or control of it.
- 420.1 The appropriate quantities and the amounts due (at such stated prices) for the use of Procuring Entity's Equipment shall be agreed or determined by the Architect in accordance with Sub-Clause 2.5 [Procuring Entity's Claims] and Sub-Clause 3.5 [Determinations]. The Contractor shall pay these amounts to the Procuring Entity.
- 4202 The Procuring Entity shall supply, free of charge, the "free-issue materials" (if any) in accordance with the details stated in the Specification. The Procuring Entity shall, at his risk and cost, provide these materials at the time and place specified in the Contract. The Contractor shall then visually inspect them and shall promptly give notice to the Architect of any shortage, defect or default in these materials. Unless otherwise agreed by both Parties, the Procuring Entity shall immediately rectify the notified shortage, defector default.
- 4203 After this visual inspection, the free-issue materials shall come under the care, custody and control of the Contractor. The Contractor's obligations of inspection, care, custody and control shall not relieve the Procuring Entity of liability for any shortage, defect or default not apparent from a visual inspection.

4.21 Progress Reports

- 421.1 Unless otherwise stated in the Special Conditions, monthly progress reports shall be prepared by the Contractor and submitted to the Architect in six copies. The first report shall cover the period up to the end of the first calendar month following the Commencement Date. Reports shall be submitted monthly thereafter, each within 7 days after the last day of the period to which it relates.
- 4212 Reporting shall continue until the Contractor has completed all work which is known to be outstanding at the completion date stated in the Taking-Over Certificate for the Works. Each report shall include:
 - a) charts and detailed descriptions of progress, including each stage of design (if any), Contractor's Documents, procurement, manufacture, delivery to Site, construction, erection and testing; and including these stages for work by each nominated Subcontractor (as defined in Clause 5 [Nominated Subcontractors]),
 - b) photographs showing the status of manufacture and of progress on the Site;
 - c) for the manufacture of each main item of Plant and Materials, the name of the manufacturer, manufacture location, percentage progress, and the actual or expected dates of:
 - i) commencement of manufacture,
 - ii) Contractor's inspections,
 - iii) tests, and

- iv) shipment and arrival at the Site;
- d) the details described in Sub-Clause 6.10 [Records of Contractor's Personnel and Equipment];
- e) copies of quality assurance documents, test results and certificates of Materials;
- f) list of notices given under Sub-Clause 2.5 [Procuring Entity's Claims] and notices given under Sub-Clause 20.1 [Contractor's Claims];
- g) safety statistics, including details of any hazardous incidents and activities relating to environmental aspects and public relations; and
- h) comparison so factual and planned progress, with details of any events or circumstances which may jeopardize the completion in accordance with the Contract, and the measures being (or to be) adopted to overcome delays.

4.22 Security of the Site

Unless otherwise stated in the Special Conditions:

- a) The Contractor shall be responsible for keeping unauthorized persons off the Site, and
- b) authorized persons shall be limited to the Contractor's Personnel and the Procuring Entity's Personnel; and to any other personnel notified to the Contractor, by the Procuring Entity or the Engineer, as authorized personnel of the Procuring Entity's other contractors on the Site.

4.23 Contractor's Operations on Site

- 423.1 The Contractor shall confine his operations to the Site, and to any additional areas which may be obtained by the Contractor and agreed by the Architect as additional working areas. The Contractor shall take all necessary precautions to keep Contractor's Equipment and Contractor's Personnel within the Site and these additional areas, and to keep them off adjacently and.
- During the execution of the Works, the Contractor shall keep the Site free from all unnecessary obstruction and shall store or dispose of any Contractor's Equipment or surplus materials. The Contractor shall clear away and remove from the Site any wreckage, rubbish and Temporary Works which are no longer required.
- 4233 Upon the issue of a Taking-Over Certificate, the Contractor shall clear away and remove, from that part of the Site and Works to which the Taking-Over Certificate refers, all Contractor's Equipment, surplus material, wreckage, rubbish and Temporary Works. The Contractor shall leave that part of the Site and the Works in a clean and safe condition. However, the Contractor may retain on Site, during the Defects Notification Period, such Goods as are required for the Contractor to fulfil obligations under the Contract.

424 Fossils

- 424.1 All fossils, coins, articles of value or antiquity, and structures and other remains or items of geological or archaeological interest found on the Site shall be placed under the care and authority of the Procuring Entity. The Contractor shall take reasonable precautions to prevent Contractor's Personnel or other persons from removing or damaging any of these findings.
- 4242 The Contractor shall, upon discovery of any such finding, promptly give notice to the Engineer, who shall issue instructions for dealing with it. If the Contractor suffers delay and/or incurs Cost from complying with the instructions, the Contractor shall give a further notice to the Architect and shall be entitled subject to Sub-Clause 20.1 [Contractor's Claims] to:
 - a) an extension of time for any such delay, if completion is or will be delayed, under Sub-Clause 8.4 [Extension of Time for Completion], and
 - b) payment of any such Cost, which shall be included in the Contract Price.

 After receiving this further notice, the Architect shall proceed in accordance with Sub-Clause 3.5

 [Determinations] to agree or determine these matters.

5 NOMINATED SUBCONTRACTORS

5.1 Definition of "nominated Subcontractor"

In this Contract, "nominated Subcontractor" means a Subcontractor:

- a) Who is nominated by the Procuring Entity, or
- b) Contractor has nominated as a Subcontractor subject to Sub-Clause 5.2 [Objection to Notification].

52 Objection to Nomination

The Contractor shall not be under any obligation to employ a nominated Subcontractor against whom the Contractor raises reasonable objection by notice to the Procuring Entity as soon as practicable, with supporting particulars. An objection shall be deemed reasonable if it arises from (among other things) any of the following matters, unless the Procuring Entity agrees in writing to indemnify the Contractor against and from the consequences of the matter:

- a) there are reasons to believe that the Subcontractor does not have sufficient competence, resources or financial strength;
- b) the nominated Subcontractor does not accept to indemnify the Contractor against and from any negligence or misuse of Goods by the nominated Subcontractor, his agents and employees; or
- c) the nominated Subcontractor does not accept to enter into a subcontract which specifies that, for the subcontracted work (including design, if any), the nominated Subcontractor shall:
 - i) undertake to the Contractor such obligations and liabilities as will enable the Contractor to discharge his obligations and liabilities under the Contract;
 - ii) indemnify the Contractor against and from all obligations and liabilities arising under or in connection with the Contract and from the consequences of any failure by the Subcontractor to perform these obligations or to fulfil these liabilities, and
 - iii) be paid only if and when the Contractor has received from the Procuring Entity payments for sums due under the Subcontract referred to under Sub-Clause 5.3 [Payment to nominated Subcontractors].

53 Payments to nominated Subcontractors

The Contractor shall pay to the nominated Subcontractor the amounts shown on the nominated Subcontractor's invoices approved by the Contractor which the Architect certifies to be due in accordance with the subcontract. These amounts plus other charges shall be included in the Contract Price in accordance with sub-paragraph (b) of Sub-Clause 13.5 [Provisional Sums], except as stated in Sub-Clause 5.4 [Evidence of Payments].

54 Evidence of Payments

- 54.1 Before issuing a Payment Certificate which includes an amount payable to a nominated Subcontractor, the Architect may request the Contractor to supply reasonable evidence that the nominated Subcontractor has received all amounts due in accordance with previous Payment Certificates, less applicable deductions for retention or otherwise. Unless the Contractor:
 - (a) Submits this reasonable evidence to the Engineer, or
 - (b) i) Satisfies the Architect in writing that the Contractor is reasonably entitled to withhold or refuse to pay these amounts, and
 - Submits to the Architect reasonable evidence that the nominated Subcontractor has been notified of the Contractor's entitlement, then the Procuring Entity may (at his sole discretion) pay, direct to the nominated Subcontractor, part or all of such amounts previously certified (less applicable deductions) as are due to the nominated Subcontractor and for which the Contractor has failed to submit the evidence described in sub-paragraphs (a) or (b) above. The Contractor shall then repay, to the Procuring Entity, the amount which the nominated Subcontractor was directly paid by the Procuring Entity.

6 STAFF AND LABOR

6.1 Engagement of Staff and Labor

Except as otherwise stated in the Specification, the Contractor shall make arrangements for the engagement of all staff and labor, local or otherwise, and for their payment, feeding, transport, and, when appropriate, housing. The Contractor is encouraged, to the extent practicable and reasonable, to employ staff and labor with appropriate qualifications and experience from sources within Kenya.

62 Rates of Wages and Conditions of Labor

The Contractor shall pay rates of wages, and observe conditions of labor, which are not lower than those established for the trade or industry where the work is carried out. If no established rates or conditions are applicable, the Contractor shall pay rates of wages and observe conditions which are not lower than the general level of wages and conditions observed locally by Procuring Entity's whose trade or industry is similar

to that of the Contractor.

The Contractor shall inform the Contractor's Personnel about their liability to pay personal income taxes in Kenya in respect of such of their salaries, wages, allowances and any benefits as are subject to tax under the Laws of Kenya for the time being in force, and the Contractor shall perform such duties in regard to such deductions there of as may be imposed on him by such Laws.

63 Persons in the Service of Procuring Entity

The Contractor shall not recruit, or attempt to recruit, staff and labour from amongst the Procuring Entity's Personnel.

6.4 Labor Laws

The Contractor shall comply with all the relevant labour Laws applicable to the Contractor's Personnel, including Laws relating to their employment, employment of children, health, safety, welfare, immigration and emigration, and shall allow them all their legal rights. The Contractor shall require his employees to obey all applicable Laws, including those concerning safety at work.

65 Working Hours

No work shall be carried out on the Site on locally recognized days of rest, or outside the normal working hours stated in the **Special Conditions of Contract**, unless:

- a) Otherwise stated in the Contract,
- b) The Architect gives consent, or
- c) The work is unavoidable, or necessary for the protection of life or property or for the safety of the Works, in which case the Contractor shall immediately advise the Engineer, provided that work done outside the normal working hours shall be considered and paid for as overtime.

6.6 Facilities for Staff and Labor

Except as otherwise stated in the Specification, the Contractor shall provide and maintain all necessary accommodation and welfare facilities on site for the Contractor's Personnel. The Contractor shall also provide facilities for the Procuring Entity's Personnel as stated in the Specifications. The Contractor shall not permit any of the Contractor's Personnel to maintain any temporary or permanent living quarters within the structures forming part of the Permanent Works.

6.7 Health and Safety

- 67.1 The Contractor shall at all times take all reasonable precautions to maintain the health and safety of the Contractor's Personnel. In collaboration with local health authorities, the Contractor shall ensure that medical staff, first aid facilities, sick bay and ambulance service are available at all times at the Site and at any accommodation for Contractor's and Procuring Entity's Personnel, and that suitable arrangements are made for all necessary welfare and hygiene requirements and for the prevention of epidemics.
- The Contractor shall appoint an accident prevention officer at the Site, responsible for maintaining safety and protection against accidents. This person shall be qualified for this responsibility and shall have the authority to issue instructions and take protective measures to prevent accidents. Throughout the execution of the Works, the Contractor shall provide whatever is required by this person to exercise this responsibility and authority.
- 6.73 The Contractor shall send, to the Engineer, details of any accident as soon as practicable after its occurrence. The Contractor shall maintain records and make reports concerning health, safety and welfare of persons, and damage to property, as the Architect may reasonably require.
- 67.4 The Contractor shall conduct an awareness programme on HIV and other sexually transmitted diseases via an approved service provider and shall undertake such other measures taken to reduce the risk of the transfer of these diseases between and among the Contractor's Personnel and the local community, to promote early diagnosis and to assist affected individuals.

68 Contractor's Superintendence

68.1 Throughout the execution of the Works, and as long thereafter as is necessary to fulfil the Contractor's obligations, the Contractor shall provide all necessary super intendance to plan, arrange, direct, manage, inspect and test the work.

682 Superintendence shall be given by a sufficient number of persons having adequate knowledge of the language for communications (defined in Sub-Clause 1.4 [Law and Language]) and of the operations to be carried out (including the methods and techniques required, the hazards likely to be encountered and methods of preventing accidents), for the satisfactory and safe execution of the Works.

69 Contractor's Personnel

- 69.1 The Contractor's Personnel shall be appropriately qualified, skilled and experienced in their respective trades or occupations. The Contractors Key personnel shall be named in the Special Conditions of Contract. The Architect may require the Contractor to remove (or cause to be removed) any person employed on the Site or Works, including the Contractor's Representative if applicable, who:
 - a) Persists in any misconduct or lack of care,
 - b) Carries out duties in competently or negligently,
 - c) fails to conform with any provisions of the Contract,
 - d) persists in any conduct which is prejudicial to safety, health, or the protection of the environment, or
 - e) based on reasonable evidence, is determined to have engaged in Fraud and Corruption during the execution of the Works.
- 692 If appropriate, the Contractor shall then appoint (or cause to be appointed) a suitable replacement person.

6.10 Records of Contractor's Personnel and Equipment

The Contractor shall submit, to the Engineer, details showing the number of each class of Contractor's Personnel and of each type of Contractor's Equipment on the Site. Details shall be submitted each calendar month, in a form approved by the Engineer, until the Contractor has completed all work which is known to be outstanding at the completion date stated in the Taking-Over Certificate for the Works.

6.11 Disorderly Conduct

The Contractor shall at all times take all reasonable precautions to prevent any unlawful, riotous or disorderly conduct by or amongst the Contractor's Personnel, and to preserve peace and protection of persons and property on and near the Site.

6.12 Foreign Personnel

- The Contractor shall not employ foreign personnel unless the contractor demonstrates that there are no Kenyans with the required skills.
- 6.12.2 The Contractor shall be responsible for the return of any foreign personnel to the place where they were recruited or to their domicile. In the event of the death in Kenya of any of these personnel or members of their families, the Contractor shall similarly be responsible for making the appropriate arrangements for their return or burial.

6.13 Supply of Water

The Contractor shall, having regard to local conditions, provide on the Site an adequate supply of drinking and other water for the use of the Contractor's Personnel.

6.14 Measures against Insect and Pest Nuisance

The Contractor shall a tall times take the necessary precautions to protect the Contractor's Personnel employed on the Site from insect and pest nuisance, and to reduce the danger to their health. The Contractor shall comply with all the regulations of the local health authorities, including use of appropriate insecticide.

6.15 Alcoholic Liquor or Drugs

The Contractor shall not, otherwise than in accordance with the Laws of Kenya, onsite, import, sell, give, barter or otherwise dispose of any alcoholic liquor or drugs, or permit or allow importation, sale, gift, barter or disposal thereof by Contractor's Personnel.

6.16 Prohibition of Forced or Compulsory Labour

The Contractor shall not employ forced labor, which consists of any work or service, not voluntarily performed, that is exacted from an individual under threat of force or penalty, and includes any kind of

involuntary or compulsory labor, such as indentured labor, bonded labor or similar labor-contracting arrangements.

6.17 Prohibition of Harmful Child Labor

The Contractor shall not employ children in a manner that is economically exploitative, or is likely to be hazardous, or to interfere with, the child's education, or to be harmful to the child's health or physical, mental, spiritual, moral, or social development. Where the relevant labour laws of Kenya have provisions for employment of minors, the Contractor shall follow those laws applicable to the Contractor. Children below the age of 18 years shall not be employed in dangerous work.

6.18 Employment Records of Workers

The Contractor shall keep complete and accurate records of the employment of labour at the Site. The records shall include the names, ages, genders, hours worked and wages paid to all workers. These records shall be summarized on a monthly basis and submitted to the Engineer. These records shall be included in the details to be submitted by the Contractor under Sub-Clause 6.10 [Records of Contractor's Personnel and Equipment].

6.19 Workers' Organizations

The Contractor shall comply with the relevant labor laws that recognize workers' rights to form and to join workers' organizations of their choosing without interference.

620 Non-Discrimination and Equal Opportunity

The Contractor shall base the labour employment on the principle of equal opportunity and fair treatment and shall not discriminate with respect to aspects of the employment relationship, including recruitment and hiring, compensation (including wages and benefits), working conditions and terms of employment, access to training, promotion, termination of employ mentor retirement, and discipline.

7. PLANT, MATERIALS AND WORKMANSHIP

7.1 Manner of Execution

The Contractor shall carry out the manufacture/assemble of plant, the production and manufacture of Materials, and all other execution of the Works:

- a) In the manner (if any) specified in the Contract,
- b) in a proper workman like and careful manner, in accordance with recognized good practice, and
- c) with properly equipped facilities and non-hazardous Materials, except as otherwise specified in the Contract.

72 Samples

The Contractor shall submit the following samples of Materials, and relevant information, to the Architect for consent prior to using the Material sin or for the Works:

- a) manufacturer's standard samples of Materials and samples specified in the Contract, all at the Contractor's cost, and
- b) additional samples instructed by the Architect as a Variation.

Each sample shall be labeled as to origin and intended use in the Works.

73 Inspection

- 73.1 The Procuring Entity's Personnel shall at all reasonable times:
 - a) Have full access to all parts of the Site and to all places from which natural Materials are being obtained, and
 - b) during production, manufacture and construction (at the Site and elsewhere), be entitled to examine, inspect, measure and test the materials and workmanship, and to check the progress of manufacture of Plant and production and manufacture of Materials.
- 732 The Contractor shall give the Procuring Entity's Personnel full opportunity to carry out these activities,

including providing access, facilities, permissions and safety equipment. No such activity shall relieve the Contractor from any obligation or responsibility.

733 The Contractor shall give notice to the Architect whenever any work is ready and before it is covered up, put out of sight, or packaged for storage or transport. The Architect shall then either carry out the examination, inspection, measurement or testing without unreasonable delay, or promptly give notice to the Contractor that the Architect does not require to do so. If the Contractor fails to give the notice, he shall, if and when required by the Engineer, uncover the work and there after reinstate and make good, all at the Contractor's cost.

7.4 Testing

- 7.4.1 This Sub-Clause shall apply to all tests specified in the Contract.
- Except as otherwise specified in the Contract, the Contractor shall provide all apparatus, assistance, documents and other information, electricity, equipment, fuel, consumables, instruments, labor, materials, and suitably qualified and experienced staff, as are necessary to carry out the specified tests efficiently. The Contractor shall agree, with the Engineer, the time and place for the specified testing of any Plant, Materials and other parts of the Works.
- 7.43 The Architect may, under Clause 13 [Variations and Adjustments], vary the location or details of specified tests, or instruct the Contractor to carry out additional tests. If these varied or additional tests show that the tested Plant, Materials or workmanship is not in accordance with the Contract, the cost of carrying out this Variation shall be borne by the Contractor, notwithstanding other provisions of the Contract.
- 7.4.4 The Architect shall give the Contractor not less than 24 hours' notice of the Architect intention to attend the tests. If the Architect does not attend at the time and place agreed, the Contractor may proceed with the tests, unless otherwise instructed by the Engineer, and the tests shall then be deemed to have been made in the Architect presence.
- 7.45 If the Contractor suffers delay and/ or incurs Cost from complying with these instructions or as a result of a delay for which the Procuring Entity is responsible, the Contractor shall give notice to the Architect and shall be entitled subject to Sub-Clause 20.1 [Contractor's Claims] to:
 - a) an extension of time for any such delay, if completion is or will be delayed, under Sub-Clause 8.4 [Extension of Time for Completion], and
 - b) payment of any such Cost-plus profit, which shall be included in the Contract Price.
- 7.4.6 After receiving this notice, the Architect shall proceed in accordance with Sub-Clause 3.5 [Determinations] to agree or determine these matters.
- 7.4.7 The Contractor shall promptly forward to the Architect duly certified reports of the tests. When the specified tests have been passed, the Architect shall endorse the Contractor's test certificate, or issue a certificate to him, to that effect. If the Architect has not attended the tests, he shall be deemed to have accepted the readings as accurate.

7.5 Rejection

- 75.1 If, as a result of an examination, inspection, measurement or testing, any Plant, Materials or workmanship is found to be defective or otherwise not in accordance with the Contract, the Architect may reject the Plant, Materials or workmanship by giving notice to the Contractor, with reasons. The Contractor shall then promptly make good the defect and ensure that the rejected item complies with the Contract.
- If the Architect requires this Plant, Materials or workmanship to be retested, the tests shall be repeated under the same terms and conditions. If the rejection and retesting cause the Procuring Entity to incur additional costs, the Contractor shall subject to Sub-Clause 2.5 [Procuring Entity's Claims] pay these costs to the Procuring Entity.

7.6 Remedial Work

- 7.6.1 Notwithstanding any previous test or certification, the Architect may instruct the Contractor to:
 - a) Remove from the Site and replace any Plant or Materials which is not in accordance with the Contract,
 - b) remove and re-execute any other work which is not in accordance with the Contract, and
 - c) execute any work which is urgently required for the safety of the Works, whether because of an accident, unforeseen able event or otherwise.

- 7.62 The Contractor shall comply with the instruction within a reasonable time, which shall be the time (if any) specified in the instruction, or immediately if urgency is specified under sub-paragraph (c).
- 7.63 If the Contractor fails to comply with the instruction, the Procuring Entity shall be entitled to employ and pay other persons to carry out the work. Except to the extent that the Contractor would have been entitled to payment for the work, the Contractor shall subject to Sub-Clause 2.5 [Procuring Entity's Claims] pay to the Procuring Entity all costs arising from this failure.
- 7.64 If the contractor repeatedly delivers defective work, the Procuring Entity may consider termination in accordance with Clause 15.

7.7 Ownership of Plant and Materials

Except as otherwise provided in the Contract, each item of Plant and Materials shall become the property of the Procuring Entity at whichever is the earlier of the following times, free from liens and other encumbrances:

- a) When it is in corporated in the Works;
- b) when the Contractor is paid the corresponding value of the Plant and Materials under Sub-Clause 8.10 [Payment for Plant and Materials in Event of Suspension].

7.8 Royalties

Unless otherwise stated in the Specification, the Contractor shall pay all royalties, rents and other payments for:

- a) Natural materials obtained from outside the Site, and
- b) the disposal of material from demolitions and excavations and of other surplus material (whether natural or man-made), except to the extent that disposal are as within the Site are specified in the Contract.

8 COMMENCEMENT, DELAYS AND SUSPENSION

8.1 Commencement of Works

- 8.1.1 Except as otherwise specified in the Special Conditions of Contract, the Commencement Date shall be the date at which the following precedent condition shave all been fulfilled and the Architect notification recording the agreement of both Parties on such fulfilment and instructing to commence the Work is received by the Contractor:
 - a) Signature of the Contract Agreement by both Parties, and if required, approval of the Contract by relevant authorities of Kenya;
 - b) except if otherwise specified in the Special Conditions of Contract, effective access to and possession of the Site given to the Contractor together with such permission(s) under (a) of Sub-Clause 1.13 [Compliance with Laws] as required for the commencement of the Works.
 - c) Receipt by the Contractor of the Advance Payment under Sub-Clause 14.2 [Advance Payment] provided that the corresponding bank guarantee has been delivered by the Contractor.
- 8.1.2 If the said Architect instruction is not received by the Contractor within 180 days from his receipt of the Letter of Acceptance, the Contractor shall be entitled to terminate the Contract under Sub-Clause 1 6.2 [Termination by Contractor].
- 8.13 The Contractor shall commence the execution of the Works as soon as is reasonably practicable after the Commencement Date and shall then proceed with the Works with due expedition and without delay.

8.2 Time for Completion

The Contractor shall complete the whole of the Works, and each Section (if any), within the Time for Completion for the Works or Section (as the case may be), including:

- a) Achieving the passing of the Testson Completion, and
- b) completing all work which is stated in the Contract as being required for the Works or Section to be considered to be completed for the purposes of taking-over under Sub-Clause 10.1 [Taking Over of the Works and Sections].

83 Programme

83.1 The Contractor shall submit a detailed time programme to the Architect within 1 4 days after receiving the

notice under Sub-Clause 8.1 [Commencement of Works]. The Contractor shall also submit a revised programme whenever the previous programme is inconsistent with actual progress or with the Contractor's obligations. Each programme shall include:

- a) The order in which the Contractor intends to carry out the Works, including the anticipated timing of each stage of design (if any), Contractor's Documents, procurement, manufacture of Plant, delivery to Site, construction, erection and testing,
- b) each of these stages for work by each nominated Subcontractor (as defined in Clause 5 [Nominated Subcontractors]),
- c) the sequence and timing of inspections and tests specified in the Contract, and
- d) a supporting report which includes:
 - i) a general description of the methods which the Contractor intends to adopt, and of the major stages, in the execution of the Works, and
 - ii) details showing the Contractor's reasonable estimate of the number of each class of Contractor's Personnel and of each type of Contractor's Equipment, required on the Site for each major stage.
- Unless the Engineer, within 14 days after receiving a programme, gives notice to the Contractor stating the extent to which it does not comply with the Contract, the Contractor shall proceed in accordance with the programme, subject to his other obligations under the Contract. The Procuring Entity's Personnel shall be entitled to rely upon the programme when planning their activities.
- The Contractor shall promptly give notice to the Architect of specific probable future events or circumstances which may adversely affect the work, increase the Contract Price or delay the execution of the Works.
- If, at any time, the Architect gives notice to the Contractor that a programme fails (to the extent stated) to comply with the Contractor to be consistent with actual progress and the Contractor's stated intentions, the Contractor shall submit a revised programme to the Architect in accordance with this Sub-Clause.

84 Extension of Time for Completion

- 84.1 The Contractor shall be entitled subject to Sub-Clause 20.1 [Contractor's Claims] to an extension of the Time for Completion if and to the extent that completion for the purposes of Sub-Clause 10.1 [Taking Over of the Works and Sections] is or will be delayed by any of the following causes:
 - a) a Variation (unless an adjustment to the Time for Completion has been agreed under Sub-Clause 13.3 [Variation Procedure]) or other substantial change in the quantity of an item of work included in the Contract,
 - b) a cause of delay giving an entitlement to extension of time under a Sub-Clause of these Conditions,
 - c) exceptionally adverse climatic conditions,
 - d) Unforeseeable shortages in the availability of personnel or Goods caused by epidemic or governmental actions, or
 - e) any delay, impediment or prevention caused by or attributable to the Procuring Entity, the Procuring Entity's Personnel, or the Procuring Entity's other contractors.
- 842 If the Contractor considers itself to be entitled to an extension of the Time for Completion, the Contractor shall give notice to the Architect in accordance with Sub-Clause 20.1 [Contractor's Claims]. When determining each extension of time under Sub-Clause 20.1, the Architect shall review previous determinations and may increase, but shall not decrease, the total extension of time.

85 Delays Caused by Authorities

If the following conditions apply, namely:

- a) The Contractor has diligently followed the procedures laid down by the relevant legally constituted public authorities in Kenya,
- b) These authorities delay or disrupt the Contractor's work, and
- c) the delay or disruption was Unforeseeable, then this delay or disruption will be considered as a cause of delay under sub-paragraph (b) of Sub-Clause 8.4 [Extension of Time for Completion].

8.6 Rate of Progress

- 8.6.1 If, at any time:
 - a) Actual progress is too slow to complete within the Time for Completion, and/or
 - b) Progress has fallen (or will fall) behind the current programme under Sub-Clause 8.3 [Programme], other than as a result of a cause listed in Sub-Clause 8.4 [Extension of Time for Completion], then the Architect may instruct the Contractor to submit, under Sub-Clause 8.3 [Programme], a revised programme and supporting report describing the revised methods which the Contractor proposes to adopt in order to expedite progress and complete within the Time for Completion.
- Unless the Architect notifies otherwise, the Contractor shall adopt these revised methods, which may require increases in the working hours and/or in the numbers of Contractor's Personnel and/or Goods, at the risk and cost of the Contractor. If these revised methods cause the Procuring Entity to incur additional costs, the Contractor shall subject to notice under Sub-Clause 2.5 [Procuring Entity's Claims] pay these costs to the Procuring Entity, in addition to delay damages (if any) under Sub-Clause 8.7 below.
- Additional costs of revised methods including acceleration measures, instructed by the Architect to reduce delays resulting from causes listed under Sub-Clause 8.4 [Extension of Time for Completion] shall be paid by the Procuring Entity, without generating, however, any other additional payment benefit to the Contractor.

8.7 Delay Damages

- 87.1 If the Contractor fails to comply with Sub-Clause 8.2 [Time for Completion], the Contractor shall subject to notice under Sub-Clause 2.5 [Procuring Entity's Claims] pay delay damages to the Procuring Entity for this default. These delay damages shall be the sum stated in the **Special Conditions of Contract**, which shall be paid for everyday which shall elapse between the relevant Time for Completion and the date stated in the taking-Over Certificate. However, the total amount due under this Sub-Clause shall not exceed the maximum amount of delay damages (if any) stated in the Special Conditions of Contract.
- 8.72 These delay damages shall be the only damages due from the Contractor for such default, other than in the event of termination under Sub-Clause 15.2 [Termination by Procuring Entity] prior to completion of the Works. These damages shall not relieve the Contractor from his obligation to complete the Works, or from any other duties, obligations or responsibilities which he may have under the Contract.

88 Suspension of Work

- 88.1 The Architect may at any time instruct the Contractor to suspend progress of part or all of the Works. During such suspension, the Contractor shall protect, store and secure such part or the Works against any deterioration, loss or damage.
- The Architect may also notify the cause for the suspension. If and to the extent that the cause is notified and is the responsibility of the Contractor, the following Sub-Clauses 8.9, 8.10 and 8.11 shall not apply.

89 Consequences of Suspension

- 89.1 If the Contractor suffers delay and/or incurs Cost from complying with the Architect instructions under Sub-Clause 8.8 [Suspension of Work] and/or from resuming the work, the Contractor shall give notice to the Architect and shall be entitled subject to Sub-Clause 20.1 [Contractor's Claims] to:
 - a) an extension of time for any such delay, if completion is or will be delayed, under Sub-Clause 8.4 [Extension of Time for Completion], and
 - b) Payment of any such Cost, which shall be included in the Contract Price.
- After receiving this notice, the Architect shall proceed in accordance with Sub-Clause 3.5 [Determinations] to agree or determine these matters.
- The Contractor shall not be entitled to an extension of time for, or to payment of the Cost incurred in, making good the consequences of the Contractor's faulty design, workmanship or materials, or of the Contractor's failure to protect, store or secure in accordance with Sub-Clause 8.8 [Suspension of Work].

8.10 Payment for Plant and Materials in Event of Suspension

The Contractor shall be entitled to payment of the value (as at the date of suspension) of Plant and/ or

Materials which have not been delivered to Site, if:

- a) The work on Plant or delivery of Plant and/ or Materials has been suspended for more than 30 days, and
- b) the Contractor has marked the Plant and/or Materials as the Procuring Entity's property in accordance with the Architect instructions.

8.11 Prolonged Suspension

If the suspension under Sub-Clause 8.8 [Suspension of Work] has continued for more than 84 days, the Contractor may request the Architect permission to proceed. If the Architect does not give permission within 30 days after being requested to do so, the Contractor may, by giving notice to the Engineer, treat the suspension as an omission under Clause 13 [Variations and Adjustments] of the affected part of the Works. If the suspension affects the whole of the Works, the Contractor may give notice of termination under Sub-Clause 16.2 [Termination by Contractor].

8.12 Resumption of Work

After the permission or instruction to proceed is given, the Contractor and the Architect shall jointly examine the Works and the Plant and Materials affected by the suspension. The Contractor shall make good any deterioration or defect in or loss of the Works or Plant or Materials, which has occurred during the suspension after receiving from the Architect an instruction to this effect under Clause 13 [Variations and Adjustments].

9. TESTS ON COMPLETION

9.1 Contractor's Obligations

- 9.1.1 The Contractor shall carry out the Tests on Completion in accordance with this Clause and Sub-Clause 7.4 [Testing], after providing the documents in accordance with sub-paragraph (d) of Sub-Clause 4.1 [Contractor's General Obligations].
- 9.12 The Contractor shall give to the Architect not less than 21 days' notice of the date after which the Contractor will be ready to carry out each of the Tests on Completion. Unless otherwise agreed, Tests on Completion shall be carried out within 14 days after this date, on such day or days as the Architect shall instruct.
- 9.13 In considering the results of the Tests on Completion, the Architect shall make allowances for the effect of any use of the Works by the Procuring Entity on the performance or other characteristics of the Works. As soon as the Works, or a Section, have passed any Tests on Completion, the Contractor shall submit a certified report of the results of these Tests to the Engineer.

92 Delayed Tests

- If the Tests on Completion are being unduly delayed by the Procuring Entity, Sub-Clause 7.4 [Testing] (fifth paragraph) and/ or Sub-Clause 10.3 [Interference with Tests on Completion] shall be applicable.
- 922 If the Tests on Completion are being unduly delayed by the Contractor, the Architect may by notice require the Contractor to carry out the Tests within 21 days after receiving the notice. The Contractor shall carry out the Tests on such day or days within that period as the Contractor may fix and of which he shall give notice to the Engineer.
- 923 If the Contractor fails to carry out the Tests on Completion within the period of 21 days, the Procuring Entity's Personnel may proceed with the Test sat the risk and cost of the Contractor. The Tests on Completion shall then be deemed to have been carried out in the presence of the Contractor and the results of the Tests shall beaccepted as accurate.

93 Retesting of related works

If the Works, or a Section, fail to pass the Tests on Completion, Sub-Clause 7.5 [Rejection] shall apply, and the Architect or the Contractor may require the failed Tests, and Tests on Completion on any related work, to be repeated under the same terms and conditions.

9.4 Failure to Pass Tests on Completion

94.1 If the Works, or a Section, fail to pass the Tests on Completion repeated under Sub-Clause 9.3 [Retesting], the Architect shall be entitled to:

- a) Order further repetition of Tests on Completion under Sub-Clause 9.3; or
- b) if the failure deprives the Procuring Entity of substantially the whole benefit of the Works or Section, reject the Works or Section (as the case may be), in which event the Procuring Entity shall have the same remedies as are provided in sub-paragraph (c) of Sub-Clause 1 1.4 [Failure to Remedy Defects].

10. PROCURING ENTITY'S TAKING OVER

10.1 Taking Over of the Works and Sections

- 10.1.1 Except as stated in Sub-Clause 9.4 [Failure to Pass Tests on Completion], the Works shall be taken over by the Procuring Entity when (i) the Works have been completed in accordance with the Contract, including the matters described in Sub-Clause 8.2 [Time for Completion] and except as allowed in sub-paragraph (a) below, and (ii) a Taking-Over Certificate for the Works has been issued, or is deemed to have been issued in accordance with this Sub-Clause.
- 10.1.2 The Contractor may apply by notice to the Architect for a Taking-Over Certificate not earlier than 14 days before the Works will, in the Contractor's opinion, be complete and ready for taking over. If the Works are divided into Sections, the Contract or may similarly apply for a Taking-Over Certificate for each Section.
- 10.13 The Architect shall, within 30 days after receiving the Contractor's application:
 - a) Issue the Taking-Over Certificate to the Contract or, stating the date on which the Works or Section were completed in accordance with the Contract, except for any minor outstanding work and defects which will not substantially affect the use of the Works or Section for their intended purpose (either until or whilst this work is completed and these defects are remedied); or
 - b) reject the application, giving reasons and specifying the work required to be done by the Contractor to enable the Taking-Over Certificate to be issued. The Contractor shall then complete this work before issuing a further notice under this Sub-Clause.
- 10.1.4 If the Architect fails either to issue the Taking-Over Certificate or to reject the Contractor's application within the period of 30 days, and if the Works or Section (as the case may be) are substantially in accordance with the Contract, the Taking-Over Certificate shall be deemed to have been issued on the last day of that period.

10.2 Taking Over of Parts of the Works

- 1021 The Architect may, at the sole discretion of the Procuring Entity, issue a Taking-Over Certificate for any part of the Permanent Works.
- 10.22 The Procuring Entity shall not use any part of the Works (other than as a temporary measure which is either specified in the Contract or agreed by both Parties) unless and until the Architect has issued a Taking-Over Certificate for this part. However, if the Procuring Entity does use any part of the Works before the Taking-Over Certificate is issued:
 - a) The part which is used shall be deemed to have been taken over as from the date on which it is used,
 - b) the Contractor shall cease to be liable for the care of such part as from this date, when responsibility shall pass to the Procuring Entity, and
 - c) if requested by the Contractor, the Architect shall issue a Taking-Over Certificate for this part.
- 1023 After the Architect has issued a Taking-Over Certificate for a part of the Works, the Contractor shall be given the earliest opportunity to take such steps as may be necessary to carry out any outstanding Tests on Completion. The Contractor shall carry out these Tests on Completion as soon as practicable before the expiry date of the relevant Defects Notification Period.
- If the Contractor incurs Cost as a result of the Procuring Entity taking over and/or using a part of the Works, other than such use as is specified in the Contractor agreed by the Contractor, the Contractor shall (i) give notice to the Architect and (ii) be entitled subject to Sub-Clause 20.1 [Contractor's Claims] to payment of any such accrued costs, which shall be included in the Contract Price. After receiving this notice, the Architect shall proceed in accordance with Sub-Clause 3.5 [Determinations] to agree or determine this accrued cost.
- If a Taking-Over Certificate has been issued for a part of the Works (other than a Section), the delay damages thereafter for completion of the remainder of the Works shall be reduced. Similarly, the delay damages for the remainder of the Section (if any) in which this part is included shall also be reduced. For any period of delay after the date stated in this Taking-Over Certificate, the proportional reduction in these delay damages shall be calculated as the proportion which the value of the part so certified bears to the value of the Works or Section (as the case may be) as a whole. The Architect shall proceed in accordance with Sub-Clause 3.5 [Determinations] to agree or determine these proportions. The provisions of this paragraph shall only apply

to the daily rate of delay damages under Sub-Clause 8.7 [Delay Damages] and shall not affect the maximum amount of these damages.

103 Interference with Tests on Completion

- 103.1 If the Contractor is prevented, for more than 14 days, from carrying out the Tests on Completion by a cause for which the Procuring Entity is responsible, the Procuring Entity shall be deemed to have taken over the Works or Section (as the case may be) on the date when the Tests on Completion would otherwise have been completed.
- 10.3.2 The Architect shall then issue a Taking-Over Certificate accordingly, and the Contractor shall carry out the Tests on Completion as soon as practicable, before the expiry date of the Defects Notification Period. The Architect shall require the Tests on Completion to be carried out by giving 14 days' notice and in accordance with the relevant provisions of the Contract.
- 1033 If the Contractor suffers delay and/or incurs Cost as a result of this delay in carrying out the Tests on Completion, the Contractor shall give notice to the Architect and shall be entitled subject to Sub-Clause 20.1 [Contractor's Claims] to:
 - a) an extension of time for any such delay, if completion is or will be delayed, under Sub-Clause 8.4 [Extension of Time for Completion], and
 - b) payment of any such accrued costs, which shall be included in the Contract Price.
- 103.4 After receiving this notice, the Architect shall proceed in accordance with Sub-Clause 3.5 [Determinations] to agree or determine these matters.

104 Surfaces Requiring Reinstatement

Except as otherwise stated in a Taking-Over Certificate, a certificate for a Section or part of the Works shall not be deemed to certify completion of any ground or other surfaces requiring reinstatement.

11. DEFECTS LIABILITY

11.1 Completion of Outstanding Work and Remedying Defects

- 11.1.1 In order that the Works and Contractor's Documents, and each Section, shall be in the condition required by the Contract (fair wear and tear excepted) by the expiry date of the relevant Defects Notification Period or assoon as practicable thereafter, the Contractor shall:
 - a) complete any work which is outstanding on the date stated in a Taking-Over Certificate, within such reasonable time as is instructed by the Engineer, and
 - b) execute all work required to remedy defects or damage, as may be notified by (or on behalf of) the Procuring Entity on or before the expiry date of the Defects Notification Period for the Works or Section (as the case may be).
- 11.12 If a defect appears or damage occurs, the Contractor shall be notified accordingly by the Engineer.

11.2 Cost of Remedying Defects

- All work referred to in sub-paragraph (b) of Sub-Clause 11.1 [Completion of Outstanding Work and Remedying Defects] shall be executed at the risk and cost of the Contractor, if and to the extent that the work is attributable to:
 - a) Any design for which the Contractor is responsible,
 - b) Plant, Materials or workmanship not being in accordance with the Contract, or
 - c) Failure by the Contractor to comply with any other obligation.
- If and to the extent that such work is attributable to any other cause, the Contractor shall be notified promptly by (or on behalf of) the Procuring Entity, and Sub-Clause 13.3 [Variation Procedure] shall apply.

113 Extension of Defects Notification Period

113.1 The Procuring Entity shall be entitled subject to Sub-Clause 2.5 [Procuring Entity's Claims] to an extension of the Defects Notification Period for the Works or a Section if and to the extent that the Works, Section or a major item of Plant (as the case may be, and after taking over) cannot be used for the purposes for which they

are intended by reason of a defect or by reason of damage attributable to the Contractor. However, a Defects Notification Period shall not be extended by more than two years.

113.2 If delivery and/ or erection of Plant and/ or Materials was suspended under Sub-Clause 8.8 [Suspension of Work] or Sub-Clause 16.1 [Contractor's Entitlement to Suspend Work], the Contractor's obligations under this Clause shall not apply to any defects or damage occurring more than two years after the Defects Notification Period for the Plant and/ or Materials would otherwise have expired.

11A Failure to Remedy Defects

- 114.1 If the Contractor fails to remedy any defect or damage within a reasonable time, a date may be fixed by the Engineer, on or by which the defect or damage is to be remedied. The Contractor shall be given reasonable notice of this date.
- 11.42 If the Contractor fails to remedy the defect or damage by this notified date and this remedial work was to be executed at the cost of the Contractor under Sub-Clause 11.2 [Cost of Remedying Defects], the Procuring Entity may (at his option):
 - (a) Carry out the work itself or by others, in a reasonable manner and at the Contractor's cost, but the Contractor shall have no responsibility for this work; and the Contractor shall subject to Sub-Clause 2.5 [Procuring Entity's Claims] pay to the Procuring Entity the costs reasonably incurred by the Procuring Entity in remedying the defect or damage;
 - (b) Require the Architect to agree or determine a reasonable reduction in the Contract Price in accordance with Sub-Clause 3.5 [Determinations]; or
 - (c) if the defect or damage deprives the Procuring Entity of substantially the whole benefit of the Works or any major part of the Works, terminate the Contract as a whole, or in respect of such major part which cannot be put to the intended use. Without prejudice to any other rights, under the Contractor otherwise, the Procuring Entity shall then be entitled to recover all sums paid for the Works or for such part (as the case may be), plus financing costs and the cost of dismantling the same, clearing the Site and returning Plant and Materials to the Contractor.

115 Removal of Defective Work

If the defector damage cannot be remedied expeditiously on the Site and the Procuring Entity gives consent, the Contractor may remove from the Site for the purposes of repair such items of Plant as are defective or damaged. This consent may require the Contractor to increase the amount of the Performance Security by the full replacement cost of these items, or to provide other appropriate security.

11.6 Further Tests

- 11.6.1 If the work of remedying of any defector damage may affect the performance of the Works, the Architect may require the repetition of any of the tests described in the Contract. The requirement shall be made by notice within 14 days after the defect or damage is remedied.
- These tests shall be carried out in accordance with the terms applicable to the previous tests, except that they shall be carried out at the risk and cost of the Party liable, under Sub-Clause 11.2 [Cost of Remedying Defects], for the cost of the remedial work.

11.7 Right of Access

Until the Completion Certificate has been issued, the Contractor shall have such right of access to the Works as is reasonably required in order to comply with this Clause, except as may be inconsistent with the Procuring Entity's reasonable security restrictions.

118 Contractor to Search

The Contractor shall, if required by the Engineer, search for the cause of any defect on parts of the works that have already accepted, under the direction of the Engineer. Unless the defect is to be remedied at the cost of the Contractor under Sub-Clause 11.2 [Cost of Remedying Defects], the Cost of the search plus profit shall be agreed or determined by the Architect in accordance with Sub-Clause 3.5 [Determinations] and shall be included in the Contract Price.

119 Completion Certificate

11.9.1 Performance of the Contractor's obligations shall not be considered to have been completed until the Architect has issued the Completion Certificate to the Contractor, stating the date on which the Contractor completed

his obligations under the Contract.

- 119.2 The Architect shall issue the Completion Certificate within 30days after the latest of the expiry dates of the Defects Liability Period, or as soon there after as the Contractor has supplied all the Contractor's Documents and completed and tested all the Works, including remedying any defects. A copy of the Completion Certificate shall be issued to the Procuring Entity.
- 11.93 Only the Completion Certificate shall be deemed to constitute acceptance of the Works.

11.10 Unfulfilled Obligations

After the Completion Certificate has been issued, each Party shall remain liable for the fulfilment of any obligation which remains unperformed at that time. For the purposes of determining the nature and extent of unperformed obligations, the Contract shall be deemed to remain in force.

11.11 Clearance of Site

- 11.11.1 Upon receiving the Completion Certificate, the Contractor shall remove any remaining Contractor's Equipment, surplus material, wreckage, rubbish and Temporary Works from the Site.
- 11.11.2 If all these items have not been removed within 30 days after receipt by the Contractor of the Completion Certificate, the Procuring Entity may sell or otherwise dispose of any remaining items. The Procuring Entity shall be entitled to be paid the costs incurred in connection with, or attributable to, such sale or disposal and restoring the Site.
- 11.113 Any balance of the moneys from the sale shall be paid to the Contractor. If these moneys are less than the Procuring Entity's costs, the Contractor shall pay the outstanding balance to the Procuring Entity.

12 MEASUREMENT AN DEVALUATION

12.1 Works to be Measured

- 121.1 The Works shall be measured, and valued for payment, in accordance with this Clause. The Contractor shall show in each application under Sub-Clauses 14.3 [Application for Interim Payment Certificates], 14.10 [Statement on Completion] and 14.11 [Application for Final Payment Certificate] the quantities and other particulars detailing the amounts which he considers to be entitled under the Contract.
- Whenever the Architect requires any part of the Works to be measured, reasonable notice shall be given to the Contractor's Representative, who shall:
 - a) promptly either attend or send another qualified representative to assist the Architect in making the measurement, and
 - b) supply any particulars requested by the Engineer.
- 12.13 If the Contractor fails to attend or send a representative, the measurement made by the Architect shall be accepted as accurate.
- 12.1.4 Except as otherwise stated in the Contract, wherever any Permanent Works are to be measured from records, these shall be prepared by the Engineer. The Contractor shall, as and when requested, attend to examine and agree the records with the Engineer, and shall sign the same when agreed. If the Contractor does not attend, the records shall be accepted as accurate.
- 12.15 If the Contractor examines and disagrees the records, and/ or does not sign them as agreed, then the Contractor shall give notice to the Architect of the respects in which the records are asserted to be inaccurate. After receiving this notice, the Architect shall review the records and either confirm or vary them and certify the payment of the undisputed part. If the Contractor does not so give notice to the Architect within 14 days after being requested to examine the records, they shall be accepted as accurate.

12.2 Method of Measurement

Except as otherwise stated in the Contract:

- a) Measurement shall be made of the net actual quantity of each item of the Permanent Works, and
- b) the method of measurement shall be in accordance with the Bill of Quantities or other applicable Schedules.

123 Evaluation

- Except as otherwise stated in the Contract, the Architect shall proceed in accordance with Sub-Clause 3.5 [Determinations] to agree or determine the value of work done by evaluating each item of work, applying the measurement agreed or determined in accordance with the above Sub-Clauses 12.1 and 12.2 and the appropriate rate or price for the item.
- For each item of work, the appropriate rate or price for the item shall be the rate or price specified for such item in the Contractor, if there is no such item, specified for similar work.
- Any item of work included in the Bill of Quantities for which no rate or price was specified shall be considered as included in other rates and prices in the Bill of Quantities and will not be paid for separately.
- However, for a new item of work, a new rate or price shall be appropriate for such item of work if:
 - a) The work is instructed under Clause 13 [Variations and Adjustments],
 - b) no rate or price is specified in the Contract for this item, and
 - c) no specified rate or price is appropriate because the item of work is not of similar character, or is not executed under similar conditions, as any item in the Contract.
- Each new rate or price shall be derived from any relevant rates or prices in the Contract. If no rates or prices are relevant for the new item of work, it shall be derived from the reasonable Cost of executing such work, prevailing market rates, together with profit, taking account of any other relevant matters.
- 123.6 Until such time as an appropriate rate or price is agreed or determined, the Architect shall determine a provisional rate or price for the purposes of Interim Payment Certificates as soon as the concerned work commences.
- 123.7 Where the contract price is different from the corrected tender price, in order to ensure the contractor is not paid less or more relative to the contract price (*which would be the tender price*), payment valuation certificates and variation orders on omissions and additions valued based on rates in the Bill of Quantities or schedule of rates in the Tender, will be adjusted by a <u>plus or minus</u> percentage. The percentage already worked out during tender evaluation is worked out as follows: (*corrected tender price tender price*)/ *tender price X* 100.

124 Omissions

Whenever the omission of any work forms part (or all) of a Variation, the value of which has not been agreed, if:

- a) The Contractor will incur (or has incurred) cost which, if the work had not been omitted, would have been deemed to be covered by a sum forming part of the Accepted Contract Amount;
- b) The omission of the work will result (or has resulted) in this sum not forming part of the Contract Price; and
- c) this cost is not deemed to be included in the evaluation of any substituted work; then the Contractor shall give notice to the Architect accordingly, with supporting particulars. Upon receiving this notice, the Architect shall proceed in accordance with Sub-Clause 3.5 [Determinations] to agree or determine this cost, which shall be included in the Contract Price.

13 VARIATIONS AND ADJUSTMENTS

13.1 Right to Vary

- 13.1.1 Variations may be initiated by the Architect at any time prior to issuing the Taking-Over Certificate for the Works, either by an instruction or by a request for the Contractor to submit a proposal. No Variation instructed by the Architect under this Clause shall in any way vitiate or in validate the Contract.
- 13.1.2 The Contractor shall execute and be bound by each Variation, unless the Contractor promptly gives notice to the Architect stating (with supporting particulars) that (i) the Contractor cannot readily obtain the Goods required for the Variation, or (ii) such Variation triggers a substantial change in the sequence or progress of the Works. Upon receiving this notice, the Architect shall cancel, confirm or vary the instruction.
- 13.1.3 Each Variation may include:
 - a) changes to the quantities of any item of work included in the Contract (however, such changes do not necessarily constitute a Variation),
 - b) changes to the quality and other characteristics of any item of work,
 - c) changes to the levels, positions and/or dimensions of any part of the Works,

- d) omission of any work unless it is to be carried out by others,
- e) any additional work, Plant, Materials or services necessary for the Permanent Works, including any associated Tests on Completion, boreholes and other testing and exploratory work, or
- f) changes to the sequence or timing of the execution of the Works.
- 13.14 The Contractor shall not make any alteration and/or modification of the Permanent Works, unless and until the Architect instructs after obtaining approval of the Procuring Entity.

132 Variation Order Procedure

- Prior to any Variation Order under Sub-Clause 13.1.4 the Architect shall notify the Contractor of the nature and form of such variation. As soon as possible after having received such notice, the Contractor shall submit to the Engineer:
 - a) A description of work, if any, to be performed and a programme for its execution, and
 - b) the Contractor's proposals for any necessary modifications to the Programme according to Sub-Clause 8.3 or to any of the Contractor's obligations under the Contract, and
 - c) the Contractor's proposals for adjustment to the Contract Price.

Following the receipt of the Contractor's submission the Architect shall, after due consultation with the Employer and the Contractor, decide as soon as possible whether or not the variation shall be carried out. If the Architect decides that the variation shall be carried out, he shall issue a Variation Order clearly identified as such in accordance with the Contractor's submission or as modified by agreement.

If the Architect and the Contractor are unable to agree the adjustment of the Contract Price, the provisions of Sub-Clause 13.2.2 shall apply.

1322 Disagreement on Adjustment of the Contract Price

If the Contractor and the Architecture unable to agree on the adjustment of the Contract Price, the adjustment shall be determined in accordance with the rates specified in the Bills of Quantities or Schedule of Daywork Prices. If the rates contained in the Bills of Quantities or Dayworks Prices are not directly applicable to the specific work in question, suitable rates shall be established by the Architect reflecting the level of pricing in the Dayworks Prices. Where rates are not contained in the said Prices, the amount shall be such as is in all the circumstances reasonable, reflecting a market price. Due account shall be taken of any over-or underrecovery of overheads by the Contractor in consequence of the variation. The Contractor shall also be entitled to be paid:

- a) The cost of any partial execution of the Works rendered useless by any such variation,
- b) The cost of making necessary alterations to Plant already manufactured or in the course of manufactureor of any work done that has to be altered in consequence of such a variation,
- c) any additional costs incurred by the Contractor by the disruption of the progress of the Works as detailed in the Programme, and
- d) the net effect of the Contractor's finance costs, including interest, caused by the variation.

The Architect shall on this basis determine the rates or prices to enable on-account payment to be included in certificates of payment.

1323 Contractor to Proceed

On receipt of a Variation Order, the Contractor shall forth with proceed to carry out the variation and be bound to these Conditions in so doing as if such variation was stated in the Contract. The work shall not be delayed pending the granting of an extension of the Time for Completion or an adjustment to the Contract Price under Sub-Clause 31.3.

133 Value Engineering

- 13.3.1 The Contractor may, at anytime, submit to the Architect written proposal which (in the Contractor's opinion) will, if adopted, (i) accelerate completion, (ii) reduce the cost to the Procuring Entity of executing, maintaining or operating the Works, (iii) improve the efficiency or value to the Procuring Entity of the completed Works, or
 - (iv) otherwise be of benefit to the Procuring Entity.
- 13.3.2 The proposal shall be prepared at the cost of the Contractor and shall include the items listed in Sub-Clause 13.3 [Variation Procedure].

- If a proposal, which is approved by the Engineer, includes a change in the design of part of the Permanent Works, then unless otherwise agreed by both Parties:
 - a) The Contractor shall design this part,
 - b) sub-paragraphs (a) to (d) of Sub-Clause 4.1 [Contractor's General Obligations] shall apply, and
 - c) if this change results in a reduction in the contract value of this part, the Architect shall proceed in accordance with Sub-Clause 3.5 [Determinations] to agree or determine a fee, which shall be included in the Contract Price. This fee shall behalf (50%) of the difference between the following amounts:
 - i) such reduction in contract value, resulting from the change, excluding adjustments under Sub-Clause 13.8 [Adjustments for Changes in Legislation] and Sub-Clause 13.8 [Adjustments for Changes in Cost], and
 - ii) the reduction (if any) in the value to the Procuring Entity of the varied works, taking account of any improvement in quality, anticipated life or operational efficiencies.
- 13.3.4 However, if the amount established in item 13.2.3 (c) (i) is less than amount established in item 13.2.3 (c) (ii), there shall not be a fee. However, if the if the amount established in item 13.2.3 (c) (i) is more than amount established in item 13.2.3 (c) (ii), it shall result in a price variation to the Procuring Entity.

13.4 Variation Procedure for Value Engineering proposal

- 134.1 If the Architect requests a proposal, prior to instructing a Variation, the Contractor shall respond in writing as soon as practicable, either by giving reasons why he cannot comply (if this is the case) or by submitting:
 - a) A description of the proposed work to be performed and a programme for its execution,
 - b) the Contractor's proposal for any necessary modifications to the programme according to Sub-Clause 8.3 [Programme] and to the Time for Completion, and
 - c) the Contractor's proposal for evaluation of the Variation.
- 13.42 The Architect shall, as soon as practicable after receiving such proposal (under Sub-Clause 13.2 [Value Project Engineering] or otherwise), respond with approval, disapproval or comments. The Contractor shall not delay any work whilst awaiting a response.
- Each instruction to execute a Variation, with any requirements for the recording of Costs, shall be issued by the Architect to the Contractor, who shall acknowledge receipt.
- Each Variation shall be evaluated in accordance with Clause 12 [Measurement and Evaluation], unless the Architect instructs or approves otherwise in accordance with this Clause.

13.5 Payment in Applicable Currencies

If the Contract provides for payment of the Contract Price in more than one currency, then whenever an adjustment is agreed, approved or determined as stated above, the amount payable in each of the applicable currencies shall be specified. For this purpose, reference shall be made to the actual or expected currency proportions of the Cost of the varied work, and to the proportions of various currencies specified for payment of the Contract Price.

13.6 Provisional Sums

- Each Provisional Sum shall only be used, in whole or in part, in accordance with the Architect instructions, and the Contract Price shall be adjusted accordingly. The total sum paid to the Contractor shall include only such amounts, for the work, supplies or services to which the Provisional Sum relates, as the Architect shall have instructed. For each Provisional Sum, the Architect May instruct:
 - a) Work to be executed (including Plant, Materials or services to be supplied) by the Contractor and valued under Sub-Clause 13.3 [Variation Procedure]; and/or
 - b) Plant, Materials or services to be purchased by the Contractor, from a nominated Subcontractor (as defined in Clause 5 [Nominated Subcontractors]) or otherwise; and for which there shall be included in the Contract Price:
 - i) The actual amounts paid (or due to be paid) by the Contractor, and
 - ii) a sum for overhead charges and profit, calculated as a percentage of these actual amounts by applying the relevant percentage rate (if any) stated in the appropriate Schedule. If there is no such rate, the percentage rate stated in **the Special Conditions of Contract** shall be applied.
- 13.62 The Contractor shall, when required by the Engineer, produce quotations, invoices, vouchers and accounts or receipts in substantiation.

13.7 Dayworks

- 13.7.1 For work of a minor or incidental nature, the Architect may instruct that a Variation shall be executed on a daywork basis. The work shall then be valued in accordance with the Daywork Schedule included in the Contract, and the following procedure shall apply. If a Daywork Schedule is not included in the Contract, this Sub-Clause shall not apply.
- 13.72 Before ordering Goods for the work, the Contractor shall submit quotations to the Engineer. When applying for payment, the Contractor shall submit invoices, vouchers and accounts or receipts for any Goods.
- 13.7.3 Except for any items for which the Daywork Schedule specifies that payment is not due, the Contractor shall deliver each day to the Architect accurate statements induplicate which shall include the following details of the resources used in executing the previous day's work:
 - a) The names, occupations and time of Contractor's Personnel,
 - b) the identification, type and time of Contractor's Equipment and Temporary Works, and
 - c) the quantities and types of Plant and Materials used.
- 13.7.4 One copy of each statement will, if correct, or when agreed, be signed by the Architect and returned to the Contractor. The Contractor shall then submit priced statements of these resources to the Engineer, prior to their inclusion in the next Statement under Sub-Clause 14.3 [Application for Interim Payment Certificates].

13.8 Adjustments for Changes in Legislation

- 13.8.1 The Contract Price shall be adjusted to take account of any increase or decrease in Cost resulting from a change in the Laws of Kenya (including the introduction of new Laws and the repeal or modification of existing Laws) or in the judicial or official governmental interpretation of such Laws, made after the Base Date, which affect the Contractor in the performance of obligations under the Contract.
- 13.8.2 If the Contractor suffers (or will suffer) delay and/or incurs (or will incur) additional Cost as a result of these changes in the Laws or in such interpretations, made after the Base Date, the Contractor shall give notice to the Architect and shall be entitled subject to Sub-Clause 20.1 [Contractor's Claims] to:
 - a) an extension of time for any such delay, if completion is or will be delayed, under Sub-Clause 8.4 [Extension of Time for Completion], and
 - b) payment of any such Cost, which shall be included in the Contract Price.
- 1383 After receiving this notice, the Architect shall proceed in accordance with Sub-Clause 3.5 [Determinations] to agree or determine these matters.
- Not withstanding the foregoing, the Contractor shall not be entitled to an extension of time if the relevant delay has already been taken into account in the determination of a previous extension of time and such Cost shall not be separately paid if the same shall already have been taken into account in the indexing of any inputs to the table of adjustment data in accordance with the provisions of Sub-Clause 13.8 [Adjustments for Changes in Cost].

13.9 Adjustments for Changes in Cost

- 139.1 In this Sub-Clause, "table of adjustment data" means the completed table of adjustment data for local and foreign currencies included in the Schedules. If there is no such table of adjustment data, this Sub-Clause shall not apply.
- 139.2 If this Sub-Clause applies, the amounts payable to the Contractor shall be adjusted for rises or falls in the cost of labor, Goods and other inputs to the Works, by the addition or deduction of the amounts determined by the formulae prescribed in this Sub-Clause. To the extent that full compensation for any rise or fall in Costs is not covered by the provisions of this or other Clauses, the Accepted Contract Amount shall be deemed to have included a mounts to cover the contingency of other rises and falls in costs.
- 13.9.3 The adjustment to be applied to the amount otherwise payable to the Contractor, as valued in accordance with the appropriate Schedule and certified in Payment Certificates, shall be determined from formulae for each of the currencies in which the Contract Price is payable. No adjustment is to be applied to work valued on the basis of Cost or current prices. The formulae shall be of the following general type:

Price Adjustment Formula

Prices shall be adjusted for fluctuations in the cost of inputs only if **provided for in the SCC.** If so provided, the amounts certified in each payment certificate, before deducting for Advance Payment, shall be adjusted by applying the respective price adjustment factor to the payment amounts due in each currency. A separate formula of the type specified below applies:

P = A + B Im/Io

where:

P is the adjustment factor for the portion of the Contract Price payable.

A and **B** a recoefficients **specified in the SCC**, representing then on adjustable and adjustable portions, respectively, of the Contract Price payable and

I m is the index prevailing at the end of the month being invoiced and **Io**c is the index prevailing 30 days before Bid opening for inputs payable.

NOTE: The sum of the two coefficients A and B should be 1 (one) in the formula for each currency. Normally, both coefficients shall be the same in the formulae for all currencies, since coefficient A, for the non adjustable portion of the payments, is a very approximate figure (usually 0.15) to take account of fixed cost elements or other nonadjustable components. The sum of the adjustments for each currency are added to the Contract Price.

- The cost indices or reference prices stated in the table of adjustment data shall be used. If their source is in doubt, it shall be determined by the Engineer. Forth is purpose, reference shall be made to the values of the indices at stated dates (quoted in the fourth and fifth columns respectively of the table) for the purposes of clarification of the source; although these dates (and thus these values) may not correspond to the base cost indices.
- In cases where the "currency of index" is not the relevant currency of payment, each index shall be converted into the relevant currency of payment at the selling rate, established by the Central Bank of Kenya, of this relevant currency on the above date for which the index is required to be applicable.
- 139.6 Until such time as each current cost index is available, the Architect shall determine a provisional index for the issue of Interim Payment Certificates. When a current cost index is available, the adjustment shall be recalculated accordingly.
- 139.7 If the Contractor fails to complete the Works within the Time for Completion, adjustment of prices there after shall be made using either (i) each index or price applicable on the date 49 days prior to the expiry of the Time for Completion of the Works, or (ii) the current index or price, whichever is more favorable to the Procuring Entity.
- 139.8 The weightings (coefficients) for each of the factors of cost stated in the table(s) of adjustment data shall only be adjusted if they have been rendered unreasonable, unbalanced or in applicable, as a result of Variations.

14 CONTRACT PRICE AND PAYMENT

14.1 The Contract Price

- 14.1.1 Unless otherwise stated in the Special Conditions:
 - a) The value of the payment certificate shall be agreed or determined under Sub-Clause 12.3 [Evaluation] and be subject to adjustments in accordance with the Contract;
 - b) the Contractor shall pay all taxes, duties and fees required to be paid by him under the Contract, and the Contract Price shall not be adjusted for any of these costs except as stated in Sub-Clause 13.7 [Adjustments for Changes in Legislation];
 - c) any quantities which may be set out in the Bill of Quantities or other Schedule are estimated quantities and are not to be taken as the actual and correct quantities:

- i) of the Works which the Contractor is required to execute, or
- ii) for the purposes of Clause12 [Measurement and Evaluation]; and
- d) the Contractor shall submit to the Engineer, within 30 days after the Commencement Date, a proposed breakdown of each lump sum price in the Schedules. The Architect may take account of the break down when preparing Payment Certificates but shall not be bound by it.
- 14.1.2 Notwithstanding the provisions of subparagraph (b), Contractor's Equipment, including essential spare parts there for, imported by the Contractor for the sole purpose of executing the Contract shall not be exempt from the payment of import duties and taxes upon importation.

14.2 Advance Payment

- The Procuring Entity shall make an advance payment, as an interest-free loan for mobilization and cash flow support, when the Contractor submits a guarantee in accordance with this Clause. The total advance payment, the number and timing of instalments (if more than one), and the applicable currencies and proportions, shallbe as stated in the **Special Conditions of Contract.**
- Unless and until the Procuring Entity receives this guarantee, or if the total advance payment is not stated in the Special Conditions of Contract, this Sub-Clause shall not apply.
- The Architect shall deliver to the Procuring Entity and to the Contractor an Interim Payment Certificate for the advance payment or its first instalment after receiving a Statement (under Sub-Clause 14.3 [Application for Interim Payment Certificates]) and after the Procuring Entity receives (i) the Performance Security in accordance with Sub-Clause 4.2 [Performance Security] and (ii) a guarantee in amounts and currencies equal to the advance payment. This guarantee shall be issued by a reputable bank or financial institutions elected by the Contractor and shall be in the form annexed to the Special Conditions or in another form approved by the Procuring Entity.
- The Contractor shall ensure that the guarantee is valid and enforceable until the advance payment has been repaid, but its amount shall be progressively reduced by the amount repaid by the Contractor as indicated in the Payment Certificates. If the terms of the guarantee specify its expiry date, and the advance payment has not been repaid by the date 30 days prior to the expiry date, the Contractor shall extend the validity of the guarantee until the advance payment has been repaid.
- Unless stated otherwise in **the Special Conditions of Contract**, the advance payment shall be repaid through percentage deductions from the interim payments determined by the Architect in accordance with Sub-Clause 14.6 [Issue of Interim Payment Certificates], as follows:
 - a) Deductions shall commence in the next interim Payment Certificate following that in which the total of all certified interim payments (excluding the advance payment and deductions and repayments of retention) exceeds 30 percent (30%) of the Accepted Contract Amount less Provisional Sums; and
 - b) deductions shall be made at the amortization rate stated in the **Special Conditions of Contract** of the amount of each Interim Payment Certificate (excluding the advance payment and deductions for its repayments as well as deductions for retention money) in the currencies and proportions of the advance payment until such time as the advance payment has been repaid; provided that the advance payment shall be completely repaid prior to the time when 90 percent (90%) of the Accepted Contract Amount less Provisional Sums has been certified for payment.
- 14.26 If the advance payment has not been repaid prior to the issue of the Taking-Over Certificate for the Works or prior to termination under Clause 15 [Termination by Procuring Entity], Clause 16 [Suspension and Termination by Contractor] or Clause 19 [Force Majeure] (as the case may be), the whole of the balance then outstanding shall immediately become due and in case of termination under Clause 15 [Termination by Procuring Entity], except for Sub-Clause 14.2.7 [Procuring Entity's Entitlement to Termination for Convenience], payable by the Contractor to the Procuring Entity.

143 Application for Interim Payment Certificates

The Contractor shall submit a Statement (in number of copies indicated in the **Special Conditions of Contract**) to the Architect after the end of each month, in a form approved by the Engineer, showing in detail

the amounts to which the Contractor considers itself to be entitled, together with supporting documents which shall include there portion the progress during this month in accordance with Sub-Clause4.21 [Progress Reports].

- 14.3.2 The Statement shall include the following items, as applicable, which shall be expressed in the various currencies in which the Contract Price is payable, in the sequence listed:
 - a) the estimated contract value of the Works executed and the Contractor's Documents produced up to the end of the month (including Variations but excluding items described in sub-paragraphs (b) to (g) below);
 - b) any amounts to be added and deducted for changes in legislation and changes in cost, in accordance with Sub-Clause 13.7 [Adjustments for Changes in Legislation] and Sub-Clause 13.8 [Adjustments for Changes in Cost];
 - c) any amount to be deducted for retention, calculated by applying the percentage of retention stated in **the Special Conditions of Contract** to the total of the above amounts, until the amount so retained by the Procuring Entity reaches the limit of Retention Money (if any) stated **in the Special Conditions of Contract**;
 - d) any amounts to be added for the advance payment and (if more than one instalment) and to be deducted for its repayments in accordance with Sub-Clause 14.2 [Advance Payment];
 - e) any amounts to be added and deducted for Plant and Materials in accordance with Sub-Clause 14.5 [Plant and Materials intended for the Works];
 - f) any other additions or deductions which may have become due under the Contractor otherwise, including those under Clause 20 [Claims, Disputes and Arbitration]; and
 - g) the deduction of amounts certified in all previous Payment Certificates.

14.4 Schedule of Payments

- 144.1 If the Contract includes a schedule of payments specifying the instalments in which the Contract Price will be paid, then unless otherwise stated in this schedule:
 - a) The instalments quoted in this schedule of payments shall be the estimated contract values for the purposes of sub-paragraph (a) of Sub-Clause 14.3 [Application for Interim Payment Certificates];
 - b) Sub-Clause 14.5 [Plant and Materials intended for the Works] shall not apply; and
 - c) If these instalments are not defined by reference to the actual progress achieved in executing the Works, and if actual progress is found to be less or more than that on which this schedule of payments was based, then the Architect may proceed in accordance with Sub-Clause 3.5 [Determinations] to agree or determine revised instalments, which shall take account of the extent to which progress is less or more than that on which the instalments were previously based.
- 14.4.2 If the Contract does not include a schedule of payments, the Contractor shall submit non-binding estimates of the payments which he expects to become due during each quarterly period. The first estimate shall be submitted within 42 days after the Commencement Date. Revised estimates shall be submitted at quarterly intervals, until the Taking-Over Certificate has been issued for the Works.

145 Plant and Materials intended for the Works

- 145.1 If this Sub-Clause applies, Interim Payment Certificates shall include, under sub-paragraph (e) of Sub-Clause 14.3, (i) an amount for Plant and Materials which have been sent to the Site for incorporation in the Permanent Works, and (ii) a reduction when the contract value of such Plant and Materials is included as part of the Permanent Works under sub-paragraph (a) of Sub-Clause 14.3 [Application for Interim Payment Certificates].
- 1452 If the lists referred to in sub-paragraphs (b)(i) or (c)(i) below are not included in the Schedules, this Sub-Clause shall not apply.
- 1453 The Architect shall determine and certify each addition if the following conditions are satisfied:
 - a) The Contractor has:
 - i) kept satisfactory records (including the orders, receipts, Costs and use of Plant and Materials) which are available for inspection, and
 - (ii) submitted statement of the Cost of acquiring and delivering the Plant and Materials to the Site, supported by satisfactory evidence;

and either:

- b) the relevant Plant and Materials:
 - i) are those listed in the Schedules for payment when shipped,
 - ii) have been shipped to Kenya, enroute to the Site, in accordance with the Contract; and
 - iii) are described in a clean shipped bill of lading or other evidence of shipment, which has been submitted to the Architect together with evidence of payment of freight and insurance, any other documents reasonably required, and a bank guarantee in a form and issued by an entity approved by the Procuring Entity in amounts and currencies equal to the amount due under this Sub-Clause: this guarantee may be in a similar form to the form referred to in Sub-Clause14.2 [Advance Payment] and shall be valid until the Plant and Materials are properly stored on Site and protected against loss, damage or deterioration; or
- c) the relevant Plant and Materials:
 - i) are those listed in the Schedules for payment when delivered to the Site, and
 - ii) have been delivered to and are properly stored on the Site, are protected against loss, damage or deterioration and appear to be in accordance with the Contract.
- 145.4 The additional amount to be certified shall be the equivalent of eighty percent (80%) of the Architect determination of the cost of the Plant and Materials (including delivery to Site), taking account of the documents mentioned in this Sub-Clause and of the contract value of the Plant and Materials.
- The currencies for this additional amount shall be the same as those in which payment will become due when the contract value is included under sub-paragraph (a) of Sub-Clause 14.3 [Application for Interim Payment Certificates]. At that time, the Payment Certificate shall include the applicable reduction which shall be equivalent to, and in the same currencies and proportions as, this additional amount for the relevant Plant and Materials.

14.6 Issue of Interim Payment Certificates

- 14.6.1 No amount will be certified or paid until the Procuring Entity has received and approved the Performance Security. Thereafter, the Architect shall, within 30 days after receiving a Statement and supporting documents, deliver to the Procuring Entity and to the Contractor an Interim Payment Certificate which shall state the amount which the Architect fairly determines to be due, with all supporting particulars for any reduction or withholding made by the Architect on the Statement if any.
- However, prior to issuing the Taking-Over Certificate for the Works, the Architect shall not be bound to issue an Interim Payment Certificate in an amount which would (after retention and other deductions) be less than the minimum amount of Interim Payment Certificates (if any) stated in the Special Conditions of Contract. In this event, the Architect shall give notice to the Contractor accordingly.
- 14.63 An Interim Payment Certificate shall not be withheld for any other reason, although:
 - if anything supplied or work done by the Contractor is not in accordance with the Contract, the cost of rectification or replacement may be withheld until rectification or replacement has been completed; and/or
 - b) if the Contractor was or is failing to perform any work or obligation in accordance with the Contract, and had been so notified by the Engineer, the value of this work or obligation may be withheld until the work or obligation has been performed.
- 4.6.4 The Architect may in any Payment Certificate make any correction or modification that should properly be made to any previous Payment Certificate. A Payment Certificate shall not be deemed to indicate the Architect acceptance, approval, consent or satisfaction.

14.7 Payment

- 14.7.1 The Procuring Entity shall pay to the Contractor:
 - a) The advance payment shall be paid within 60 days after signing of the contract by both parties or within 60 days after receiving the documents in accordance with Sub-Clause 4.2 [Performance Security] and Sub-Clause 14.2 [Advance Payment], which ever is later;
 - b) The amount certified in each Interim Payment Certificate within 60 days after the Architect Issues Interim Payment Certificate; and
 - c) the amount certified in the Final Payment Certificate within 60 days after the Procuring Entity Issues Interim Payment Certificate; or after determination of any disputed amount shown in the Final Statement

in accordance with Sub-Clause 16.2 [Termination by Contractor].

Payment of the amount due in each currency shall be made into the bank account, nominated by the Contractor, in the payment country (forth is currency) specified in the Contract.

148 Delayed Payment

- 14.8.1 If the Contractor does not receive payment in accordance with Sub-Clause 14.7 [Payment], the Contractor shall be entitled to receive financing charges (simple interest) monthly on the amount unpaid during the period of delay. This period shall be deemed to commence on the date for payment specified in Sub-Clause 14.7 [Payment], irrespective (in the case of its sub-paragraph (b) of the date on which any Interim Payment Certificate is issued.
- 14.8.2 These financing charges shall be calculated at the annual rate of three percentage points above the mean rate of the Central Bank in Kenya of the currency of payment, or if not available, the inter bank offered rate, and shall be paid in such currency.
- 14.8.3 The Contractor shall be entitled to this payment without formal notice and certification, and without prejudice to any other right or remedy.

149 Payment of Retention Money

- When the Taking-Over Certificate has been issued for the Works, the first half of the Retention Money shall be certified by the Architect for payment to the Contractor. If a Taking-Over Certificate is issued for a Section or part of the Works, a proportion of the Retention Money shall be certified and paid. This proportion shall behalf (50%) of the proportion calculated by dividing the estimated contract value of the Section or part, by the estimated final Contract Price.
- Promptly after the latest of the expiry dates of the Defects Liability Periods, the outstanding balance of the Retention Money shall be certified by the Architect for payment to the Contractor. If a Taking-Over Certificate was issued for a Section, a proportion of the second half of the Retention Money shall be certified and paid promptly after the expiry date of the Defects Notification Period for the Section. This proportion shall behalf (50%) of the proportion calculated by dividing the estimated contract value of the Section by the estimated final Contract Price.
- However, if any work remains to be executed under Clause 11 [Defects Liability], the Architects hall be entitled to withhold certification of the estimated cost of this work until it has been executed.
- When calculating these proportions, no account shall be taken of any adjustments under Sub-Clause 13.7 [Adjustments for Changes in Legislation] and Sub-Clause 13.8 [Adjustments for Changes in Cost].
- Unless otherwise stated in the Special Conditions, when the Taking-Over Certificate has been issued for the Works and the first half of the Retention Money has been certified for payment by the Engineer, the Contractor shall be entitled to substitute a Retention Money Security guarantee, in the form annexed to the Special Conditions or in another form approved by the Procuring Entity and issued by a reputable bank or financial institution selected by the Contractor, for the second half of the Retention Money.
- The Procuring Entity shall return the Retention Money Security guarantee to the Contractor within 14 days after receiving a copy of the Completion Certificate.

14.10 Statement at Completion

- 14.10.1 Within 84 days after receiving the Taking-Over Certificate for the Works, the Contractor shall submit to the Architect three copies of a Statement at completion with supporting documents, in accordance with Sub-Clause 14.3 [Application for Interim Payment Certificates], showing:
 - a) the value of all work done in accordance with the Contract up to the date stated in the Taking-Over Certificate for the Works,
 - b) any further sums which the Contractor considers to be due, and
 - an estimate of any other amounts which the Contractor considers will become due to him under the Contract. Estimated amounts shall be shown separately in this Statement at completion.

14.102 The Architect shall then certify in accordance with Sub-Clause 14.6 [Issue of Interim Payment Certificates].

14.11 Application for Final Payment Certificate

- 14.11.1 Within 60 days after receiving the Completion Certificate, the Contractor shall submit, to the Engineer, six copies of a draft final statement with supporting documents showing in detail in a form approved by the Engineer:
 - a) The value of all work done in accordance with the Contract, and
 - b) Any further sums which the Contractor considers to be due to him under the Contractor otherwise.
- 14.11.2 If the Architect disagrees with or cannot verify any part of the draft final statement, the Contractor shall submit such further information as the Architect may reasonably require within 30 days from receipt of said draft and shall make such changes in the draft as may be agreed between them. The Contractor shall then prepare and submit to the Architect the final statement as agreed. This agreed statement is referred to in these Conditions as the "Final Statement".
- 14.113 However, if, following discussions between the Architect and the Contractor and any changes to the draft final statement which are agreed, it becomes evident that a dispute exists, the Architect shall deliver to the Procuring Entity (with a copy to the Contractor) an Interim Payment Certificate for the agreed parts of the draft final statement. Thereafter, if the dispute is finally resolved under Sub-Clause 20.4 [Obtaining Dispute Board's Decision] or Sub-Clause 20.5 [Amicable Settlement], the Contractor shall then prepare and submit to the Procuring Entity (with a copy to the Engineer) a Final Statement.

14.12 Discharge

When submitting the Final Statement, the Contractor shall submit a discharge which confirms that the total of the Final Statement represents full and final settlement of all moneys due to the Contractor under or in connection with the Contract. This discharge may state that it becomes effective when the Contractor has received the Performance Security and the outstanding balance of this total, in which event the discharge shall be effective on such date.

14.13 Issue of Final Payment Certificate

- 14.13.1 Within 30days after receiving the Final Statement and discharge in accordance with Sub-Clause 14.11 [Application for Final Payment Certificate] and Sub-Clause 14.12 [Discharge], the Architect shall deliver, to the Procuring Entity and to the Contractor, the Final Payment Certificate which shall state:
 - a) The amount which he fairly determines is finally due, and
 - b) After giving credit to the Procuring Entity for all amounts previously paid by the Procuring Entity and for all sums to which the Procuring Entity is entitled, the balance (if any) due from the Procuring Entity to the Contractor or from the Contractor to the Procuring Entity, as the case may be.
- 14.132 If the Contractor has not applied for a Final Payment Certificate in accordance with Sub-Clause 14.11 [Application for Final Payment Certificate] and Sub-Clause 14.12 [Discharge], the Architect shall request the Contractor to do so. If the Contractor fails to submit an application within a period of 30 days, the Architect shall issue the Final Payment Certificate for such amount as he fairly determines to be due.

14.14 Cessation of Procuring Entity's Liability

- 14.14.1 The Procuring Entity shall not be liable to the Contractor for any matter or thing under or in connection with the Contract or execution of the Works, except to the extent that the Contractor shall have included an amount expressly for it:
 - a) in the Final Statement and also,
 - b) (except for matters or things arising after the issue of the Taking-Over Certificate for the Works) in the Statement at completion described in Sub-Clause 14.10 [Statement at Completion].
- 14.142 However, this Sub-Clause shall not limit the Procuring Entity's liability under his in demnification obligations, or the Procuring Entity's liability in any case of fraud, deliberate default or reckless misconduct by the Procuring Entity.

14.15 Currencies of Payment

The Contract Price shall be paid in the currency or currencies named in the Schedule of Payment Currencies. If more than one currency is so named, payments shall be made as follows:

- a) If the Accepted Contract Amount was expressed in Local Currency only:
 - i) the proportions or amounts of the Local and Foreign Currencies, and the fixed rates of exchange to be used for calculating the payments, shall be as stated in the Schedule of Payment Currencies, except as otherwise agreed by both Parties;
 - ii) payments and deductions under Sub-Clause 13.5 [Provisional Sums] and Sub-Clause 13.7 [Adjustments for Changes in Legislation] shall be made in the applicable currencies and proportions; and
 - iii) other payments and deductions under sub-paragraphs (a) to (d) of Sub-Clause 14.3 [Application for Interim Payment Certificates] shall be made in the currencies and proportions specified in sub-paragraph (a) (i) above;
- b) payment of the damages specified in the Special Conditions of Contract, shall be made in the currencies and proportions specified in the Schedule of Payment Currencies;
- c) other payments to the Procuring Entity by the Contractor shall be made in the currency in which the sum was expended by the Procuring Entity, or in such currency as may be agreed by both Parties;
- d) if any amount payable by the Contractor to the Procuring Entity in a particular currency exceeds the sum payable by the Procuring Entity to the Contractor in that currency, the Procuring Entity may recover the balance of this amount from the sums otherwise payable to the Contractor in other currencies; and
- e) if no rates of exchange are stated in the Schedule of Payment Currencies, they shall be those prevailing on the Base Date and determined by the Central Bank of Kenya.

15 TERMINATION BY PROCURING ENTITY

15.1 Notice to correct any defects or failures

If the Contractor fails to carry out any obligation under the Contract, the Architect may by notice require the Contractor to make good the failure and to remedy it within 30 days.

15.2 Termination by Procuring Entity

- 15.21 The Procuring Entity shall be entitled to terminate the Contract if the Contractor breaches the contract based on following circumstances which shall include but not limited to:
 - a) fails to comply with Sub-Clause 4.2 [Performance Security] or with a notice under Sub-Clause 15.1 [Notice to Correct],
 - b) abandons the Works or otherwise plainly demonstrates the intention not to continue performance of his obligations under the Contract,
 - c) without reasonable excuse fails:
 - i) to proceed with the Works in accordance with Clause 8 [Commencement, Delays and Suspension], or
 - ii) to comply with a notice issued under Sub-Clause 7.5 [Rejection] or Sub-Clause 7.6 [Remedial Work], within 30 days after receiving it,
 - d) subcontracts the major part or whole of the Works or assigns the Contract without the consent of the Procuring Entity,
 - e) becomes bankrupt or insolvent, goes into liquidation, has a receiving or administration order made against him, compounds with his creditors, or carries on business under a receiver, trustee or manager for the benefit of his creditors, or if any act is done or event occurs which (under applicable Laws) has a similar effect to any of these acts or events, or
 - f) gives or offers to give (directly or indirectly) to any person any bribe, gift, gratuity, commission or other thing of value, as an induce mentor reward:
 - i) for doing or for bearing to do any action in relation to the Contract, or
 - ii) for showing or for bearing to show favor or disfavor to any person in relation to the Contract, or
 - iii) if any of the Contractor's Personnel, agents or Subcontractors gives or offers to give (directly or indirectly) to any person any such induce mentor reward as is described in this sub-paragraph (f). However, lawful inducements and rewards to Contractor's Personnel shall not entitle termination, or
 - g) If the contract or repeatedly fails to remedy delivers defective work,

- h) based on reasonable evidence, has engaged in Fraud and Corruption as defined in paragraph 2.2 of the Appendix B to these General Conditions, in competing for or in executing the Contract.
- In any of these events or circumstances, the Procuring Entity may, upon giving 14 days' notice to the Contractor, terminate the Contract and expel the Contractor from the Site. However, in the case of subparagraph (e) or (f) or (g) or (h), the Procuring Entity may by notice terminate the Contract immediately.
- 1523 The Procuring Entity's election to terminate the Contract shall not prejudice any other rights of the Procuring Entity, under the Contractor otherwise.
- The Contractor shall then leave the Site and deliver any required Goods, all Contractor's Documents, and other design documents made by or for him, to the Engineer. However, the Contractor shall use his best efforts to comply immediately with any reasonable instructions included in the notice (i) for the assignment of any subcontract, and (ii) for the protection of life or property or for the safety of the Works.
- After termination, the Procuring Entity may complete the Works and/ or arrange for any other entities to do so. The Procuring Entity and these entities may then use any Goods, Contractor's Documents and other design documents made by or on behalf of the Contractor.
- The Procuring Entity shall then give notice that the Contractor's Equipment and Temporary Works will be released to the Contractor at or near the Site. The Contractor shall promptly arrange their removal, at the risk and cost of the Contractor. However, if by this time the Contractor has failed to make a payment due to the Procuring Entity, these items may be sold by the Procuring Entity in order to recover this payment. Any balance of the proceeds shall then be paid to the Contractor.

153 Valuation at Date of Termination

As soon as practicable after a notice of termination under Sub-Clause 15.2 [Termination by Procuring Entity] has taken effect, the Architect shall proceed in accordance with Sub-Clause 3.5 [Determinations] to agree ordetermine the value of the Works, Goods and Contractor's Documents, and any other sums due to the Contractor for work executed in accordance with the Contract.

15.4 Payment after Termination

After a notice of termination under Sub-Clause 15.2 [Termination by Procuring Entity] has taken effect, the Procuring Entity may:

- a) Proceed in accordance with Sub-Clause 2.5 [Procuring Entity's Claims],
- withhold further payments to the Contractor until the costs of execution, completion and remedying of any defects, damages for delay in completion (if any), and all other costs incurred by the Procuring Entity, have been established, and/or
- c) recover from the Contractor any losses and damages incurred by the Procuring Entity and any extra costs of completing the Works, after allowing for any sum due to the Contractor under Sub-Clause 15.3 [Valuation at Date of Termination]. After recovering any such losses, damages and extra costs, the Procuring Entity shall pay any balance to the Contractor.

155 Procuring Entity's Entitlement to Termination for Convenience

The Procuring Entity shall be entitled to terminate the Contract, at any time at the Procuring Entity's convenience, by giving notice of such termination to the Contractor. The termination shall take effect 30 days after the later of the dates on which the Contractor receives this notice or the Procuring Entity returns the Performance Security. The Procuring Entity shall not terminate the Contract under this Sub-Clause in order to execute the Works itself or to arrange for the Works to be executed by another contractor or to avoid a termination of the Contract by the Contractor under Clause 16.2 [Termination by Contractor]. After this termination, the Contractor shall proceed in accordance with Sub-Clause 16.3 [Cessation of Work and Removal of Contractor's Equipment] and shall be paid in accordance with Sub-Clause 16.4 [Payment on Termination].

15.6 Fraud and Corruption

The Contractor shall ensure compliance with the Kenya Government's Anti-Corruption Laws and its prevailing sanctions.

15.7 Corrupt gifts and payments of commission

- 15.7.1 The Contractor shall not;
 - a) Offer or give or agree to give to any person in the service of the Procuring Entity any gift or consideration of any kind as an inducement or reward for doing or for bearing to door for having done or for borne to do any act in relation to the obtaining or execution of this or any other Contract for the Procuring Entity or for showing or for bearing to show favor or disfavor to any person in relation to this or any other contract for the Procuring Entity.
 - b) Enter into this or any other contract with the Procuring Entity in connection with which commission has been paid or agreed to be paid by him or on his behalf or to his knowledge, unless before the Contract is made particulars of any such commission and of the terms and conditions of any agreement for the payment there of have been disclosed in writing to the Procuring Entity.
- 15.7.2 Any breach of this Condition by the Contractor or by anyone employed by him or acting on his behalf (whether with or without the knowledge of the Contractor) shall be an offence under the provisions of the Public Procurement and Asset Disposal Act (2015) and the Anti-Corruption and Economic Crimes Act (2003) of the Laws of Kenya.

16 SUSPENSION AND TERMINATION BY CONTRACTOR

16.1 Contractor's Entitlement to Suspend Work

- 16.1.1 If the Architect fails to certify in accordance with Sub-Clause 14.6 [Issue of Interim Payment Certificates] or Sub-Clause 14.7 [Payment], or not receiving instructions that would enable the contractor to proceed with the works in accordance with the program, the Contractor may, after giving not less than 30 days' notice to the Procuring Entity, suspend work (or reduce the rate of work) unless and until the Contractor has received the Payment Certificate, reasonable evidence or payment, as the case may be and as described in the notice.
- The Contractor's action shall not prejudice his entitlements to financing charges under Sub-Clause 14.8 [Delayed Payment] and to termination under Sub-Clause 16.2 [Termination by Contractor].
- 16.13 If the Contractor subsequently receives such Payment Certificate, evidence or payment (as described in the relevant Sub-Clause and in the above notice) before giving a notice of termination, the Contractor shall resume normal working as soon as is reasonably practicable.
- 16.14 If the Contractor suffers delay and/or incurs Cost as a result of suspending work (or reducing the rate of work) in accordance with this Sub-Clause, the Contractor shall give notice to the Architect and shall be entitled subject to Sub-Clause 20.1 [Contractor's Claims] to:
 - a) an extension of time for any such delay, if completion is or will be delayed, under Sub-Clause 8.4 [Extension of Time for Completion], and
 - b) payment of any such Cost-plus profit, which shall be included in the Contract Price.
- After receiving this notice, the Architect shall proceed in accordance with Sub-Clause 3.5 [Determinations] to agree or determine these matters.

163 Termination by Contractor

- 163.1 The Contractor shall be entitled to terminate the Contract if:
 - a) the Architect fails, within 60 days after receiving a Statement and supporting documents, to issue the relevant Payment Certificate,
 - b) the Contractor does not receive the amount due under an Interim Payment Certificate within 90 days after the expiry of the time stated in Sub-Clause1 4.7 [Payment] within which payment is to be made (except for deductions in accordance with Sub-Clause 2.5 [Procuring Entity's Claims]),
 - c) the Procuring Entity substantially fails to perform his obligations under the Contract in such manner as to materially and adversely affect the economic balance of the Contract and/or the ability of the Contractor to perform the Contract,
 - d) a prolonged suspension affects the whole of the Works as described in Sub-Clause 8.11 [Prolonged Suspension], or
 - e) the Procuring Entity becomes bankrupt or insolvent, goes into liquidation, has a receiving or administration order made against him, compounds with his creditors, or carries on business under a receiver, trustee or manager for the benefit of his creditors, or if any act is done or event occurs which (under applicable Laws) has a similar effect to any of these acts or events.

- f) the Contractor does not receive the Architect instruction recording the agreement of both Parties on the fulfilment of the conditions for the Commencement of Works under Sub-Clause 8.1 [Commencement of Works].
- In any of these events or circumstances, the Contractor may, upon giving 14 days' notice to the Procuring Entity, terminate the Contract. However, in the case of sub-paragraph (f) or (g), the Contractor may by notice terminate the Contract immediately.
- 1633 The Contractor's election to terminate the Contract shall not prejudice any other rights of the Contractor, under the Contractor otherwise.

164 Cessation of Work and Removal of Contractor's Equipment

After a notice of termination under Sub-Clause 15.5 [Procuring Entity's Entitlement to Termination for Convenience], Sub-Clause 16.2 [Termination by Contractor] or Sub-Clause 19.6 [Optional Termination, Payment and Release] has taken effect, the Contractor shall promptly:

- a) cease all further work, except for such work as may have been instructed by the Architect for the protection of life or property or for the safety of the Works,
- b) hand over Contractor's Documents, Plant, Materials and other work, for which the Contractor has received payment, and
- c) remove all other Goods from the Site, except as necessary for safety, and leave the Site.

165 Payment on Termination

After a notice of termination under Sub-Clause 16.2 [Termination by Contractor] has taken effect, the Procuring Entity shall promptly:

- a) Return the Performance Security to the Contractor,
- b) pay the Contractor in accordance with Sub-Clause 19.6 [Optional Termination, Payment and Release], and
- c) pay to the Contractor the amount of any loss or damage sustained by the Contractor as a result of this termination.

17. RISK AND RESPONSIBILITY

17.1 Indemnities

- 17.1.1 The Contractor shall indemnify and hold harmless the Procuring Entity, the Procuring Entity's Personnel, and their respective agents, against and from all claims, damages, losses and expenses (including legal fees and expenses) in respect of:
 - a) Bodily injury, sickness, disease or death, of any person what so ever arising out of or in the course of or by reason of the Contractor's design (if any), the execution and completion of the Works and the remedying of any defects, unless attributable to any negligence, willful actor breach of the Contract by the Procuring Entity, the Procuring Entity's Personnel, or any of their respective agents, and
 - b) damage to or loss of any property, real or personal (other than the Works), to the extent that such damage or loss arises out of or in the course of or by reason of the Contractor's design (if any), the execution and completion of the Works and the remedying of any defects, unless and to the extent that any such damage or loss is attributable to any negligence, willful act or breach of the Contract by the Procuring Entity, the Procuring Entity's Personnel, their respective agents, or anyone directly or indirectly employed by any of them.
- 17.12 The Procuring Entity shall indemnify and hold harmless the Contractor, the Contractor's Personnel, and their respective agents, against and from all claims, damages, losses and expenses (including legal fees and expenses) in respect of (1) bodily injury, sickness, disease or death, which is attributable to any negligence, willful act or breach of the Contract by the Procuring Entity, the Procuring Entity's Personnel, or any of their respective agents, and (2) the matters for which liability may be excluded from insurance cover, as described in sub-paragraphs (d)(i), (ii) and (iii) of Sub-Clause 18.3 [Insurance Against Injury to Persons and Damage to Property], unless and to the extent that any such damage or loss is attributable to any negligence, willful actor breach of the Contract by the contractor, the contractor's Personnel, their respective agents, or anyone directly or indirectly employed by any of them.

17.2 Contractor's Care of the Works

172.1 The Contractor shall take full responsibility for the care of the Works and Goods from the Commencement

Date until the Taking-Over Certificate is issued (or is deemed to be issued under Sub-Clause 10.1 [Taking Over of the Works and Sections]) for the Works, when responsibility for the care of the Works shall pass to the Procuring Entity. If a Taking-Over Certificate is issued (or is so deemed to be issued) for any Section or part of the Works, responsibility for the care of the Section or part shall then pass to the Procuring Entity.

- After responsibility has accordingly passed to the Procuring Entity, the Contractor shall take responsibility for the care of any work which is outstanding on the date stated in a Taking-Over Certificate, until this outstanding work has been completed.
- If any loss or damage happens to the Works, Goods or Contractor's Documents during the period when the Contractor is responsible for their care, from any cause not listed in Sub-Clause 17.3 [Procuring Entity's Risks], the Contractor shall rectify the loss or damage at the Contractor's risk and cost, so that the Works, Goods and Contractor's Documents conform with the Contract.
- 17.2.4 The Contractor shall be liable for any loss or damage caused by any actions performed by the Contractor after a Taking-Over Certificate has been issued. The Contractor shall also be liable for any loss or damage which occurs after a Taking-Over Certificate has been issued and which arose from a previous event for which the Contractor was liable.

173 Procuring Entity's Risks

The risks referred to in Sub-Clause 17.4 [Consequences of Procuring Entity's Risks] below, in so far as they directly affect the execution of the Works in Kenya, are:

- a) War hostilities (whether war be declared or not),
- b) rebellion, riot, commotion or disorder, terrorism, sabotage by persons other than the Contractor's Personnel,
- c) explosive materials, ionizing gradiation or contamination by radio-activity, except as may be attributable to the Contractor's use of such explosives, radiation or radio-activity,
- d) pressure waves caused by aircraft or other aerial devices traveling at sonic or supersonic speeds,
- e) use or occupation by the Procuring Entity of any part of the Permanent Works, except as may be specified in the Contract,
- f) design of any part of the Works by the Procuring Entity's Personnel or by others for whom the Procuring Entity is responsible, and
- g) any operation of the forces of nature which is Unforeseeable or against which an experienced contractor could not reasonably have been expected to have taken adequate preventive precautions.

17.4 Consequences of Procuring Entity's Risks

- 174.1 If and to the extent that any of the risks listed in Sub-Clause 17.3 above results in loss or damage to the Works, Goods or Contractor's Documents, the Contractor shall promptly give notice to the Architect and shall rectify this loss or damage to the extent required by the Engineer.
- 17.4.2 If the Contractor suffers delay and/ or incurs Cost from rectifying this loss or damage, the Contractor shall give a further notice to the Architect and shall be entitled subject to Sub-Clause 20.1 [Contractor's Claims] to:
- (a) An extension of time for any such delay, if completion is or will be delayed, under Sub-Clause 8.4 [Extension of Time for Completion], and
- (b) Payment of any such Cost, which shall be included in the Contract Price. In the case of sub-paragraphs (e) and (g) of Sub-Clause 17.3 [Procuring Entity's Risks], Accrued Costs shall be payable.
- 17.4.3 After receiving this further notice, the Architect shall proceed in accordance with Sub-Clause 3.5 [Determinations] to agree or determine these matters.

175 Intellectual and Industrial Property Rights

- In this Sub-Clause, "infringement" shall refer to an infringement (or alleged infringement) of any patent, registered design, copyright, trade mark, trade name, trade secret or other intellectual or industrial property right relating to the Works; and "claim" shall refer to a claim (or proceedings pursuing a claim) alleging an infringement.
- Whenever a Party does not give notice to the other Party of any claim within 30 days of receiving the claim, the first Party shall be deemed to have waived any right to indemnity under this Sub-Clause.

- 1753 The Procuring Entity shall indemnify and hold the Contractor harmless against and from any claim alleging an infringement which is or was:
 - a) An un avoidable result of the Contractor's compliance with the Contract, or
 - b) A result of any Works be ingused by the Procuring Entity:
 - i) for a purpose other than that indicated by, or reasonably to be inferred from, the Contract, or
 - ii) in conjunction with anything not supplied by the Contractor, unless such use was disclosed to the Contractor prior to the Base Date or is stated in the Contract.
- 175.4 The Contractor shall indemnify and hold the Procuring Entity harmless again stand from any other claim which arises out of or in relation to (i) the manufacture, use, sale or import of any Goods, or (ii) any design for which the Contractor is responsible.
- If a Party is entitled to be indemnified under this Sub-Clause, the indemnifying Party may (at its cost) conduct negotiations for the settlement of the claim, and any litigation or arbitration which may arise from it. The other Party shall, at the request and cost of the indemnifying Party, assist in contesting the claim. This other Party (and its Personnel) shall not make any admission which might be prejudicial to the indemnifying Party, unless the indemnifying Party failed to take over the conduct of any negotiations, litigation or arbitration upon being requested to do so by such other Party.
- 175.6 For operation and maintenance of any plan to requipment installed, the contractor shall grant a non-exclusive and non-transferable license to the Procuring Entity under the patent, utility models ,or other intellectual rights owned by the contractor or a third party from whom the contract or has received the rights to grant sub-licenses and shall also grant to the Procuring Entity a non-exclusive and non-transferable rights (without the rights to sub-license) to use the know how and other technical information disclosed to the contract or under the contract. Nothing contained here-in shall be construed as transferring ownership of any patent, utility model, trademark, design, copy right, know-how or other intellectual rights from the contractor or any other third party to the Procuring Entity.

17.6 Limitation of Liability

- Neither Party shall be liable to the other Party for loss of use of any works, loss of profit, loss of any contractor for any in director consequential loss or damage which may be suffered by the other Party in connection with the Contract, other than as specifically provided in Sub-Clause 8.7 [Delay Damages]; Sub-Clause 11.2 [Cost of Remedying Defects]; Sub-Clause 15.4 [Payment after Termination]; Sub-Clause 16.4 [Payment on Termination]; Sub-Clause 17.1 [Indemnities]; Sub-Clause 17.4(b) [Consequences of Procuring Entity's Risks] and Sub-Clause 17.5 [Intellectual and Industrial Property Rights].
- The total liability of the Contractor to the Procuring Entity, under or in connection with the Contract other than under Sub-Clause 4.19 [Electricity, Water and Gas], Sub-Clause 4.20 [Procuring Entity's Equipment and Free- Issue Materials], Sub-Clause 17.1 [Indemnities] and Sub-Clause 17.5 [Intellectual and Industrial Property Rights], shall not exceed the sum resulting from the application of a multiplier (less or greater than one) to the Accepted Contract Amount, as stated in **the Special Conditions of Contract**, or (if such multiplier or other sum is not so stated) the Accepted Contract Amount.
- 17.6.3 This Sub-Clause shall not limit liability in any case of fraud, deliberate default or reckless misconduct by the defaulting Party.

17.7 Use of Procuring Entity's Accommodation/Facilities

- 17.7.1 The Contractor shall take full responsibility for the care of the Procuring Entity provided accommodation and facilities, if any, as detailed in the Specification, from the respective dates of hand-over to the Contractor until cessation of occupation (where hand-over or cessation of occupation may take place after the date stated in the Taking-Over Certificate for the Works).
- 17.72 If any loss or damage happens to any of the above items while the Contractor is responsible for their care arising from any cause whatsoever other than those for which the Procuring Entity is liable, the Contractor shall, at his own cost, rectify the loss or damage to the satisfaction of the Engineer.

18 INSURANCE

18.1 General Requirements for Insurances

18.1.1 In this Clause, "insuring Party" means, for each type of insurance, the Party responsible for effecting and maintaining the insurance specified in the relevant Sub-Clause.

- 18.1.2 Wherever the Contractor is the insuring Party, each insurance shall be effected with insurers and in terms approved by the Procuring Entity. These terms shall be consistent with any terms agreed by both Parties before the date of the Letter of Acceptance. This agreement of terms shall take precedence over the provisions of this Clause.
- 18.1.3 Wherever the Procuring Entity is the insuring Party, each insurance shall be effected with insurers and in terms acceptable to the Contractor. These terms shall be consistent with any terms agreed by both Parties before the date of the Letter of Acceptance. This agreement of terms shall take precedence over the provisions of this Clause.
- 18.14 If a policy is required to indemnify joint insured, the cover shall apply separately to each insured as though a separate policy had been issued for each of the joint insured. If a policy indemnifies additional joint insured, namely in addition to the insured specified in this Clause, (i) the Contractor shall act under the policy on behalf of these additional joint insured except that the Procuring Entity shall act for Procuring Entity's Personnel, (ii) additional joint insured shall not be entitled to receive payments directly from the insurer or to have any other direct dealings with the insurer, and (iii) the insuring Party shall require all additional joint insured to comply with the conditions stipulated in the policy.
- 18.1.5 Each policy insuring against loss or damage shall provide for payments to be made in the currencies required to rectify the loss or damage. Payments received from insurers shall be used for the rectification of the loss or damage.
- **181.6** The relevant insuring Party shall, within the respective periods stated in **the Special Conditions of Contract** (calculated from the Commencement Date), submit to the other Party:
 - a) Evidence that the insurances described in this Clause have been affected, and
 - b) copies of the policies for the insurances described in Sub-Clause 18.2 [Insurance for Works and Contractor's Equipment] and Sub-Clause 18.3 [Insurance against Injury to Persons and Damage to Property].
- 18.1.7 When each premium is paid, the insuring Party shall submit evidence of payment to the other Party. Whenever evidence or policies are submitted, the insuring Party shall also give notice to the Engineer.
- 18.1.8 Each Party shall comply with the conditions stipulated in each of the insurance policies. The insuring Party shall keep the insurers informed of any relevant changes to the execution of the Works and ensure that insurance is maintained in accordance with this Clause.
- 18.19 Neither Party shall make any material alteration to the terms of any insurance without the prior approval of the other Party. If an insurer makes (or at tempts to make) any alteration, the Party first notified by the insurer shall promptly give notice to the other Party.
- 18.1.10 If the insuring Party fails to effect and keep in force any of the insurances it is required to effect and maintain under the Contractor fails to provide satisfactory evidence and copies of policies in accordance with this Sub- Clause, the other Party may (at its option and without prejudice to any other right or remedy) effect insurance for the relevant coverage and pay the premiums due. The insuring Party shall pay the amount of these premiums to the other Party, and the Contract Price shall be adjusted accordingly.
- 18.1.11 Nothing in this Clause limits the obligations, liabilities or responsibilities of the Contractor or the Procuring Entity, under the other terms of the Contractor otherwise. Any amounts not insured or not recovered from the insurers shall be borne by the Contractor and/or the Procuring Entity.
- 18.1.12 Procuring Entity in accordance with these obligations, liabilities or responsibilities. However, if the insuring Party fails to effect and keep in force an insurance which is available and which it is required to effect and maintain under the Contract, and the other Party neither approves the omission nor effects insurance for the coverage relevant to this default, any moneys which should have been recoverable under this insurance shall be paid by the insuring Party.
- 18.1.13 Payments by one Party to the other Party shall be subject to Sub-Clause 2.5 [Procuring Entity's Claims] or Sub-Clause 20.1 [Contractor's Claims], as applicable.
- 18.1.14 The Contractor shall be entitled to place all insurance relating to the Contract (including, but not limited to the insurance referred to Clause 18) with insurers from any eligible source country.

182 Insurance for Works and Contractor's Equipment

- The insuring Party shall insure the Works, Plant, Material sand Contractor's Documents for not less than the full reinstatement cost including the costs of demolition, removal of debris and professional fees and profit. This insurance shall be effective from the date by which the evidence is to be submitted under sub-paragraph (a) of Sub-Clause 18.1 [General Requirements for Insurances], until the date of issue of the Taking-Over Certificate for the Works.
- 1822 The insuring Party shall maintain this insurance to provide cover until the date of issue of the Performance Certificate, for loss or damage for which the Contractor is liable arising from a cause occurring prior to the issue of the Taking-Over Certificate, and for loss or damage caused by the Contractor in the course of any other operations (including those under Clause 11 [Defects Liability]).
- The insuring Party shall insure the Contractor's Equipment for not less than the full replacement value, including delivery to Site. For each item of Contractor's Equipment, the insurance shall be effective while it is being transported to the Site and until it is no longer required as Contractor's Equipment.
- 1824 Unless otherwise stated in the Special Conditions, insurances under this Sub-Clause:
 - a) Shall be effected and maintained by the Contractor as insuring Party,
 - b) shall be in the joint names of the Parties, who shall be jointly entitled to receive payments from the insurers, payments being held or allocated to the Party actually bearing the costs of rectifying the loss or damage,
 - c) shall cover all loss and damage from any cause not listed in Sub-Clause 17.3 [Procuring Entity's Risks],
 - d) shall also cover, to the extent specifically required in the tendering documents of the Contract, loss or damage to a part of the Works which is attributable to the use or occupation by the Procuring Entity of another part of the Works, and loss or damage from the risks listed in sub-paragraphs (c), (g) and (h)of Sub-Clause 17.3 [Procuring Entity's Risks], excluding (in each case) risks which are not insurable at commercially reasonable terms, with deductibles per occurrence of not more than the amount stated in the Special Conditions of Contract (if an amount is not so stated, this sub-paragraph (d) shall not apply), and
 - e) may however exclude loss of, damage to, and reinstatement of:
 - i) a part of the Works which is in a defective condition due to a defect in its design, materials or workmanship (but cover shall include any other parts which are lost or damaged as a direct result of this defective condition and not as described in sub-paragraph (ii) below),
 - ii) apart of the Works which is lost or damaged in order to reinstate any other part of the Works if this other part is in a defective condition due to a defect in its design, materials or workmanship,
 - iii) apart of the Works which has been taken over by the Procuring Entity, except to the extent that the Contractor is liable for the loss or damage, and
 - iv) Goods while they are not in Kenya, subject to Sub-Clause 14.5 [Plant and Materials intended for the Works].
- If, more than one year after the Base Date, the cover described in sub-paragraph (d) above ceases to be available at commercially reasonable terms, the Contractor shall (as insuring Party) give notice to the Procuring Entity, with supporting particulars. The Procuring Entity shall then (i) be entitled subject to Sub-Clause 2.5 [Procuring Entity's Claims] to payment of an amount equivalent to such commercially reasonable terms as the Contractor should have expected to have paid for such cover, and (ii) be deemed, unless he obtains the cover at commercially reasonable terms, to have approved the omission under Sub-Clause 18.1 [General Requirements for Insurances].

183 Insurance against Injury to Persons and Damage to Property

- 183.1 The insuring Party shall insure against each Party's liability for any loss, damage, death or bodily injury which may occur to any physical property (except things insured under Sub-Clause 18.2 [Insurance for Works and Contractor's Equipment]) or to any person (except persons insured under Sub-Clause 18.4 [Insurance for Contractor's Personnel]), which may arise out of the Contractor's performance of the Contract and occurring before the issue of the Performance Certificate.
- This insurance shall be for a limit per occurrence of not less than the amount stated in **the Special Conditions of Contract**, with no limit on the number of occurrences. If an amount is not stated in the **Special Conditions of Contract**, this Sub-Clause shall not apply.
- 1833 Unless otherwise stated in the Special Conditions, the insurances specified in this Sub-Clause:
 - a) Shall be effected and maintained by the Contractor as insuring Party,

- b) shall be in the joint names of the Parties,
- c) shall be extended to cover liability for all loss and damage to the Procuring Entity's property (except things insured under Sub-Clause 18.2) arising out of the Contractor's performance of the Contract, and
- d) may however exclude liability to the extent that it arises from:
 - i) the Procuring Entity's right to have the Permanent Works executed on, over, under, in or
 - ii) through any land, and to occupy this land for the Permanent Works,
 - iii) damage which is an unavoidable result of the Contractor's obligations to execute the
 - iv) Works and remedy any defects, and
 - v) a cause listed in Sub-Clause 17.3 [Procuring Entity's Risks], except to the extent that cover is available at commercially reasonable terms.

184 Insurance for Contractor's Personnel

- 184.1 The Contractor shall effect and maintain insurance against liability for claims, damages, losses and expenses (including legal fees and expenses) arising from injury, sickness, disease or death of any person employed by the Contractor or any other of the Contractor's Personnel.
- The insurance shall cover the Procuring Entity and the Architect against liability for claims, damages, losses and expenses (including legal fees and expenses) arising from injury, sickness, disease or death of any person employed by the Contractor or any other of the Contractor's Personnel, except that this insurance may excludelosses and claims to the extent that they arise from any act or neglect of the Procuring Entity or of the Procuring Entity's Personnel.
- 18.4.3 The insurance shall be maintained in full force and effect during the whole time that these personnel are assisting in the execution of the Works. For a Subcontractor's employees, the insurance may be effected by the Subcontractor, but the Contractor shall be responsible for compliance with this Clause.

19. FORCE MAJEURE

19.1 Definition of Force Majeure

- 19.1.1 In this Clause, "Force Majeure" means an exceptional event or circumstance:
 - a) Which is beyond a Party's control,
 - b) Which such Party could not reasonably have provided against before entering into the Contract,
 - c) which, having arisen, such Party could not reasonably have avoided or over come, and
 - d) which is not substantially attributable to the other Party.
- 19.12 Force Majeure may include, but is not limited to, exceptional events or circumstances of the kind listed below, so long as conditions (a) to (d) above are satisfied:
 - a) war, hostilities (whether war be declared or not), invasion, act of foreign enemies,
 - b) rebellion, terrorism, sabotage by persons other than the Contractor's Personnel, revolution, insurrection, military or usurped power, or civil war,
 - c) riot, commotion, disorder, strike or lock out by persons other than the Contractor's Personnel,
 - d) munitions of war, explosive materials, ionizing radiation or contamination by radio-activity, except as may be attributable to the Contractor's use of such munitions, explosives, radiation or radio-activity, and
 - e) natural catastrophes such as earthquake, hurricane, typhoon or volcanic activity.

19.2 Notice of Force Majeure

- If a Party is or will be prevented from performing its substantial obligations under the Contract by Force Majeure, then it shall give notice to the other Party of the event or circumstances constituting the Force Majeure and shall specify the obligations, the performance of which is or will be prevented. The notice shall be given within 14 days after the Party became aware, or should have become aware, of the relevant event or circumstance constituting Force Majeure.
- 1922 The Party shall, having given notice, be excused performance of its obligations for so long as such Force Majeure prevents it from performing them.
- Not withstanding any other provision of this Clause, Force Majeure shall not apply to obligations of either Party to make payments to the other Party under the Contract.

193 Duty to Minimize Delay

Each Party shall at all times use all reasonable endeavors to minimize any delay in the performance of the Contract as a result of Force Majeure. A Party shall give notice to the other Party when it ceases to be affected

by the Force Majeure.

19.4 Consequences of Force Majeure

- 194.1 If the Contractor is prevented from performing his substantial obligations under the Contract by Force Majeure of which notice has been given under Sub-Clause 19.2 [Notice of Force Majeure], and suffers delay and/ or incurs Cost by reason of such Force Majeure, the Contractor shall be entitled subject to Sub-Clause 20.1 [Contractor's Claims] to:
 - a) an extension of time for any such delay, if completion is or will be delayed, under Sub-Clause 8.4 [Extension of Time for Completion], and
 - b) if the event or circumstance is of the kind described in sub-paragraphs (i) to (iv) of Sub-Clause 19.1 [Definition of Force Majeure] and, in sub-paragraphs (ii) to (iv), occurs in Kenya, payment of any such Cost, including the costs of rectifying or replacing the Works and/or Goods damaged or destroyed by Force Majeure, to the extent they are not indemnified through the insurance policy referred to in Sub-Clause18.2 [Insurance for Works and Contractor's Equipment].
- 19.4.2 After receiving this notice, the Architect shall proceed in accordance with Sub-Clause 3.5 [Determinations] to agree or determine these matters.

195 Force Majeure Affecting Subcontractor

If any Subcontractor is entitled under any contract or agreement relating to the Works to relief from force majeure on terms additional to or broader than those specified in this Clause, such additional or broader force majeure events or circumstances shall not excuse the Contractor's non-performance or entitle him to relief under this Clause.

19.6 Optional Termination, Payment and Release

- If the execution of substantially all the Works in progress is prevented for a continuous period of 84 days by reason of Force Majeure of which notice has been given under Sub-Clause 19.2 [Notice of Force Majeure], or for multiple periods which total more than 140 days due to the same notified Force Majeure, then either Party may give to the other Party a notice of termination of the Contract. In this event, the termination shall take effect 7 days after the notice is given, and the Contractor shall proceed in accordance with Sub-Clause 16.3 [Cessation of Work and Removal of Contractor's Equipment].
- 19.62 Upon such termination, the Architect shall determine the value of the work done and issue a Payment Certificate which shall include:
 - a) theamountspayableforanyworkcarriedoutforwhichapriceisstatedintheContract;
 - b) the Cost of Plant and Materials ordered for the Works which have been delivered to the Contractor, or of which the Contractor is liable to accept delivery: this Plant and Materials shall become the property of (and be at the risk of) the Procuring Entity when paid for by the Procuring Entity, and the Contractor shall place the same at the Procuring Entity's disposal;
 - c) other Cost or liabilities which in the circumstances were reasonably and necessarily incurred by the Contractor in the expectation of completing the Works;
 - d) the Cost of removal of Temporary Works and Contractor's Equipment from the Site and the return of these items to the Contractor's works in his country (or to any other destination at no greater cost); and
 - e) the Cost of repatriation of the Contractor's staff and lab or employed wholly in connection with the Works at the date of termination.

19.7 Release from Performance

Not withstanding any other provision of this Clause, if any event or circumstance outside the control of the Parties (including, but not limited to, Force Majeure) arises which makes it impossible or unlawful for either or both Parties to fulfil its or their contractual obligations or which, under the law governing the Contract, entitles the Parties to be released from further performance of the Contract, then upon notice by either Party to the other Party of such event or circumstance:

- a) The Parties shall be discharged from further performance, without prejudice to the rights of either Party in respect of any previous breach of the Contract, and
- b) The sum payable by the Procuring Entity to the Contractor shall be the same as would have been payable under Sub-Clause 19.6 [Optional Termination, Payment and Release] if the Contract had been terminated under Sub-Clause 19.6.

20. SETTLEMENT OF CLAIMS AND DISPUTES

20.1 Contractor's Claims

- 20.1.1 If the Contractor considers itself to be entitled to any extension of the Time for Completion and/or any additional payment, under any Clause of these Conditions or otherwise in connection with the Contract, the Contractor shall give Notice to the Engineer, describing the event or circumstance giving rise to the claim. The notice shall be given as soon as practicable, and not later than 30 days after the Contractor became aware, or should have become aware, of the event or circumstance.
- 20.1.2 If the Contractor fails to give notice of a claim within such period of 30 days, the Time for Completion shall not be extended, the Contractor shall not be entitled to additional payment, and the Procuring Entity shall be discharged from all liability in connection with the claim. Otherwise, the following provisions of this Sub-Clause shall apply.
- 20.1.3 The Contractor shall also submit any other notices which are required by the Contract, and supporting particulars for the claim, all as relevant to such event or circumstance.
- 20.1.4 The Contractor shall keep such contemporary records as may be necessary to substantiate any claim, either on the Site or at an other location acceptable to the Engineer. Without admitting the Procuring Entity's liability, the Architect may, after receiving any notice under this Sub-Clause, monitor the record-keeping and/ or instruct the Contractor to keep further contemporary records. The Contractor shall permit the Architect to inspect all these records and shall (if instructed) submit copies to the Engineer.
- 20.15 Within 42days after the Contractor became aware (or should have become aware) of the event or circumstance giving rise to the claim, or within such other period as may be proposed by the Contractor and approved by the Engineer, the Contractor shall send to the Architect fully detailed claim which includes full supporting particulars of the basis of the claim and of the extension of time and/ or additional payment claimed. If the event or circumstance giving rise to the claim has a continuing effect:
 - a) This fully detailed claim shall be considered as interim;
 - b) The Contractor shall send further interim claims at monthly intervals, giving the accumulated delay and/or amount claimed, and such further particulars as the Architect may reasonably require; and
 - c) The Contractor shall send a final claim within 30 days after the end of the effects resulting from the event or circumstance, or within such other period as may be proposed by the Contractor and approvedby the Engineer.
- 20.1.6 Within 42 days after receiving a Notice of a claim or any further particulars supporting a previous claim, or within such other period as may be proposed by the Architect and approved by the Contractor, the Architect shall respond with approval, or with disapproval and detailed comments. He may also request any necessary further particulars but shall nevertheless give his response on the principles of the claim within the above defined time period.
- 20.1.7 Within the above defined period of 42 days, the Architect shall proceed in accordance with Sub-Clause 3.5 [Determinations] to agree or determine (i) the extension (if any) of the Time for Completion (before or after its expiry) in accordance with Sub-Clause 8.4 [Extension of Time for Completion], and/or (ii) the additional payment (if any) to which the Contractor is entitled under the Contract.
- 20.1.8 Each Payment Certificate shall include such additional payment for any claim as has been reasonably substantiated as due under the relevant provision of the Contract. Unless and until the particulars supplied are sufficient to substantiate the whole of the claim, the Contractor shall only be entitled to payment for such part of the claim as he has been able to substantiate.
- 20.1.9 If the Architect does not respond within the time frame defined in this Clause, either Party may consider that the claim is rejected by the Architect and any of the Parties may refer the dispute for amicable settlement in accordance with Clause 20.3.
- 20.1.10 The requirements of this Sub-Clause are in addition to those of any other Sub-Clause which may apply to a claim. If the Contractor fails to comply with this or another Sub-Clause in relation to any claim, any extension of time and/ or additional payment shall take account of the extent (if any) to which the failure has prevented or prejudiced proper investigation of the claim, unless the claim is excluded under the second paragraph of this Sub-Clause 20.3.

202 Procuring Entity's Claims

- If the Procuring Entity considers itself to be entitled to any payment under any Clause of these Conditions orotherwise in connection with the Contract, and/or to any extension of the Defects Notification Period, the Procuring Entity or the Architect shall give notice and particulars to the Contractor. However, notice is not required for payments due under Sub-Clause 4.19 [Electricity, Water and Gas], under Sub-Clause 4.20 [Procuring Entity's Equipment and Free-Issue Materials], or for other services requested by the Contractor.
- The notice shall be given as soon as practicable and no longer than 30 days after the Procuring Entity became aware, or should have become aware, of the event or circumstances giving rise to the claim. A notice relating to any extension of the Defects Notification Period shall be given before the expiry of such period.
- The particulars shall specify the Clause or other basis of the claim and shall include substantiation of the amount and/or extension to which the Procuring Entity considers itself to be entitled in connection with the Contract. The Architect shall then proceed in accordance with Sub-Clause 3.5 [Determinations] to agree or determine (i) the amount (if any) which the Procuring Entity is entitled to be paid by the Contractor, and/or (ii) the extension (if any) of the Defects Notification Period in accordance with Sub-Clause 11.3 [Extension of Defects Notification Period].
- This amount may be included as a deduction in the Contract Price and Payment Certificates. The Procuring Entity shall only be entitled to set off against or make any deduction from an amount certified in a Payment Certificate, or to otherwise claim against the Contractor, in accordance with this Sub-Clause.

203 Amicable Settlement

Where a notice of a claim has been given, both Parties shall attempt to settle the dispute amicably before the commencement of arbitration. However, unless both Parties agree otherwise, the Party giving a notice of a claim in accordance with Sub-Clause 20.1 above should move to commence arbitration after 60 days from the day on which a notice of a claim was given, even if no attempt at an amicable settlement has been made.

20.4 Matters that may be referred to arbitration

Notwithstanding anything stated herein the following matters may be referred to arbitration before the practical completion of the Works or abandonment of the Works or termination of the Contract by either party:

- a) Whether or not the issue of an instruction by the Architect is empowered by these Conditions.
- b) Whether or not a certificate has been improperly withheld or is not in accordance with these Conditions.
- c) Any dispute arising in respect risks arising from matters referred to in Clause 17.3 and Clause 19.
- e) All other matters shall only be referred to arbitration after the completion or alleged completion of the Works or termination or alleged termination of the Contract, unless the Procuring Entity and the Contractor agree otherwise in writing.

20.5 Arbitration

- 205.1 Any claim or dispute between the Parties arising out of or in connection with the Contract not settled amicably in accordance with Sub-Clause 20.3 shall be finally settled by arbitration.
- No arbitration proceedings shall be commenced on any claim or dispute where notice of a claim or dispute has not been given by the applying party within ninety days of the occurrence or discovery of the matter or issue giving rise to the dispute.
- 2053 Not withstanding the issue of a notice as stated above, the arbitration of such a claim or dispute shall not commence unless an attempt has in the first instance been made by the parties to settle such claim or dispute amicably with or without the assistance of third parties. Proof of such attempt shall be required.
- 2054 The Arbitrator shall, without prejudice to the generality of his powers, have powers to direct such measurements, computations, tests or valuations as may in his opinion be desirable in order to determine the rights of the parties and assess and a ward any sums which ought to have been the subject of or included in any certificate.

- 2055 The Arbitrator shall, without prejudice to the generality of his powers, have powers to open up, review and revise any certificate, opinion, decision, requirement or notice and to determine all matters in dispute which shall be submitted to him in the same manner as if no such certificate, opinion, decision require mentor notice had been given.
- 205.6 The arbitrators shall have full power to open up, review and revise any certificate, determination, instruction, opinion or valuation of the Engineer, relevant to the dispute. Nothing shall disqualify representatives of the Parties and the Architect from being called as a witness and giving evidence before the arbitrators on any matter whatsoever relevant to the dispute.
- 205.7 Neither Party shall be limited in the proceedings before the arbitrators to the evidence, or to the reasons for dissatisfaction given in its Notice of Dissatisfaction.
- 205.7 Arbitration may be commenced prior to or after completion of the Works. The obligations of the Parties, and the Architect shall not be altered by reason of any arbitration being conducted during the progress of the Works.
- 2058 The terms of the remuneration of each or all the members of Arbitration shall be mutually agreed upon by the Parties when agreeing the terms of appointment. Each Party shall be responsible for paying one-half of this remuneration.

20.6 Arbitration with National Contractors

- 20.6.1 If the Contract is with national contractors, arbitration proceedings will be conducted in accordance with the Arbitration Laws of Kenya. In case of any claim or dispute, such claim or dispute shall be notified in writingby either party to the other with a request to submit it to arbitration and to concur in the appointment of an Arbitrator within thirty days of the notice. The dispute shall be referred to the arbitration and final decision of a person to be agreed between the parties. Failing agreement to concur in the appointment of an Arbitrator, the Arbitrator shall be appointed, on the request of the applying party, by the Chairman or Vice Chairman ofany of the following professional institutions;
 - i) Architectural Association of Kenya
 - ii) Institute of Quantity Surveyors of Kenya
 - iii) Association of Consulting Engineers of Kenya
 - iv) Chartered Institute of Arbitrators (Kenya Branch)
 - v) Institution of Engineers of Kenya
- 20.62 The institution written to first by the aggrieved party shall take precedence over all other institutions.

20.7 Arbitration with Foreign Contractors

- 207.1 Arbitration with foreign contractors shall be conducted in accordance with the arbitration rules of the United Nations Commission on International Trade Law (UNCITRAL); or with proceedings administered by the International Chamber of Commerce (ICC) and conducted under the ICC Rules of Arbitration; by one or more arbitrators appointed in accordance with said arbitration rules.
- The place of arbitration shall be a location specified in the SCC; and the arbitration shall be conducted in the language for communications defined in Sub-Clause1.4 [Law and Language].

208 Alternative Arbitration Proceedings

Alternatively, the Parties may refer the matter to the Nairobi Centre for International Arbitration (NCIA) which offers a neutral venue for the conduct of national and international arbitration with commitment to providing institutional support to the arbitral process.

209 Failure to Comply with Arbitrator's Decision

- 209.1 The award of such Arbitrator shall be final and binding up on the parties.
- In the event that a Party fails to comply with a final and binding Arbitrator's decision, then the other Party may, without prejudice to any other rights it may have, refer the matter to a competent court of law.

20.10 Contract operations to continue

Notwithstanding any reference to arbitration herein,

- 1.1.1 the parties shall continue to perform their respective obligations under the Contract unless they otherwise agree; and
- 1.12 the Procuring Entity shall pay the Contractor any monies due the Contractor.

Section IX - Special Conditions of Contract

The following Special Conditions shall supplement the GCC. Whenever there is a conflict, the provisions here in shall prevail over those in the GCC.

Conditions	Conditions Sub- Clause Data	
		Contract Data
Procuring Entity's name and address Name and Reference No. of the Contract	Heading Heading and 1.1	State Department For MSME Development P.O.Box 30547-00100 Nairobi W.P.ITEM NO. D1184 NB/NB/2201 JOB NO. 11108A
Engineers Name and address Contractor's Representative's name Key Personnel names	Heading and 3.1.1 4.3.1 16.9.1	The Works Secretary, State Department for Public Works of P.O.Box 30734-00100 To be agreed with the Engineer To be agreed with the Engineer
Time for Completion	1.1.	days (16 weeks)
Defects Notification Period Sections Electronic transmission systems Time for the Parties entering into a	1.1 1.1 1.3 1.6	days (26 weeks) Not applicable Within 30days
Contract Agreement Commencement Date Time for access to the Site	8.1.1	No later than the Commencement Date, and not later than7days after Commencement Date
Architect Duties and Authority	3.1.6 (b) (ii)	Variations resulting in an increase of the Accepted Contract Amount in excess of <u>0</u> % shall require approval of the Procuring Entity.
Performance Security	4.2.1	The performance security will be in the form of a "performance bond" in the amount(s) of 5 percent of the Accepted Contract Amount and in the same currency(ies) of the Accepted Contract Amount.
Normal working hours	6.5	To be agreed with the Engineer
Delay damages for the Works Maximum amount of delay	8.7 & 14.15(b) 8.7.1	5_% of the Contract Price per day.
damages Provisional Sums	13.6. (b)(ii)	As determined by the Engineer]
Adjustments for Changes in Cost	13.9	% Not applicable
Total advance payment Repayment amortization rate of advance payment	14.2.1 14.2.5 (b)	Not applicable Not applicable
Percentage of Retention	14.3.2 (c)	10%
Limit of Retention Money	14.3.2 (c)	10_% of the Accepted Contract Amount
Plant and Materials	14.5.3(b)(i)	If Sub-Clause 14.5 applies: Plant and Materials for payment Free on Board
	14.5.3(c)(i)	Plant and Materials for payment when delivered to the Site <i>Plant and materials to be incorporated into permanent works</i>

Conditions	Sub- Clause	Data
Minimum Amount of Interim Payment Certificates	14.6.2	Not applicable
Publishing source of commercial interest rates for financial charges in case of delayed payment	14.8	Central Bank of Kenya
Maximum total liability of the Contractor to the Procuring Entity	17.6.2	As per applicable laws
Periods for submission of insurance:	18.1.6	
a. evidence of insurance.b. relevant policies		14days 14days
Maximum amount of deductibles for insurance of the Procuring Entity's risks	18.2.4 (d)	As per applicable laws
Minimum amount of third-party insurance	18.3.2	As per applicable laws
The place of arbitration	20.7.2	Nairobi County, Kenya

SECTION X - CONTRACT FORMS

FORM No. 1 - NOTIFICATION OF INTENTION TO AWARD

FORM NO. 2 – REQUEST FOR REVIEW

FORM No. 3-LETTEROF AWARD

FORM No. 4 - CONTRACT AGREEMENT

FORM No. 5 - PERFORMANCE SECURITY [Option 1 - Unconditional Demand Bank Guarantee]

FORM No. 6- PERFORMANCE SECURITY [Option 2– Performance Bond]

FORM No. 7 - ADVANCE PAYMENT SECURITY

FORM No. 8 - RETENTION MONEY SECURITY

FORM No 1: NOTIFICATION OF INTENTION TOAWARD OF CONTRACT

For the attention of Tenderer's Authorized Representative

Name: [insert Authorized Representative's name]

This Notification of Award shall be sent to each Tenderer that submitted a Tender and was not successful. Send this Notification to the Tenderer's Authorized Representative named in the Tender Information Form on the format below.

FORMAT

i)

	ii)	Address: [insert Authorized Representative's Address]
	iii)	Telephone: [insert Authorized Representative's telephone/fax numbers]
	iv)	Email Address: [insert Authorized Representative's email address]
		PORTANT: insert the date that this Notification is transmitted to Tenderers. The Notification must be sent [I Tenderers simultaneously. This means on the same date and as close to the same time as possible.]
2.	Date	e of transmission: [email] on [date] (local time)
	This	Notification is sent by (Name and designation)
3.	Noti	fication of Award
	i)	Procuring Entity: [insert the name of the ProcuringEntity]
	ii)	Project: [insert name ofproject]
	iii)	Contract title: [insert the name of thecontract]
	iv)	ITT No: [insert ITT reference number from ProcurementPlan]
		Notification of Intention to Award (Notification) notifies you of our decision to award the above contract. transmission of this Notification begins the Standstill Period. During the Standstill Period, you may:
4.		uest a debriefing in relation to the evaluation of your tender by submitting a Procurement-related applaint in relation to the decision to award the contracts.
	a)	The successful tenderers
	i)	Name of successful Tender
	ii)	Address of the successful Tender
	iii)	Contract price of the successful Tender Kenya Shillings
		(in words)
		b) The reasons for your tender being unsuccessful are as follows:
		c) Other Tenderers
		nes of all Tenderers that submitted a Tender. If the Tender's price was evaluated include the evaluated price as as the Tender price as read out.

SNo	Name of Tender	Tender Price as read out	Tender's evaluated price (Note a)	One Reason Why Not Evaluated
1				
2				
3				
4				
5				

(Note a) State NE if not evaluated

5. How to request a debriefing

- a) DEADLINE: The dead line to request a debriefing expires at midnight on [insert date] (local time).
- b) You may request a debriefing in relation to the results of the evaluation of your Tender. If you decide to request a debriefing your written request must be made within three (5) Business Days of receipt of this Notification of Intention to Award.
- c) Provide the contract name, reference number, name of the Tenderer, contact details; and address the request for debriefing as follows:
 - i) Attention: [insert full name of person, if applicable]
 - ii) Title/position: [insert title/position]
 - iii) Agency: [insert name of Procuring Entity]
 - iv) Email address: [insert email address]
- d) If your request for a debriefing is received within the 3 Days deadline, we will provide the debriefing within five (3) Business Days of receipt of your request. If we are unable to provide the debriefing within this period, the Standstill Period shall be extended by five (3) Days after the date that the debriefing is provided. If this happens, we will notify you and confirm the date that the extended Standstill Period will end.
- e) The debriefing may be in writing, by phone, video conference call or in person. We shall promptly advise you in writing how the debriefing will take place and confirm the date and time.
- f) If the deadline to request a debriefing has expired, you may still request a debriefing. In this case, we will provide the debriefing as soon as practicable, and normally no later than fifteen (15) Days from the date of publication of the Contract Award Notice.

6. How to make a complaint?

- a) Period: Procurement-related Complaint challenging the decision to award shall be submitted by midnight, [insert date] (local time).
- b) Provide the contract name, reference number, name of the Tenderer, contact details; and address the Procurement-related Complaint as follows:
 - i) Attention: [insert full name of person, if applicable]
 - ii) Title/position: [insert title/position]
 - iii) Agency: [insert name of Procuring Entity]
 - iv) Email address: [insert email address]
- c) At this point in the procurement process, you may submit a Procurement-related Complaint challenging the decision to award the contract. You do not need to have requested, or received, a debriefing before making this complaint. Your complaint must be submitted within the Standstill Period and received by us before the Standstill Period ends.
- d) Further information: For more information refer to the Public Procurement and Disposals Act 2015 and its Regulations available from the Website www.ppra.go.ke.

You should read these documents before preparing and submitting your complaint.

- e) There are four essential requirements:
 - i) You must be an 'interested party'. In this case, that means a Tenderer who submitted a Tender in this tendering process and is the recipient of a Notification of Intention to Award.
 - ii) The complaint can only challenge the decision to award the contract.
 - iii) You must submit the complaint within the period stated above.
 - iv) You must include, in your complaint, all of the information required to support your complaint.

7. Standstill Period

- i) DEADLINE: The Standstill Period is due to end at midnight on [insert date] (local time).
- ii) The Standstill Period lasts ten (14) Days after the date of transmission of this Notification of Intention to Award.
- iii) The Standstill Period may be extended as stated in paragraph Section 5(d) above.

If you have any questions regarding this Notification please do not hesitate to contact us. On behalf of the Procuring Entity:

Signature:
Name:
Title/position:
Telephone:

FORM NO. 2- REQUEST FOR REVIEW

FORM FOR REVIEW (r.203(1))

PUBLIC PROCUREMENT ADMINISTRATIVE REVIEW BOARD
APPLICATION NOOF20
BETWEEN
APPLICANT
AND
RESPONDENT (Procuring Entity)
Request for review of the decision of the
REQUEST FOR REVIEW
I/We,the above named Applicant(s), of address: Physical address
1.
2.
By this memorandum, the Applicant requests the Board for an order/orders that:
1.
2.
SIGNED(Applicant) Dated onday of/20
FOR OFFICIAL USE ONLY Lodged with the Secretary Public Procurement Administrative Review Board on
SIGNED

Board Secretary

FORM NO 3: LETTER OF AWARD

letterhead paper of the Procuring Entity]
[date]
To: [name and address of the Contractor]
This is to notify you that your Tender dated [date] for execution of the [name of the Contract and identification number, as given in the Contract Data] for the Accepted Contract Amount [amount in numbers and words] [name of currency], as corrected and modified in accordance with the Instructions to Tenderers, is here by accepted by
You are requested to furnish the Performance Security within in accordance with the Conditions of Contract, using, for that purpose, one of the Performance Security Forms included in Section VIII, Contract Forms, of the Tender Document.
Authorized Signature:
Name and Title of Signatory:
Name of Procuring Entity:
Attachment: Contract Agreement:

FORM NO 4: CONTRACT AGREEMENT

		GREEMENT made the day of		
		of the one part, and		
"the	Con	tractor"), of the other part:		
exe	cuted	AS the Procuring Entity desires that the Work by the Contractor, and has accepted a Tende and the remedying of any defects there in,	as known as or by the Contractor for the execu	should be tion and completion of these
The	Proc	uring Entity and the Contractor agree as follo	ws:	
1.		is Agreement words and expressions shall hat Contract documents referred to.	ave the same meanings as are resp	pectively assigned to them in
2.		following documents shall be deemed to for eement shall prevail over all other Contract de		part of this Agreement. This
	a)	The Notification of Award		
	b)	the Form of Tender		
	c)	the addenda Nos(if any)		
	d)	the Special Conditions of Contract		
	e)	the General Conditions of Contract;		
	f)	the Specifications		
	g)	the Drawings; and		
	h)	the completed Schedules and any other doc	uments forming part of the contra	ict.
3.	Agre	onsideration of the payments to be made by element, the Contractor here by covenants wi cts therein in conformity in all respects with t	ith the Procuring Entity to execu	
4.	of th	Procuring Entity here by covenants to pay the Works and the remedying of defects there is the provisions of the Contract at the times a	n, the Contract Price or such other	sum as may become payable
		VITNESS where of the parties here to have cas of Kenya on the day, month and year specification.		ed in accordance with the
	Sign	ed and sealed by	(f	for the Procuring Entity)
	Sign	ed and sealed by		_(for the Contractor).

FORM NO. 5 - PERFORMANCE SECURITY

[Op	otion 1 - Unconditional Demand Bank Guarantee]
[Gu	uarantor letterhead]
Ben	neficiary: [insert name and Address of Procuring Entity]
Dat	te:[Insert date of issue]
Gua	arantor: [Insert name and address of place of issue, unless indicated in the letterhead]
1.	We have been informed that (hereinafter called "the
	We have been informed that
2.	Furthermore, we understand that, according to the conditions of the Contract, a performance guarantee is required
3.	At the request of the Contractor, we as Guarantor, here by irrevocably undertake to pay the Beneficiary any sumor sums not exceeding in total an amount of(in words),¹ such sum being payable in the types and proportions of currencies in which the Contract Price is payable, upon receipt by us of the Beneficiary's complying demand supported by the Beneficiary's statement, whether in the demand it self or in a separate signed document accompanying or identifying the demand, stating that the Applicant is in breach of its obligation(s) under the Contract, without the Beneficiary needing to prove or to show grounds for your demand or the sum specified therein.
4.	This guarantee shall expire, no later than the
5.	The Guarantor agrees to a one-time extension of this guarantee for a period not to exceed [six months] [one year], in response to the Beneficiary's written request for such extension, such request to be presented to the Guarantor before the expiry of the guarantee."
	[Name of Authorized Official, signature(s) and seals/stamps]
	Note: All italicized text (including footnotes) is for use in preparing this form and shall be deleted from the final product.

¹The Guarantor shall insert an amount representing the percentage of the Accepted Contract Amount specified in the Letter of Acceptance, less provisional sums, if any, and denominated either in the currency of the Contract or a freely convertible currency acceptable to the Beneficiary.

²Insert the date twenty-eight days after the expected completion date as described in GC Clause 11.9. The Procuring Entity should note that in the event of an extension of this date for completion of the Contract, the Procuring Entity would need to request an extension of this guarantee from the Guarantor. Such request must be in writing and must be made prior to the expiration date established in the guarantee.

FORM No. 6- PERFORMANCE SECURITY

[Option 2–Performance Bond]

[Note: Procuring Entities a readvised to use Performance Security – Unconditional Demand Bank Guarantee in stead of Performance Bond due to difficulties involved in calling Bond holder to action]

[G	uara	antor letterhead or SWIFT id	lentifier code]
Be	nefic	ciary: [insert name and A	ddress of Procuring
En	tity]]	/Date:	
		_[Insert date of issue] PER	FORMANCE
BC	OND	ONo.:	
Gı	ıaraı	ntor: [Insert name and add	ress of place of issue, unless indicated in the letterhead]
1.	Ву	this Bond	as Principal (hereinafter called "the Contractor") and
	type the	nount ofoes and proportions of curre] as Surety (hereinafter called nly bound unto] as Obligee (hereinafter called "the Procuring Entity") in the for the payment of which sum well and truly to be made in the ncies in which the Contract Price is payable, the Contractor and the Surety binders, administrators, successors and assigns, jointly and severally, firmly by these
2.	of_ spe	,20_	entered into a written Agreement with the Procuring Entity dated theday, forin accordance with the documents, plans there to, which to the extent here in provided for, are by reference made part here to as the Contract.
3.	per oth Ent	rform the said Contract (in nerwise, it shall remain in full atity to be, in default under	ition of this Obligation is such that, if the Contractor shall promptly and faithfully cluding any amendments thereto), then this obligation shall be null and void force and effect. Whenever the Contractor shall be, and declared by the Procuring the Contract, the Procuring Entity having performed the Procuring Entity's tety may promptly remedy the default, or shall promptly:
	a)	Complete the Contract in a	accordance with its terms and conditions; or
	b)	the Contract in accordance and the Surety of the low Procuring Entity and massuccession of defaults ur sufficient funds to pay the including other costs and of first paragraph hereof. The	from qualified tenderers for submission to the Procuring Entity for completing with its terms and conditions, and upon determination by the Procuring Entity rest responsive Tenderers, arrange for a Contract between such Tenderer, and a available as work progresses (even though there should be a default or a der the Contract or Contracts of completion arranged under this paragraph a cost of completion less the Balance of the Contract Price; but not exceeding lamages for which the Surety may be liable hereunder, the amount set forth in the term "Balance of the Contract Price," as used in this paragraph, shall mean the rocuring Entity to Contractor under the Contract, less the amount properly paid attractor; or
	c)		he amount required by Procuring Entity to complete the Contract in accordance up to a total not exceeding the amount of this Bond.
4.	The	e Surety shall not be liable f	or a greater sum than the specified penalty of this Bond.
5.	Tak oth	king-Over Certificate. No rig	be instituted before the expiration of one year from the date of the issuing of the ht of action shall accrue on this Bond to or for the use of any person or corporation named here in or the heirs, executors, administrators, successors, and assigns of
6.	thes	ese presents to be sealed with	ractor has here unto set his hand and affixed his seal, and the Surety has caused his corporate seal duly at tested by the signature of his legal representative, this20

SIGNED ON	on behalf of	
By	in the capacity of	
In the presence of		
SIGNED ON	on behalf of	
By	in the capacity of	
In the presence of		

FORM NO. 7 - ADVANCE PAYMENT SECURITY

	Demand Bank Guarantee] Guarantor letterhead]
_	eneficiary:[Insert name and Address of Procuring Entity]
	ate:[Insert date of issue]
	DVANCE PAYMENT GUARANTEE No.: [Insert guarantee reference number]
Gı	uarantor: [Insert name and address of place of issue, unless indicated in the letterhead]
1.	We have been informed that (hereinafter called "the Contractor") has entered into Contract No dated with the Beneficiary, for the execution of (hereinafter called" the Contract").
2.	Furthermore, we understand that, according to the conditions of the Contract, an advance payment in the sum(in words) is to be made against an advance payment guarantee
3.	At the request of the Contractor, we as Guarantor, here by irrevocably undertake to pay the Beneficiary any sum or sums not exceeding in total an amount of
4.	A demand under this guarantee may be presented as from the presentation to the Guarantor of a certificate from the Beneficiary's bank stating that the advance payment referred to above has been credited to the Contractor on its account numberat
5.	The maximum amount of this guarantee shall be progressively reduced by the amount of the advance payment repaid by the Contractor as specified in copies of interim statements or payment certificates which shall be presented to us. This guarantee shall expire, at the latest, upon our receipt of a copy of the interim payment certificate indicating that ninety (90) percent of the Accepted Contract Amount, less provisional sums, has been certified for payment, or on the
6.	The Guarantor agrees to a one-time extension of this guarantee for a period not to exceed [six months] [one year], in response to the Beneficiary's written request for such extension, such request to be presented to the Guarantor before the expiry of the guarantee.
	[Name of Authorized Official, signature(s) and seals/stamps] Note: All italicized text (including footnotes) is for use in preparing this form and shall be deleted from the

¹The Guarantor shall insert an amount representing the amount of the advance payment and denominated either in the currency of the advance paymen tas specified in the Contract.

²Insert the expected expiration date of the Time for Completion. The Procuring Entity should note that in the event of an extension of the time for completion of the Contract, the Procuring Entity would need to request an extension of this guarantee from the Guarantor. Such request must be in writing and must be made prior to the expiration date established in the guarantee.

FORM NO. 8 – RETENTION MONEY SECURITY

[D]	emand Bank Guarantee]
[G	uarantor letterhead]
Be	neficiary:[Insert name and Address of Procuring Entity]
Da	te:[Insert date of issue]
Ad	vance payment guarantee no. [Insert guarantee reference number]
Gt	parantor: [Insert name and address of place of issue, unless indicated in the letterhead]
1.	We have been informed that
2.	Furthermore, we understand that, according to the conditions of the Contract, the Beneficiary retains moneys up to the limit set forth in the Contract ("the Retention Money"), and that when the Taking-Over Certificate has been issued under the Contract and the first half of the Retention Money has been certified for payment, and payment of [insert the second half of the Retention Money] is to be made against a Retention Money guarantee.
3.	At the request of the Contractor, we, as Guarantor, hereby irrevocably undertake to pay the Beneficiary any sum or sums not exceeding in total an amount of <code>[insert amount in figures] ([insert amount in words])^l upon receipt by us of the Beneficiary's complying demand supported by the Beneficiary's statement, whether in the demand itself or in a separate signed document accompanying or identifying the demand, stating that the Contractor is in breach of its obligation(s) under the Contract, without yourneeding to prove or showgrounds for your demand or the sum specified there in.</code>
4.	A demand under this guarantee may be presented as from the presentation to the Guarantor of a certificate from the Beneficiary's bank stating that the second half of the Retention Money as referred to above has been credited to the Contractor on its account numberat
5.	This guarantee shall expire no later than the
6.	The Guarantor agrees to a one-time extension of this guarantee for a period not to exceed [six months] [one year], in response to the Beneficiary's written request for such extension, such request to be presented to the Guarantor before the expiry of the guarantee.
	[Name of Authorized Official, signature(s) and seals/stamps]
	Note: All italicized text (including footnotes) is for use in preparing this form and shall be deleted from the final product.

¹The Guarantor shall insert an amount representing the amount of the second half of the Retention Money.

²Insert a date that is twenty-eight days after the expiry of retention period after the actua lcompletion date of the contract. The Procuring Entity should note that in the event of an extension of this date for completion of the Contract, the Procuring Entity would need to request an extension of this guarantee from the Guarantor. Such request must be in writing and must be made prior to the expiration date established in the guarantee.

FORM NO. 9 BENEFICIAL OWNERSHIP DISCLOSURE FORM

(Amended and issued pursuant to PPRA CIRCULAR No. 02/2022)

INSTRUCTIONS TO TENDERERS: DELETE THIS BOX ONCE YOU HAVE COMPLETED THE FORM

This Beneficial Ownership Disclosure Form ("Form") is to be completed by the successful tenderer pursuant to Regulation 13 (2A) and 13 (6) of the Companies (Beneficial Ownership Information) Regulations, 2020. In case of joint venture, the tenderer must submit a separate Form for each member. The beneficial ownership information to be submitted in this Form shall be current as of the date of its submission.

For the purposes of this Form, a Beneficial Owner of a Tenderer is any natural person who ultimately owns or controls the legal person (tenderer) or arrangements or a natural person on whose behalf a transaction is conducted, and includes those persons who exercise ultimate effective control over a legal person (Tenderer) or arrangement.

Tender Reference No.:	[insert identification no]
Name of the Tender Title/Description:	[insert name of the assignment] to:
[insert comple	te name of Procuring Entity]
In response to the requirement in your notification of additional information on beneficial ownership:	of award dated_[insert date of notification of award] to furnish[select one option as applicable and delete the

I) We here by provide the following beneficial ownership information.

Details of Beneficial ownership

	Details of all Beneficial Owners	% of shares a person holds in the company Directly or indirectly	% of voting rights a person holds in the company	Whether a person directly or indirectly holds a right to appoint or remove a member of the board of directors of the company or an equivalent governing body of the	Whether a person directly or indirectly exercises significant influence or control over the Company (tenderer) (Yes/No)
1.	Full Name National identity card number or Passport number Personal Identification Number (where applicable) Nationality Date of birth [dd/mm/yyyy] Postal address Residential address Telephone number Email address Occupation or profession	Directly	Directly% of voting rights Indirectly% of voting rights	Tenderer (Yes / No) 1. Having the right to appoint a majority of the board of the directors or an equivalent governing body of the Tenderer: YesNo 2. Is this right held directly or indirectly?: Direct	1. Exercises significant influence or control over the Company body of the Company (tenderer) YesNo 2. Is this influence or control exercised directly or indirectly? Direct

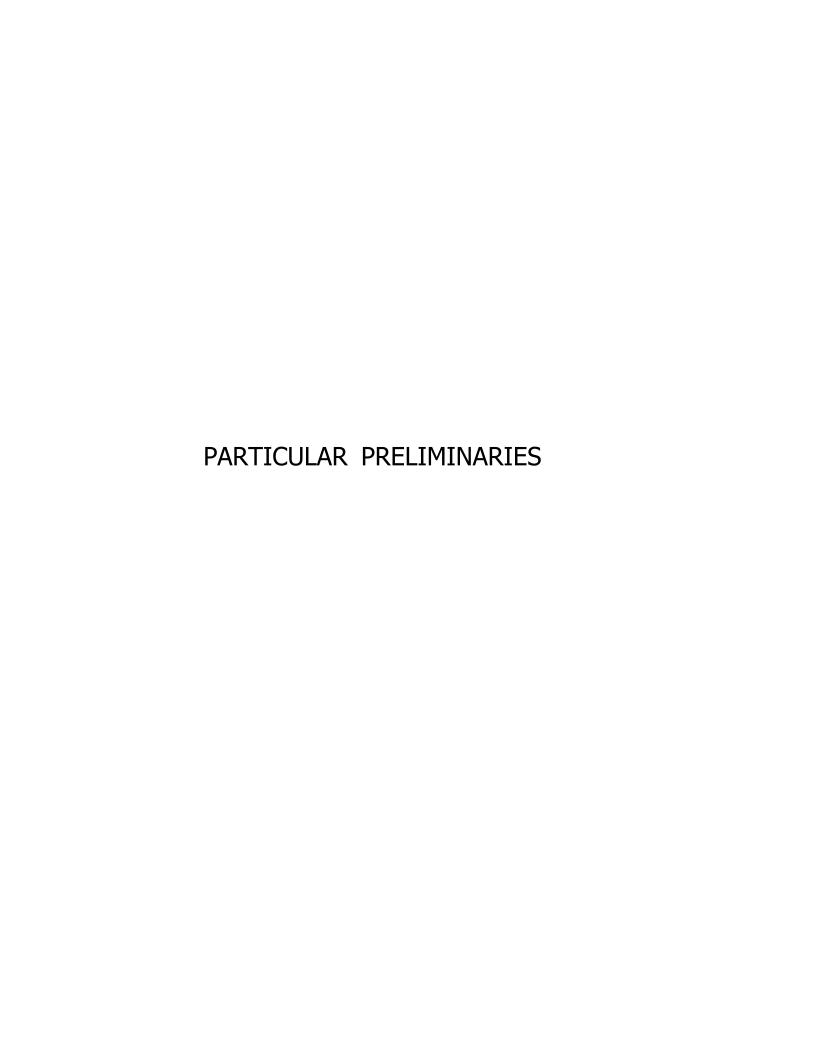
	Details of all Beneficial Owners	% of shares a person holds in the company Directly or indirectly	% of voting rights a person holds in the company	Whether a person directly or indirectly holds a right to appoint or remove a member of the board of directors of the company or an equivalent governing body of the Tenderer (Yes / No)	Whether a person directly or indirectly exercises significant influence or control over the Company (tenderer) (Yes/No)
2.	Full Name National identity card number or	Directly % of shares	Directly% of voting rights	1. Having the right to appoint a majority of the board of the directors or an	1. Exercises significant influence or control over the Company body of
	Passport number Personal Identification Number (where applicable)	Indirectly % of shares	Indirectly % of voting rights	equivalent governing body of the Tenderer: YesNo 2. Is this right held directly or indirectly?:	the Company (tenderer) YesNo 2. Is this influence or control exercised
	Nationality(ies) Date of birth [dd/mm/yyyy] Postal address			Direct	directly or indirectly?
	Residential address Telephone number			Indirect	Indirect
	Email address Occupation or profession				
3.					
e.t .c					

- II) Am fully aware that beneficial ownership information above shall be reported to the Public Procurement Regulatory Authority together with other details in relation to contract awards and shall be maintained in the Government Portal, published and made publicly available pursuant to Regulation 13(5) of the Companies (Beneficial Ownership Information) Regulations, 2020.(Notwithstanding this paragraph Personally Identifiable Information in line with the Data Protection Act shall not be published or made public). Note that Personally Identifiable Information (PII) is defined as any information that can be used to distinguish one person from another and can be used to deanonymize previously anonymous data. This information includes National identity card number or Passport number, Personal Identification Number, Date of birth, Residential address, email address and Telephone number.
- III) In determining who meets the threshold of who a beneficial owner is, the Tenderer must consider a natural person who in relation to the company:
 - (a) holds at least ten percent of the issued shares in the company either directly or indirectly;
 - (b) exercises at least ten percent of the voting rights in the company either directly or indirectly;
 - (c) holds a right, directly or indirectly, to appoint or remove a director of the company; or
 - (d) exercises significant influence or control, directly or indirectly, over the company.
- IV) What is stated to herein above is true to the best of my knowledge, information and belief.

Name of the Tenderer*[insert complete name of the Tenderer]
Name of the person duly authorized to sign the Tender on behalf of the Tenderer: ** [insert complete name of person
duly authorized to sign the Tender]
Designation of the person signing the Tender [insert complete title of the person signing the Tender]
Signature of the person named above[insert signature of person whose name and capacity are shown
above]
Date this [insert date of signing] day of [Insert month], [insert year]

Bidder Official Stamp





ITEM	DESCRIPTION	AMOUNT (Kshs.)
	PARTICULAR PRELIMINARIES	
А	EMPLOYER	
	State Department For MSME Development Ministry of Co-operatives & Micro, Small & Medium Enterprises Development	
	The term "Employer" and "Government" wherever used in the contract document shall be synonymous	
В	LOCATION OF SITE The site of the proposed works is- 12th FLOOR, NSSF BUILDING IN COMMUNITY AREA UPPERHILL The Contractor is advised to visit the site, to familiarize with the nature and position of the site. No claims arising from the Contractor's failure to do so will be entertained.	
С	DESCRIPTION OF THE WORKS The works to be carried out under this contract comprise Partition of offices including demolition of existing wallings and partitons, tileworks, removal of tiles and doors and construction of new partitions and wallling, finishes, new doors and joinery including associated mechanical and electrical works	
D	FORM OF CONTRACT The Form of Contract shall be as stipulated in the Republic of Kenya's Standard Tender Document for Procurement of Building Works & Civil Engineering Works(Revised Edition 2022-(2015)) included herein. Particulars of insertions to be made in the Appendix to the Contract Agreement will be found in the Particular Preliminaries part of these Bills of Quantities	
Е	BID BOND	
	A bid bond shall be required in the amount stated here or in the invitation to tender or advertisement	
	Bid bond shall be from EITHER an insurance or bank.	
F	CLEARING AWAY	
	The Contractor shall remove all temporary works, rubbish, debris and surplus materials from the site as they accumulate and upon completion of the works, remove and clear away all plant, equipment, rubbish, unused materials and stains and leave in a clean and tidy state to the reasonable satisfaction of the Project Manager.	
	The whole of the works shall be delivered up clean, complete and in perfect condition in every respect to the satisfaction of the Project Manager.	
	Total carried to summary	

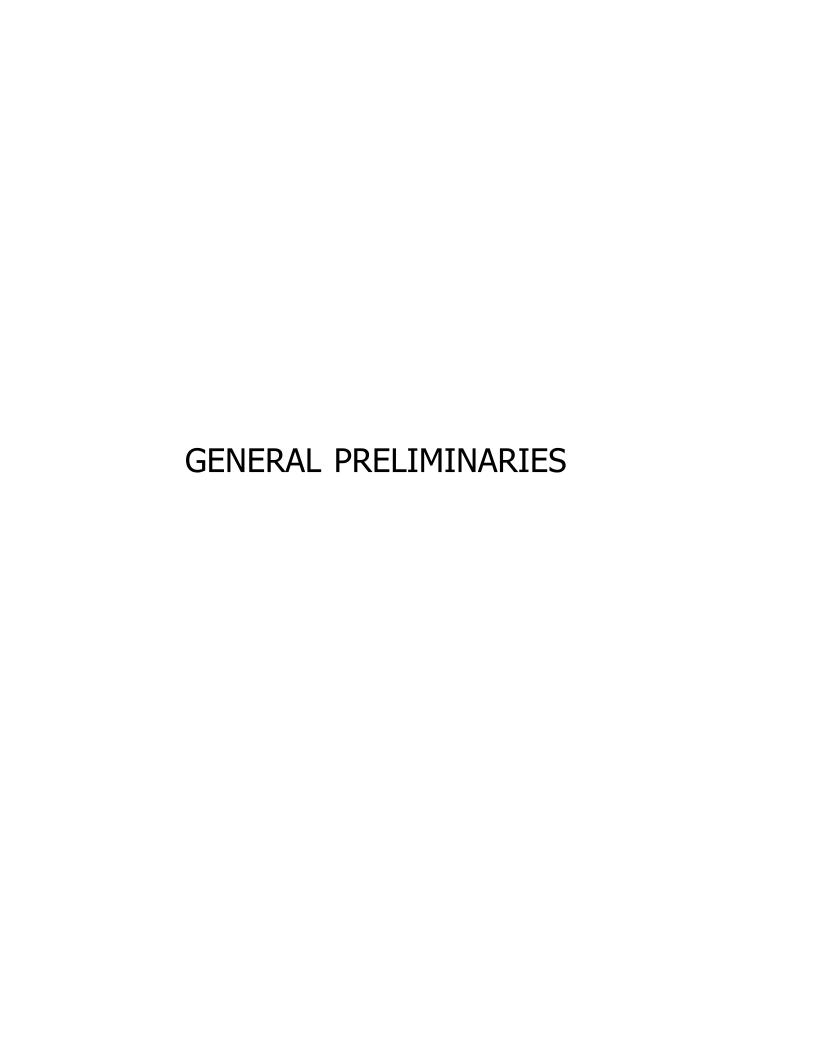
ITEM	DESCRIPTION	AMOUNT (Kshs.)
A	WORKING CONDITIONS These are works to be undertaken in an existing building. The contractor must allow for compliance with all County & Civic Authority laws & regulations	
В	CLAIMS	
	It shall be a condition of this contract that upon it becoming reasonably apparent to the Contractor that he has incurred losses and/or expenses due to any of the contract conditions, or by any other reason whatsoever, he shall present such claim or intent to claim notice to the PROJECT MANAGER within the contract period. No claims shall be entertained upon the expiry of the said contract period.	
С	LABOUR CAMPS	
	The Contractor shall not be allowed to house labour on site. Allow for transporting workers to and from the site during the tenure of the contract.	
D	PRICING RATES The tenderer shall fill in rates and prices for all items of the Works described in the Bill of Quantities.	
	Items for which no rate or price is entered by the tenderer will not be paid for when executed and shall be deemed covered by the other rates and prices in the Bill of Quantities.	
	The tenderer shall include for all costs in executing the whole of the works, including transport, replacing damaged items, fixing, all to comply with the said Conditions of Contract. Prices quoted should be net inclusive of all taxes, must be in Kenya shillings Prices shall remain valid for One Hundred and twenty (120) days from the closing date of tender.	
	The rates and prices quoted by the tenderer shall only be subject to adjustment during the performance of the Contract if provided for in the Appendix to Conditions of Contract and provisions made in the Conditions of Contract.	
E	MATERIALS FROM DEMOLITIONS Any materials arising from demolitions SHALL NOT BE re-used shall become the property of the client unless otherwise advised.	
F	URGENCY OF THE WORKS	
	The Contractor is notified that these "works are urgent" and should be completed within the period stated in these Particular Preliminaries. The Contractor shall allow in his rates for any costs he deems that he/she may incur by having to complete the works within the stipulated contract period.	
	Total samulad to surrous	
	Total carried to summary	-

	D. F. CODYDTYON	AMOUNT ((()
ITEM A	DESCRIPTION PAYMENTS GENERALLY	AMOUNT (Kshs.)
,	The contractor is advised to deliver & concur on his claim for payment with the PM before the following site visit to enable approval of the same by the Acceptance & Approval Committee.	
	The claim shall be prepared in the same format as these bills clearly showing quantities & rates (both work & materials).	
	Both the PM & contractor should be able to locate & identify the items claimed from the main bill.	
	The last contractual claim/invoice for the relevant financial year should reach the PM by 30th May. Latter claims shall not be processed for payment in the current year.	
В	PAYMENT FOR MATERIALS ON SITE	
	All materials for incorporation in the works must be stored on site before payment is effected, unless specifically exempted by the Project Manager. This is to include materials of the Contractor, nominated sub-Contractors and nominated suppliers.	
С	ADVANCE PAYMENTS The tenderer's attention if drawn to the fact that the Government does not make any advance payments.	
D	EXISTING SERVICES	
	Prior to the commencement of any work, the Contractor is to ascertain from the relevant authority the exact position, depth and level of all existing services in the area and he/she shall make whatever provisions may be required by the authorities concerned for the support, maintenance and protection of such	
E	TENDER DOCUMENTS Tender documents are as listed in Clause 6 of the Instruction to Tenderer's Page 9	
F	DELIVERY OF TENDER Tenders and all documents in connection therewith, as specified above must be delivered in the addressed envelope which should be properly sealed and deposited at the offices as specified in the letter accompanying these documents or as indicated in the advertisement.	
	Tenders will be opened at the time specified in the letter accompanying these Tender Documents or as indicated in the advertisement. Tenders delivered/received later than the above time will not be opened.	
	Total carried to summary	

ITEM	DESCRIPTION MEASUREMENTS	AMOUNT (Kshs.)
А	In the event of any discrepancies arising between the Bills of Quantities and the actual works, the site measurements shall generally take precedence. However, such discrepancies between any contract documents shall immediately be referred to the PROJECT MANAGER in accordance with Clause 12 of the Conditions of Contract. The discrepancies shall then be treated as a variation and be dealt with in accordance with Clause 12 of the said Conditions.	
В	VALUE ADDED TAX The Contractor's attention is drawn to the Legal Notice in the Finance Act part 3 Section 21(b) operative from 1 st September, 1993 which requires payment of VAT on all contracts.	
	In accordance with Government public notice No. 35 & 36 Dated 11th September 2003 operational from 1st October 2003, withholding VAT was to be levied against the contract sum by the Employer and remitted to the Commissioner of VAT through all interim certificates.	
С	THE CURRENT LAWS ON THIS SUBJECT SHALL APPLY The contractor should include this tax in the RATES and NOT in the Grand Summary.	
D	PROJECT MANAGEMENT.	
	Allow a provisional Sum of Kenya Shillings Five Hundred Thousand (KShs. 500,000) only for Project Management to be expended as directed by the PM	500,000.00
	Allow a percentage sum for the contractors administrative costs, profits and all taxes for the above (%)	
Е	CONTINOUS PROFFESIONAL DEVELOPMENT TRAINING	
	Allow a sum of Kenya Shilling Two Hundred Thousand (KShs. 200,000.00) only for CPD training to BORAQS and IQSK.	200,000.00
	Allow a percentage sum for the contractors administrative costs, profits and all taxes for the above (%)	
	Total carried to summary	

ITEM	DESCRIPTION	AMOUNT (Kshs.)
	PARTICULARS OF INSERTIONS TO BE MADE IN APPENDIX TO CONTRACT AGREEEMENT	
	The following are the insertions to be made in the appendix to the contract Agreement:-	
Α	Period of Final Measurement 3 Months from Practical Completion	
В	Defects Liability Period 6 Months from Practical Completion	
С	Date for Possession To be agreed with the Project Manager	
D	Date for Completion Sixteen 16 WEEKS from the Date of possession	
E	Liquidated and Ascertained Damages At a rate of 0.05% of the contract price per day	
F	Period of Interim Certificates Monthly	
G	Period of Honouring Certificates 30 Days	
Н	Percentage of Certified Value Retained 10%	
I	Limit of Retention Fund 10%	
	Total carried to summary	
	<u>SUMMARY</u>	

ITEM	DESCRIPTION	AMOUNT (Kshs.)
	Brought forward from page PP/1	
	Brought forward from page PP/2	
	Brought forward from page PP/3	
	Brought forward from page PP/4	
	Brought forward from page PP/5	
	TOTAL CARRIED TO GRAND SUMMARY	



ITEM	DESCRIPTION	AMOUNT (Kshs.)
	GENERAL PRELIMINARIES	
Α.	PRICING OF ITEMS OF PRELIMINARIES AND PREAMBLES	
	Prices will be inserted against items of Preliminaries in the Contractor's priced Bills of Quantities and Specification.	
	The Contractor shall be deemed to have included in his prices or rates for the various items in the Bills of Quantities or Specification for all costs involved in complying with all the requirements for the proper execution of the whole of the works in the Contract.	
	Failure to price an item shall not exempt the contractor form carrying out works described therein.	
	Should the contractor fail to carry out works which he/she did not price and after having received a written instruction from the PM, then the value of such works shall be deducted from the very immediate certificate issued to the contractor.	
	MoPW current rates, manufacturers or fair rates shall be used by the PM in valuation of unpriced items which the contractor shall fail to execute.	
	The contractor is advised to read and understand all preliminary items. The Contractor is advised to visit the site, to familiarize with the nature and position of the site. No claims arising from the Contractor's failure to do so will be entertained.	
В	FIRM PRICE CONTRACT Unless otherwise specifically stated in the Contract Data and/or Particular preliminaries this is a firm price contract and the contractor must allow in his tender rates for any increase in the cost of labour and/or materials during the currency of the contract.	
С	VISIT SITE AND EXAMINE DRAWINGS.	
	The Contractor is recommended to examine the drawings and visit the site the location of which is described in the Particular Preliminaries hereof. He shall be deemed to have acquainted himself therewith as to its nature, position, means of access or any other matter which, may affect his tender. No claim arising from his failure to comply with this recommendation will be considered.	
	Total carried to summary	

ITEM	DESCRIPTION	AMOUNT (Kshs.)
Α	BONDS.	
	The Contractor shall find and submit on the Form of Tender a guarantor and who will be willing to be bound the Government in the amount of the bond.	
	The amount of the bond is SPECIFIED IN THE PARTICULAR PRELIMINARIES	
	The guarantor shall be an approved institution as specified in the particular preliminaries or invitation to tender and who will when and if called upon, sign a Bond to that effect on the relevant standard form included herein. (without the addition of any limitations) on the same day as the Contract Agreement is signed, by the Government, the Contractor shall furnish within seven days another Surety to the approval of the Government.	
В	PERFORMANCE BOND Perfomance Bond equaivalent to 5% of the contract sum will be required in accordance with clause 48 of the Instruction to Tenderers	
	The period for supplying the bond shall be within 21 days of the receipt of the letter of award from the Procuring Entity	
	No contract shall besigned, NOR shall any payment bemade before the bidder has complied with the bond requirements	
	Failure to deliver the bond within the specified period shall automatically disqualify the bidder and the tender shall be awarded to next most reponsive bidder without reference to the defaulting bidder.	
	Should the bidder commence works and subsequently fail to provide the bond, he shall be evicted from site without any reimbursement not withstanding the site having been handed over by the PM and client. The handing over only kickstarts the process and is not a waiver to bond conditions.	
	The bond for the due performances of the Contract shall be valid up to the date of completion as certified by the PROJECT MANAGER	
	Any bond which provides otherwise or attempts to vary the duration of validity shall be invalid	
	The bond shall comply in all respects with the PPRA copy enclosed in the instructions to tender. A bond that does not match the PPRA copy shall be treated as NO BOND	
	The contractor shall provide a bid security duly signed, sealed and stamped from an approved Bank of required amount in the particular preliminaries	
	Total carried to summary	

ITEM	DESCRIPTION	AMOUNT (Kshs.)
Α	EXCEPTION TO THE STANDARD METHOD OF MEASUREMENT	,
	Attendance ; Clause B19(a) of the Standard Method of Measurement is deleted and the following clause is substituted:-	
	Attendance on nominated Sub-Contractors shall be given as an item in each case shall be deemed to include: allowing use of standing scaffolding, mess rooms, sanitary accommodation and welfare facilities; provision of special scaffolding where necessary;providing space for office accommodation and for storage of plant and materials;providing light and water for their work: clearing away rubbish; unloading checking and hoisting: providing electric power and removing and replacing duct covers, pipe casings and the like necessary for the execution and testing of Sub- Contractors' work and being responsible for the accuracy of the same.	
	Fix Only:-	
	"Fix Only" shall mean take delivery at nearest railway station (Unless otherwise stated), pay all demurrage charges, load and transport to site where necessary, unload, store, unpack, assemble as necessary, distribute to position, hoist and fix only.	
В	ABBREVIATIONS	
	Throughout these Bills units of measurement and terms are abbreviated and shall be interpreted as follows:-	
	CM or Cm Shall mean cubic meter	
	SM or Sm Shall mean square meter	
	LM or Lm Shall mean linear meter	
	MM or mm Shall mean Millimeter	
	KG or Kg. Shall mean Kilogramme No or Nr Shall mean Number	
	PRS or Prs. Shall mean Pairs	
	B.S. Shall mean the British Standard Specification	
	Published by the British Standards Institution, 2 Park Street, London W.I England	
	M.S. Shall mean measured separately	
	Ditto shall mean the whole of the preceding description	
	except as qualified in the description in which it occurs. Do shall mean the whole of the preceding description	
	except as qualified in the description in which it occurs.	
	a.b. Shall mean as before described	
	a.b.d. Shall mean as before described	
	5.16.1 1.16.1.1 1.0 2.5.10 2.5	
	Total carried to summary	

ITEM	DESCRIPTION	AMOUNT (Kshs.)
Α	EMPLOYER	
	The "Employer" is AS DEFINED UNDER PARTICULAR PRELIMINARIES	
	The term "Employer" and "Government" wherever used in the contract document shall be synonymous	
В	PROJECT MANAGER shall be -: The term "P.M." wherever used in these Bills of Quantities shall be deemed to imply the Project Manager as defined in Condition 1 of the Conditions of Contract or such person or persons as may be duly authorised to represent him on behalf of the Government.	
	In this Project, the PM shall be -: WORKS SECRETARY M.O.L.P.W. H.&U.D (STATE DEPARTMENT FOR PUBLIC WORKS) P.O. BOX 30743-00100 NAIROBI	
С	ARCHITECT	
	The term "Architect" shall be deemed to mean "The P.M." as defined above whose address unless otherwise notified is as above	
D	QUANTITY SURVEYOR	
	The term "Quantity Surveyor" shall be deemed to mean "The P.M." as defined above whose address unless otherwise notified is as above	
E	ELECTRICAL ENGINEER	
	The term "Electrical Engineer" shall be deemed to mean "The P.M." as defined above whose address unless otherwise notified is as above	
F	MECHANICAL ENGINEER	
	The term "Mechanical Engineer" shall be deemed to mean "The P.M." as defined above whose address unless otherwise notified is as above	
G	STRUCTURAL ENGINEER	
	The term "Structural Engineer" shall be deemed to mean "The P.M." as defined above whose address unless otherwise notified is as above	
	Total carried to summary	

ITEM	DESCRIPTION	AMOUNT (Kshs.)
Α	PLANT, TOOLS AND VEHICLES	
	Allow for providing all scaffolding, plant, tools and vehicles required for the worksexcept in so far as may be stated otherwise herein and except for such items specifically and only required for the use of nominated Sub-Contractors as described herein. No timber used for scaffolding, formwork or temporary works of any kind shall be used afterwards in the permanent work.	
В	TRANSPORT.	
	Allow for transport of workmen, materials, etc., to and from the site at such hours and by such routes as may be permitted by the competent authorities.	
С	MATERIALS AND WORKMANSHIP. All materials and workmanship used in the execution of the work shall be of the best quality and description unless otherwise stated. The Contractor shall order all materials to be obtained from overseas immediately after the Contract is signed and shall also order materials to be obtained from local sources as early as necessary to ensure that they are onsite when required for use in the works. The Bills of Quantities shall not be used for the purpose of ordering materials.	
D	SIGN FOR MATERIALS SUPPLIED. The Contractor will be required to sign a receipt for all articles and materials supplied by the PROJECT MANAGER at the time of taking deliver thereof, as having received them in good order and condition, and will thereafter be responsible for any loss or damage and for replacements of any such loss or damage with articles and/or materials which will be supplied by the PROJECT MANAGER at the current market prices including Customs Duty and V.A.T., all at the Contractor's own cost and expense, to the satisfaction of the PROJECT MANAGER	
E	STORAGE OF MATERIALS The Contractor shall provide at his own risk and cost where directed on the site weather proof lock-up sheds and make good damaged or disturbed surfaces upon completion to the satisfaction of the PROJECT MANAGER Nominated Sub-Contractors are to be made liable for the cost of any storage accommodation provided especially for their use.	
	Total carried to summary	

ITEM	DESCRIPTION	AMOUNT (Kshs.)
A	The Contractor shall furnish at his own cost any samples of materials or workmanship including concrete test cubes required for the works that may be called for by the PROJECT MANAGER for his approval until such samples are approved by the PROJECT MANAGER and the PROJECT MANAGER, may reject any materials or workmanship not in his opinion to be up to approved samples. The PROJECT MANAGER shall arrange for the testing of such materials as he may at his discretion deem desirable, but the testing shall be made at the expense of the Contractor and not at the expense of the PROJECT MANAGER PROVIDED THEY PASS THE TEST. The Contractor shall pay for the testing in accordance with the current scale of testing charges laid down by the Ministry of Public Works. The procedure for submitting samples of materials for testing and the method of marking for identification shall be as laid down by the PROJECT MANAGER The Contractor shall allow in his tender for such samples and tests except those in connection with nominated subcontractors' work. Samples of paint, carpets, curtains & covers, tiles & timber shall be required for approval by the PM together with the employer.	
	No alternte rate shall be offered on account that the employer has chosen a superior finish unless the bidder had attached the sample he priced.	
В	PUBLIC AND PRIVATE ROADS. Maintain as required throughout the execution of the works and make good any damage to public or private roads arising from or consequent upon the execution of the works to the satisfaction of the local and other competent authority and the PROJECT MANAGER	
С	EXISTING PROPERTY. The Contractor shall take every precaution to avoid damage to all existing property including roads, cables, drains and other services and he will be held responsible for and shall make good all such damage arising from the execution of this contract at his own expense to the satisfaction of the PROJECT MANAGER	
D	ACCESS TO SITE AND TEMPORARY ROADS. Means of access to the Site shall be agreed with the PROJECT MANAGER prior to commencement of the work and Contractor must allow for building any necessary temporary access roads for the transport of the materials, plant and workmen as may be required for the complete execution of the works including the provision of temporary culverts, crossings, bridges, or any other means of gaining access to the Site. Upon completion of the works, the Contractor shall remove such temporary access roads; temporary culverts, bridges, etc., and make good and reinstate all works and surfaces disturbed to the satisfaction of the PROJECT MANAGER	
	Total carried to summary	

ITEM	DESCRIPTION	AMOUNT (Kshs.)
Α	AREA TO BE OCCUPIED BY THE CONTRACTOR	· · ·
	The area of the site which may be occupied by the Contractor for use of storage and for the purpose of erecting workshops, etc., shall be defined on site by the PROJECT MANAGER	
В	SECURITY OF WORKS ETC. The Contractor shall be entirely responsible for the security of all the works stores, materials, plant, personnel, etc., both his own and sub-contractors' and must provide all necessary watching, lighting and other precautions as necessary to ensure security against theft, loss or damage and the protection of the public.	
С	PROGRESS CHART. The Contractor shall provide within two weeks of Possession of Site and in agreement with the PROJECT MANAGER a Progress Chart for the whole of the works including the works of Nominated Sub-Contractors; one copy to be handed to the PROJECT MANAGER and a further copy to be retained on Site. Progress to be recorded and chart to be amended as necessary as the work proceeds.	
D	INSURANCE The Contractor shall insure as required in Conditions No. 18 of the Conditions of Contract. No payment on account of the work executed will be made to the Contractor until he has satisfied the PROJECT MANAGER either by production of an Insurance Policy or and Insurance Certificate that the provision of the foregoing Insurance Clauses have been complied with in all respects. Thereafter the PROJECT MANAGER shall from time to time ascertain that premiums are duly paid up by the Contractor who shall if called upon to do so, produce the receipted premium renewals for the PROJECT MANAGER's inspection.	
D	CONTRACTOR'S SUPERINTENDENCE/SITE AGENT The Contractor shall constantly keep on the works a literate English speaking Agent or Representative, competent and experienced in the kind of work involved who shall give his whole experience in the kind of work involved and shall give his whole time to the superintendence of the works. Such Agent or Representative shall receive on behalf of the Contractor all directions and instructions from the Project Manager and such directions shall be deemed to have been given to the Contractor in accordance with the Conditions of Contract.	
	Total carried to summary	

A PROVISIONAL WORK All work described as "Provisional" in these Bills of Quantities is subject to remeasurement in order to ascertain the actual quantity executed for which payment will be made. All "Provisional" and other work liable to adjustment under this Contract shall left uncovered for a reasonable time to allow all measurements needed for such adjustment to the taken by the PROJECT MANAGER Immediately the work is ready for measuring, the Contractor shall give notice to the PROJECT MANAGER so directs uncover the work to enable all measurements to be taken and afterwards reinstate at his own expense. B PROVISIONAL SUMS. The term "Provisional Sum" wherever used in these Bills of Quantities shall have the meaning stated in Section A lisen A7() of the Standard Method of Measurement. Such sums are net and no addition shall be made to them for profit. C ADJUSTMENT OF PROVISIONAL SUMS. In the final account all Provisional Sums shall be deducted and the value of the work properly executed in respect of them upon the PROJECT MANAGER's order addied to the Contract Sum. Such work shall be valued, but should any part of the work be executed by a Nominated Sub-Contractor, the value of such work or articles for the work to be supplied by a Nominated Sub-Contractor, the value of such work or articles for the work to be supplied by a Nominated Supplier, the value of such work or articles for the work to be supplied by a Nominated Sub-Contractor, the value of such work or articles for the work to be supplied by a Nominated Sub-Contractor, the value of such work or articles for the work to be supplied by a Nominated Sub-Contractor on parable to that contained in the priced Bills of Quantities shall have the meaning stated in Section A ferm A7 (ii) of the Standard Method of Measurement. Persons or firm nominated by the PROJECT MANAGER to execute work or to provide and fix materials or goods are described herein as Nominated Sub-Contractors.Persons or firms nominated by the PROJECT MANAGER to execute work or to the provid	ITEM	DESCRIPTION	AMOUNT (Kshs.)
The term "Provisional Sum" wherever used in these Bills of Quantities shall have the meaning stated in Section A item A7(i) of the Standard Method of Measurement. Such sums are net and no addition shall be made to them for profit. C ADJUSTMENT OF PROVISIONAL SUMS. In the final account all Provisional Sums shall be deducted and the value of the work properly executed in respect of them upon the PROJECT MANAGER's order added to the Contract Sum. Such work shall be valued, but should any part of the work to be supplied by a Nominated Sub-Contractor, the value of such work or articles for the work to be supplied by a Nominated Supplier, the value of such work or articles shall be treated as a P.C. Sum and profit and attendance comparable to that contained in the priced Bills of Quantities for similar items added. D PRIME COST (OR P.C.) SUMS. The term "Prime Cost Sum" or "P.C. Sum" wherever used in these Bills of Quantities shall have the meaning stated in Section A item A7 (ii) of the Standard Method of Measurement , Persons or firms nominated by the PROJECT MANAGER to execute work or to provide and fix materials or goods are described herein as Nominated Sub-Contractors. Persons or firms so nominated to supply goods or materials are described herein as Nominated Suppliers.	А	All work described as "Provisional" in these Bills of Quantities is subject to remeasurement in order to ascertain the actual quantity executed for which payment will be made. All "Provisional" and other work liable to adjustment under this Contract shall left uncovered for a reasonable time to allow all measurements needed for such adjustment to be taken by the PROJECT MANAGER Immediately the work is ready for measuring, the Contractor shall give notice to the PROJECT MANAGER. If the Contractor makes default in these respects he shall if the PROJECT MANAGER so directs uncover the work to enable all measurements to be taken	
In the final account all Provisional Sums shall be deducted and the value of the work properly executed in respect of them upon the PROJECT MANAGER's order added to the Contract Sum. Such work shall be valued, but should any part of the work to be executed by a Nominated Sub-Contractor, the value of such work or articles for the work to be supplied by a Nominated Supplier, the value of such work or articles shall be treated as a P.C. Sum and profit and attendance comparable to that contained in the priced Bills of Quantities for similar items added. D PRIME COST (OR P.C.) SUMS. The term "Prime Cost Sum" or "P.C. Sum" wherever used in these Bills of Quantities shall have the meaning stated in Section A item A7 (ii) of the Standard Method of Measurement. Persons or firms nominated by the PROJECT MANAGER to execute work or to provide and fix materials or goods are described herein as Nominated Sub-Contractors. Persons or firms so nominated to supply goods or materials are described herein as Nominated Suppliers.	В	The term "Provisional Sum" wherever used in these Bills of Quantities shall have the meaning stated in Section A item A7(i) of the Standard Method of Measurement. Such sums are net and	
The term "Prime Cost Sum" or "P.C. Sum" wherever used in these Bills of Quantities shall have the meaning stated in Section A item A7 (ii) of the Standard Method of Measurement . Persons or firms nominated by the PROJECT MANAGER to execute work or to provide and fix materials or goods are described herein as Nominated Sub-Contractors. Persons or firms so nominated to supply goods or materials are described herein as Nominated Suppliers.	С	In the final account all Provisional Sums shall be deducted and the value of the work properly executed in respect of them upon the PROJECT MANAGER's order added to the Contract Sum. Such work shall be valued , but should any part of the work be executed by a Nominated Sub-Contractor, the value of such work or articles for the work to be supplied by a Nominated Supplier, the value of such work or articles shall be treated as a P.C. Sum and profit and attendance comparable to that contained in the priced Bills of Quantities for similar items	
Total carried to summarys	D	The term "Prime Cost Sum" or "P.C. Sum" wherever used in these Bills of Quantities shall have the meaning stated in Section A item A7 (ii) of the Standard Method of Measurement . Persons or firms nominated by the PROJECT MANAGER to execute work or to provide and fix materials or goods are described herein as Nominated Sub-Contractors.Persons or firms so nominated to supply goods or materials are described herein as Nominated Suppliers.	

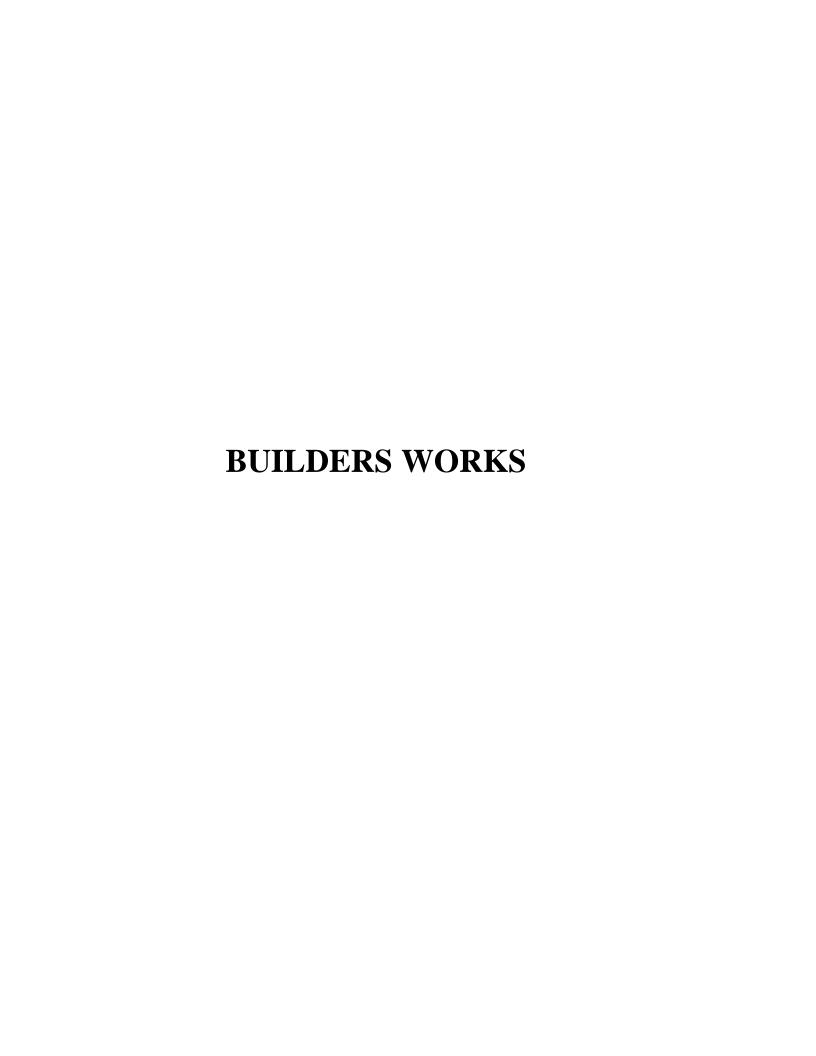
ITEM	DESCRIPTION	AMOUNT (Kshs.)
A	ADJUSTMENT OF P.C. SUMS. In the final account all P.C. Sums shall be deducted and the amount properly expended upon the PROJECT MANAGER'S order in respect of each of them added to the Contract sum. The Contractor shall produce to the PROJECT MANAGER such quotations, invoices or bills, properly receipted, as may be necessary to show the actual details of the sums paid by the Contractor. Items of profit upon P.C. Sums shall be adjusted in the final account pro-rata to the amount paid. Items of "attendance" (as previously described) following P.C. Sums shall be adjusted pro-rata to the physical extent of the work executed (not pro-rata to the amount paid) and this shall apply even though the Contractor's priced Bill shows a percentage in the rate column in respect of them. Should the Contractor be permitted to tender and his tender be accepted of any work for which a P.C. Sum is included in these Bill of Quantities profit and attendance will be allowed at the same rate as it would be if the work were executed by a Nominated Sub-Contractor.	
В	NOMINATED SUB-CONTRACTORS When any work is ordered by the PROJECT MANAGER to be executed by nominated sub-contractors, the Contractor shall enter into sub-contracts and shall thereafter be responsible for such sub-contractors in every respect. Unless otherwise described the Contractor is to provide for such Sub-Contractors any or all of the facilities described in these Preliminaries. The Contractor should price for these with the nominated Sub-contract Contractor's work concerned in the P.C. Sums under the description "add for Attendance".	
С	DIRECT CONTRACTS Notwithstanding the foregoing conditions, the Government reserves the right to place a "Direct Contract" for any goods or services required in the works which are covered by a P.C. Sum in the Bills of Quantities and to pay for the same direct. In any such instances, profit relative to the P.C. Sum the priced Bills of Quantities will be adjusted as described for P.C. Sums and allowed.	
D	ATTENDANCE UPON OTHER TRADESMEN, ETC. The Contractor shall allow for the attendance of trade upon trade and shall afford any tradesmen or other persons employed for the execution of any work not included in this Contract every facility for carrying out their work and also for use of his ordinary scaffolding. The Contractor, however, shall not be required to erect any special scaffolding for them. The Contractor shall perform such cutting away for and making good after the work of such tradesmen or persons as may be ordered by the PROJECT MANAGER and the work will be measured and paid for to the extent executed at rates provided in these Bills.	
	Total carried to summary	

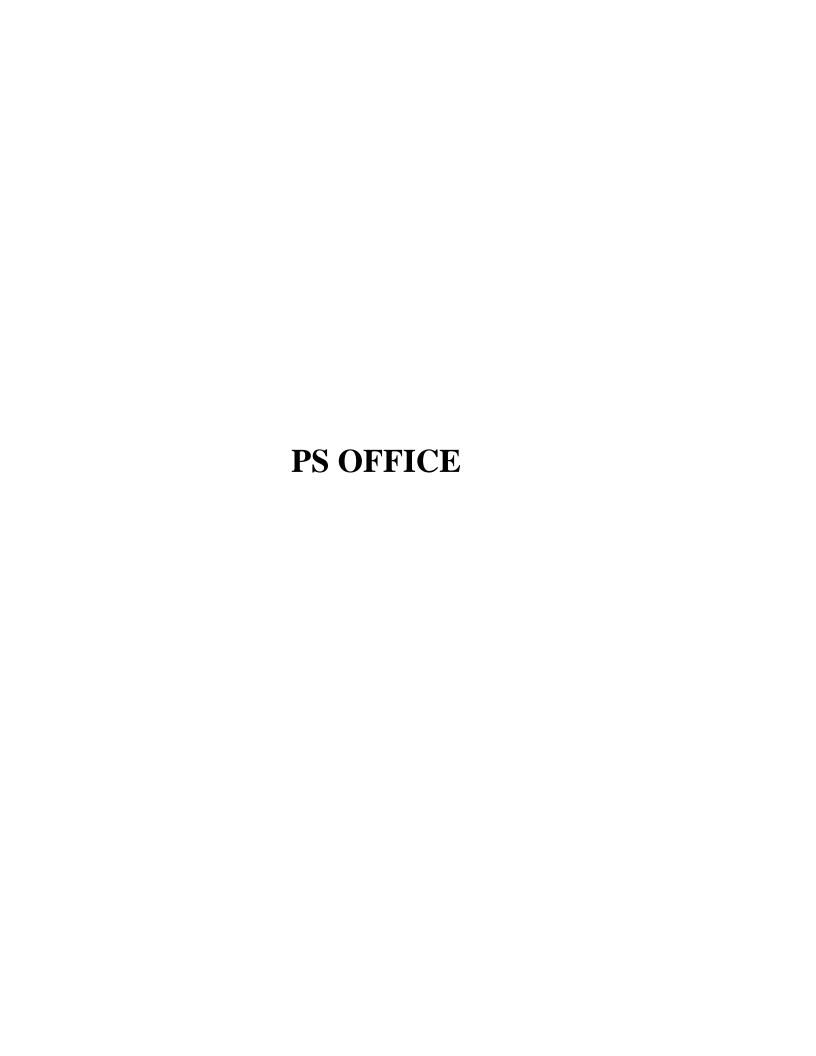
ITEM	DESCRIPTION	AMOUNT (Kshs.)
A	OFFICE ETC. FOR THE PROJECT MANAGER The Contractor shall provide, erect and maintain where directed on site and afterwards dismantle the site office of the type noted in the Particular Preliminaries, complete with Furniture. He shall also provide a strong metal trunk complete with strong hasp and staple fastening and two keys. He shall provide, erect and maintain a lock-up type water or bucket closet for the sole use of the PROJECT MANAGER including making temporary connections to the drain where applicable to the satisfaction of Government and Medical Officer of Health and shall provide services of cleaner and pay all conservancy charges and keep both office and closet in a clean and sanitary condition from commencement to the completion of the works and dismantle and make good disturbed surfaces. The office and closet shall be completed before the Contractor is permitted to commence the works. The Contractor shall make available on the Site as and when required by the "PROJECT MANAGER" a modern and accurate level together with levelling staff, ranging rods and 50 metre metallic or linen tape.	
В	WATER AND ELECTRICITY SUPPLY FOR THE WORKS The Contractor shall provide at his own risk and cost all necessary water, electric light and power required for use in the works. The Contractor must make his own arrangements for connection to the nearest suitable water main and for metering the water used. He must also provide temporary tanks and meters as required at his own cost and clear away when no longer required and make good on completion to the entire satisfaction of the PROJECT MANAGER. The Contractor shall pay all charges in connection herewith. No guarantee is given or implied that sufficient water will be available from mains and the Contractor must make his own arrangements for augmenting this supply at his own cost. Nominated Subcontractors are to be made liable for the cost of any water or electric current used and for any installation provided especially for their own use.	
С	SANITATION OF THE WORKS The Sanitation of the works shall be arranged and maintained by the Contractor to the satisfaction of the Government and/or Local Authorities, Labour Department and the PROJECT MANAGER	
D	SUPERVISION AND WORKING HOURS The works shall be executed under the direction and to the entire satisfaction in all respects of the PROJECT MANAGER who shall at all times during normal working hours have access to the works and to the yards and workshops of the Contractor and sub-Contractors or other places where work is being prepared for the contract.	
E	PROTECTION OF THE WORKS. Provide protection of the whole of the works contained in the Bills of Quantities,including casing , casing up, covering or such other means as may be necessary to avoid damage to the satisfaction of the PROJECT MANAGER and remove such protection when no longer required and make good any damage which may nevertheless have been done at completion free of cost to the Government.	
	Total carried to summary	

ITEM	DESCRIPTION	AMOUNT (Kshs.)
Α	WORKS TO BE DELIVERED UP CLEAN	(/
	Clean and flush all gutters, rainwater and waste pipes, manholes and drains, wash (except where such treatment might cause damage) and clean all floors, sanitary fittings, glass inside and outside and any other parts of the works and remove all marks, blemishes, stains and defects from joinery, fittings and decorated surfaces generally, polish door furniture and bright parts of metalwork and leave the whole of the buildings watertight, clean, perfect and fit for occupation to the approval of the PROJECT MANAGER	
В	GENERAL SPECIFICATION.	
	For the full description of materials and workmanship, method of execution of the work and notes for pricing, the Contractor is referred to the Ministry of Roads and Public Works and Housing General Specification dated 1976 or any subsequent revision thereof which is issued as a separate document, and which shall be allowed in all respects unless it conflicts with the General Preliminaries, Trade Preambles or other items in these Bills of Quantities.	
С	TRAINING LEVY The Contractor's attention is drawn to legal notice No. 237 of October, 1971, which requires payment by the Contractor of a Training Levy at the rate of 1/4 % of the Contract sum on all contracts of more than Kshs. 50,000.00 in value.	
D	MATERIALS ON SITE All materials for incorporation in the works must be stored on or adjacent to the site before payment is effected unless specifically exempted by the PROJECT MANAGER. This includes the materials of the Main Contractor, Nominated Sub-Contractors and Nominated Suppliers.	
E	HOARDING The Contractor shall enclose the site or part of the works under construction with a hoarding 2400 mm high consisting of iron sheets on 100×50 mm timber posts firmly secured at 1800 mm centres with two 75 x 50 mm timber rails for a total length of approximately three hundred meters. The Contractor is in addition required to take all precautions necessary for the safe custody of the works, materials, plant, public and Employer's property on the site.	
F	ALTERATIONS TO BILLS, PRICING, ETC. Any unauthorised alteration or qualification made to the text of the Bills of Quantities may cause the Tender to be disqualified and will in any case be ignored. The Contractor shall be deemed to have made allowance in his prices generally to cover any items against which no price has been inserted in the priced Bills of Quantities. All items of measured work shall be priced in detail and the Tenders containing Lump Sums to cover trades or groups of work must be broken down to show the price of each item before they will be accepted.	
	Total carried to summary	

ITEM	DESCRIPTION	AMOUNT (Kshs.)
A	MATERIALS ARISING FROM EXCAVATIONS Materials of any kind obtained from the excavations shall be the property of the Government. Unless otherwise provided for in the particular preliminaries. Such materials shall only be used in the works, in substitution of materials which the Contractor would otherwise have had to supply with the written permission of the PROJECT MANAGER Should such permission be given, the Contractor shall make due allowance for the value of the materials so used at a price to be agreed.	
В	PREVENTION OF ACCIDENT, DAMAGE OR LOSS The Contractor is notified that these works are to be carried out on a restricted site where the client is going on with other normal activities. The Contractor is instructed to take reasonable care in the execution of the works as to prevent accidents, damage or loss and disruption of normal activities being carried out by the Client. The Contractor shall allow in his rates any expense he deems necessary by taking such care within the site.	
С	GOVERNMENT ACTS REGARDING WORKPEOPLE ETC. Allow for complying with all Government Acts, Orders and Regulations in connection with the employment of Labour and other matters related to the execution of the works. In particular the Contractor's attention is drawn to the provisions of the Factory Act 1950 and his tender must include for all costs arising or resulting from compliance with any Act, Order or Regulation relating to Insurances, pensions and holidays for workpeople or so the safety, health and welfare of the workpeople. The Contractor must make himself fully acquainted with current Acts and Regulations, including Police Regulations regarding the movement, housing, security and control of labour, labour camps, passes for transport, etc. It is most important that the Contractor, before tendering, shall obtain from the relevant Authority the fullest information regarding all such regulations and/or restrictions which may affect the information regarding all such regulations and/or restrictions which may affect the organisation of the works, supply and control of labour, etc., and allow accordingly in his tender.	
	No claim in respect of want of knowledge in this connection will be entertained.	
D	REMOVAL OF RUBBISH ETC. Removal of rubbish and debris from the Buildings and site as it accumulates and at the completion of the works and remove all plant, scaffolding and unused materials at completion.	
С	BLASTING OPERATIONS Blasting will only be allowed with the express permission of the PROJECT MANAGER in writing. All blasting operations shall be carried out at the Contractor's sole risk and cost in accordance with any Government regulations in force for the time being, and any special regulations laid down by the PROJECT MANAGER governing the use and storage of explosives.	
D	SIGNBOARD Allow for providing, erecting, maintaining throughout the course of the Contract and afterwards clearing away a signboard as designed, specified and approved by the Project Manager.	
	Total carried to summary	

ITEM	DESCRIPTION	AMOUNT (Kshs.)
	<u>SUMMARY</u>	
	Brought Forward From Page GP/1	
	Brought Forward From Page GP/2	
	Brought Forward From Page GP/3	
	Brought Forward From Page GP/4	
	Brought Forward From Page GP/5	
	Brought Forward From Page GP/6	
	Brought Forward From Page GP/7	
	Brought Forward From Page GP/8	
	Brought Forward From Page GP/9	
	Brought Forward From Page GP/10	
	Brought Forward From Page GP/11	
	Brought Forward From Page GP/12	
	TOTAL CARRIED TO GRAND SUMMARY	
i	TO THE CHILDED TO GIVEN SOLITIME	





ITEM	DESCRIPTION	QTY	UNIT	RATE	KSHS	CTS
	PS OFFICE					
	ELEMENT NO. 1					
	DEMOLITIONS & ALTERATIONS (ALL PROVISIONAL)					
	The tenderer is advised to go to site before pricing to ascertain the nature of the existing building and services; An inventory of materials salvaged by the contractor is to be put in place.					
	Demolitions shall be carefully carried out to secure the specified. Demolition shall include making good any surfaces disturbed and removing all debris from site.					
	Room 1					
Α	Carefully demolish existing 200mm thick masonry walling, cart away debris and make good disturbed surfaces(Approximately 24sm)		ITEM			
В	Carefully demolish existing timber partition comprising of timber framework, cart away debris and make good disturbed surfaces(Approximately 87sm)		ITEM			
В	Carefully demolish existing timber and glass partitions comprising of timber framework, cart away debris and make good disturbed surfaces(Approximately 60sm)		ITEM			
С	Carefully demolish existing wall padding, cart away debris and make good disturbed surfaces(Approximately 90sm)		ITEM			
D	Carefully remove existing carpet, set aside salvaged materials & cart away debris and make good disturbed surfaces(Approximately 65sm)		ITEM			
E	Hack off existing floor pvc tiles and backing; set aside salvaged materials; cart away debris; prepare surface for new floor finish(Approximately 170sm)		ITEM			
F	Hack off existing wall tiles and backing; set aside salvaged materials; cart away debris; prepare surface for new floor finish(Approximately 68sm)		ITEM			
G	Carefully remove existing acoustic ceiling including brandering and make good the disturbed surfaces to receive new ceiling (Approximately 170SM)		ITEM			
н	Carefully remove existing water closer including pipework; set aside slavaged materials and make good the disturbed surfaces to receive new ceiling (Approximately 1no.)		ITEM			
	Carried to Collection					

ITEM	DESCRIPTION	QTY	UNIT	RATE	KSHS	CTS
А	Carefully remove existing wash hand basin including pipework; set aside slavaged materials and make good the disturbed surfaces to receive new ceiling (Approximately 1no.)		ITEM			
В	Carefully demolish existing wardrobe and cabinets of size 2000x800x3200mm including timber framework; set aside slavaged materials and make good the disturbed surfaces to receive new ceiling (Approximately 1no.)		ITEM			
С	Carefully demolish existing vanity top of size 2000x800x900mm including granite top and support masonry walling of size 3square metres; set aside slavaged materials and make good the disturbed surfaces to receive new ceiling (Approximately 1no.)		ITEM			
	Carefully remove existing timber doors including iron mongery,door frames, architraves and quadrants, set aside salvaged materials; cart away debris and make good disturbed surfaces; door average size;					
D	900x2400mm (Approximately 7no.)		ITEM			
Е	Carefully remove existing fire door of size 2900x2400 composed of 10mm thick toughened glass and aluminium framing including all iron mongery, set aside salvaged materials; cart away debris and make good disturbed surfaces(Aproximately 2no.)		ITEM			
	Carried to Collection					
	Brought Forward From Page CS/1					
	Brought Forward From Above					
	Total for Demolitions Carried to Summary					

ITEM	DESCRIPTION	QTY	UNIT	RATE	KSHS	CTS
	ELEMENT 2					
	INTERNAL WALLING & PARTITION WORKS					
	Dry wall Gypsum partitioning					
Α	50mm Thick high-density Accoustic foam from jambolene onto plywood	165	SM			
	Partition of 2 sides on both sides comprising of 150x25mm veneered MDF board on prime grade cypress framing & 6mm plywood underlay from slab level to a height of 450mm from slab level; 100mm mdf venner board on prime grade cypress framing and jumbolene infill from 450mm height to 2400mm height; mdf board padded in resin leather panels at 100mm spacing along the 450mm to 2400mm height of the partition; including 100mm panel solid mahogany running horizontally all round the partition; jumbolene infill measured separately					
В	150x50mm veneered MDF board on bearers	120	SM			
	Framing to receive MDF board;					
	150x50mm sawm celcured cypress bearers; vertical framing; plugged or nailed to walling at 600mm centres	102	LM			
	50X50 mm sawn celcured cypress bearers; horizontal framing; plugged or nailed to walling at 500mm centres	120	LM			
E	100X25mm veneered MDF board; vertically plugged to 150x50mm mdf board	136	LM			
F	25mm decorative mahogany moulding horizontally plugged on mdf board	40	LM			
G	100mm decorative mahogany moulding horizomtally plugged on mdf board	40	LM			
Н	50mm thick high density acoustic foam onto plywood	68	SM			
	High quality rexin fabric complete with all necessary buttons stiched to padding approved pattern	68	SM			
	Partition comprising 12.5mm thick gypsum board screwed to cypress framing and plywood underlay on one side on one side and the othe side comprising of of 150x25mm veneered MDF board on prime grade cypress framing & 6mm plywood underlay from slab level to a height of 450mm from slab level; 100mm mdf venner board on prime grade cypress framing and jumbolene infill from 450mm height to 2400mm height; mdf board padded in resin leather panels at 100mm spacing along the 450mm to 2400mm height of the partition; including 100mm panel solid mahogany running horizontally all round the partition; jumbolene					
	Carried to Collection					

ITEM	DESCRIPTION	QTY	UNIT	RATE	KSHS	CTS
Α	150x50mm veneered MDF board on bearers	80	SM			
В	12.5mm thick gypsum boards screwed to framing	80	SM			
С	5mm thick plywood backing onto timber bearers	80	SM			
	Framing to receive gypsum & mdf board;					
D	150x50mm sawm celcured cypress bearers; vertical framing; plugged or nailed to walling at 600mm centres	150	LM			
E	50X50 mm sawn celcured cypress bearers; horizontal framing; plugged or nailed to walling at 500mm centres	170	LM			
F	100X25mm veneered MDF board; vertically plugged to 150x50mm mdf board	92	LM			
G	25mm decorative mahogany moulding horizontally plugged on mdf board	27	LM			
Н	100mm decorative mahogany moulding horizomtally plugged on mdf board	27	LM			
I	50mm thick high density acoustic foam onto plywood	46	SM			
J	High quality rexin fabric complete with all necessary buttons stiched to padding approved pattern	46	SM			
	Partition comprising 12.5mm moisture resistant gypsum board screwed to cypress framing and plywood underlay on one side on one side and the othe side comprising of of 150x25mm veneered MDF board on prime grade cypress framing & 6mm plywood underlay from slab level to a height of 450mm from slab level; 100mm mdf venner board on prime grade cypress framing and jumbolene infill from 450mm height to 2400mm height; mdf board padded in resin leather panels at 100mm spacing along the 450mm to 2400mm height of the partition; including 100mm panel solid mahogany running horizontally all round the partition;					
К	150x50mm veneered MDF board on bearers 12.5mm thick moisture resistant gypsum boards screwed to	25	SM			
L	framing	25	SM			
М	6mm thick plywood backing onto timber bearers Framing to receive gypsum & mdf board; 150x50mm sawm celcured cypress bearers; vertical	25	SM			
N	framing; plugged or nailed to walling at 600mm centres	50	LM			
0	50X50 mm sawn celcured cypress bearers; horizontal framing; plugged or nailed to walling at 500mm centres	60	LM			
Р	100X25mm veneered MDF board; vertically plugged to 150x50mm mdf board	35	LM			
Q	25mm decorative mahogany moulding horizontally plugged on mdf board	9	LM			
R	100mm decorative mahogany moulding horizomtally plugged on mdf board	9	LM			
	Carried to Collection					

ITEM	DESCRIPTION	QTY	UNIT	RATE	KSHS	CTS
Α	50mm thick high density acoustic foam onto plywood	15	SM			
В	High quality rexin fabric complete with all necessary buttons stiched to padding approved pattern	15	SM			
	Partition comprising of 150x25mm veneered MDF board on prime grade cypress framing & 6mm plywood underlay from slab level to a height of 900mm from slab level at window boards					
D	150x50mm veneered MDF board on bearers	25	SM			
E	6mm thick plywood backing onto timber bearers Framing to receive gypsum & mdf board;	25	SM			
F	150x50mm sawm celcured cypress bearers; vertical framing; plugged or nailed to walling at 600mm centres	50	LM			
G	50X50 mm sawn celcured cypress bearers; horizontal framing; plugged or nailed to walling at 500mm centres	50	LM			
	Carried to Collection					
	Brought Forward From Page CS/3					
	Brought Forward From Page CS/4					
	Brought Forward From Above					
	Total for Internal Walling & Partition Works Carried to					
	Summary					

ITEM	DESCRIPTION	QTY	UNIT	RATE	KSHS	CTS
	ELEMENT 3					
	FINISHES					
	Floor finishes					
	Approved 600x300mm high quality ceramic tiles local; approved color floor tiles to regular or approved other pattern; bedding and jointing in adhesive mortar, grouting with white cement					
Α	8mm thick; butt joints straight both ways; to cement sand base (m/s) to floor	18	SM			
	Supply and fix heavy duty, executive carpet tiles with approved adhesive and all accessories, in approved colour,pattern and quality as per project managers specifications					
В	8mm thick; butt joints straight both ways; to cement sand base (m/s) to floor	230	SM			
	Render; cement and sand (1:3)					
С	34mm thick backings; wood floated to receive ceramic tiles (m/s); to floor	248	SM			
	Wall finishes					
	Tile, Slab or Block Finishings					
	Approved high quality ceramic tiles local; approved colour to regular or approved other pattern; bedding and jointing in adhesive, grouting with white cement					
D	6mm thick; butt joints straight both ways; to cement sand base (m/s) to walls internal	68	SM			
Е	Plastic edging (provisional)	30	LM			
	Beds or Backings					
	Render; cement and sand (1:3)					
F	14mm thick one coat backings; wood floated to receive ceramic tiles (m/s) to concrete or blockwork base; to walls internal	68	SM			
	Insitu finishes					
	Plaster; 18mm thick, 2 No. coatwork, 15mm first coat of cement sand (1:3); 3mm second coat of cement and lime putty (1:9); steel trowelled to concrete or blockwork base generally to: -					
G	Walls, beams and columns; internal	60	SM			
	Carried to Collection					


ITEM	DESCRIPTION	QTY	UNIT	RATE	KSHS	CTS
	Painting & Decoration					
	Scrap off the worn out paint, fill in holes and cracks, sand and clean the surfaces; apply gyprock filler as approved to surfaces of :-					
Α	To walls ; internal	130	SM			
	Apply 2 coats of premium quality soft suttin paint as approved to surfaces of:-					
В	To walls ; internal	130	SM			
	Ceiling finishes					
	Gypsum boards					
С	12mm Thick moulded gypsum board suspended ceiling on and including approved stainless steel stud suspension supports strictly in accordance with the manufacturer's printed specifications to the following areas.					
D	Gypsum bulkhead; 2850mm high from floor level; width as per project managers specifications	104	SM			
	Painting and Decorations					
E	Prepare and apply gyprock filler,sand (skimming)as approved to surfaces of :- Gypsum Ceiling	179	SM			
F	Gypsum walling	105	SM			
	Painting and Decorations					
	Prepare and apply three coats of premium quality silk vinyl					
	paint to:-					
G	Gypsum Ceiling	179	SM			
Н	Gypsum walling	105	SM			
	Moulded cornice					
I	$100 \mathrm{x} 25 \mathrm{mm}$ thick moulded gypsum as per classic mouldings plugged to wall	88	LM			
	Acoustic ceiling					
J	Suspended accoustic ceiling as "Hunter-Douglas" or any other equal and approved suspended miniaboard Accoustic ceiling including all the necessary aluminium suspended framing and branderings, panels suspension hangers, flush jointing and trap doors.	69	SM			
	Carried to Collection					
	Brought Forward From Page CS/6					
	Brought Forward From Above					
	Total for Finishes Carried to Summary					
	,				l .	

ITEM	DESCRIPTION	QTY	UNIT	RATE	KSHS	CTS
	ELEMENT 4					
	DOORS					
	50mm thick mahogany panelled door in , comprising 150 x 50mm top and bottom rails infilled with 50mm thick solid moulded timber panels with moulded beading around panels; edges bevelled and grooved into 100x50mm frames; all framed, clamped and grooved together to Architects details					
Α	Single door overall size 900 x 2400mm	2	NO.			
	50mm thick post formed laminate door in , comprising 150 x 50mm top and bottom rails infilled with 50mm thick solid moulded timber panels with moulded beading around panels; edges bevelled and grooved into 100x50mm frames; all framed, clamped and grooved together to Architects details					
В	Single door overall size 900 x 2500mm	5	NO.			
	Wrot Hardwood framed frames and framings					
С	150 x 50 mm; 2 No. labours; plugged door frame	45	LM			
D	40 x 35 mm moulded architrave	45	LM			
Е	25 x 25mm moulded quadrants	45	LM			
	Iron mongery					
	Supply and fix the following to UNION catalogue or other equal and approved To softwood, hardwood or the like fixing with screws					
F	5 lever lock and Handle Supply and fix Five lever mortice lock brass as 5I-2201PB complete with Victorian entrance brass finish handle (LHP- L-100-11-ZC)furniture supplied by Assa abloy or any approved stockist	7	No.			
G	Supply and fix BB hinges BRASS finish 3" (grade 304) as supplied by assa abloy or any supplier approved by PM To concrete or blockwork; fixing with bolts; plugging	11	PRS			
Н	Rubber door stop complete with 38 mm rawl bolt	7	No.			
	Painting and Decorations		-			
	On wood					
	Aluminium primer or other equal and approved wood primer before fixing: -					
I	Backs of frame, board, etc over 100mm but not exceeding 200mm girth	45	LM			
	Knot, prime and stop; prepare and apply one undercoat and two coats of gloss oil paint					
J	General surfaces of timber doors over 300mm girth; external Carried to Collection	32	SM			
J	external	32	SM			_

ITEM	DESCRIPTION	QTY	UNIT	RATE	KSHS	CTS
А	Frames; over 100mm but not exceeding 200mm girth; internal	90	LM			
В	Frames not exceeding 100mm girth; internal	90	LM			
	Aluminium framed glass door					
	Aluminium standard section framed doors and accessories by an approved specialist subcontractor: powder coated to Architect's approval; including 6 mm thick toughened glass infill to panels in 100 x 50 mm aluminium edge plates: glazing beads bedded in mastic: to concrete or blockwall surfaces with screws plugged: bedded and pointed all round in mastic					
С	900 x 2400mm high powder coated aluminium sliding door in standard aluminium sections to approval hang to and including 100 x 50mm powder coated aluminium plugged frame all round and the leaf divided into 2No. 580 x 850mm high equal glazed fixed lights (glazing m/s) by 1No. transome including aluminium glazing beads and complete with and including 900mm high glazed fanlight and all neccesary ironmongery accessories.	1	No.			
	Carried to Collection					
	Brought Forward From Page CS/6					
	Brought Forward From Above					
	-					
	Total for Doors Carried to Summary					

ITEM	DESCRIPTION	QTY	UNIT	RATE	KSHS	CTS
	ELEMENT 5					
	JOINERY FITTINGS					
	Insitu reinforced concrete: grade 25 : vibrated in:-					
	Worktops tops					
Α	-75mm thick	7	SM			
В	BRC Fabric mesh reinforcement Ref. A193 with 200 mm					
Б	laps (measured net ; no allowances made for laps) to basement floor bed	7	SM			
	Sawn timber formwork: to					
С	Soffits and sides: Work tops.	7	SM			
	Floating Granite tops screwed to the wall with necessary support brackets as per architects drawing and approval; rate to include support brackets, screws and other necessary iron mongery; worktop average thickness					
D	-40 mm	4	SM			
	Render; 18mm thick, 1 No. coatwork of cement and sand (1:3); wood floated to concrete or blockwork base generally to: -					
Е	Soffits of worktops	4	SM			
	Painting & Decoration					
	Prepare and apply three coats of first grade plastic emulsion paint to:-					
F	Soffits of worktops	4	SM			
	Joinery fittings					
	Joinery fittings made of hardwood framing and good quality 18mm thick MDF as supplied by PG BYSON to form sides, divisions, shelving and doors. Fittings complete with all necessary ironmongery and finishing to approval. Cabinets					
G	- 2000 x 800 x 2400mm	3	No.			
Н	- 2000 x 800 x 900mm	2	No.			
	Total for Joinery Fittings Carried to Summary					

ITEM	DESCRIPTION	QTY	UNIT	RATE	KSHS	CTS
	GROUND FLOOR					
	SUMMARY					
1	Demolitions	Fr	om page CS/1	 		
2	Internal Walling & Partition Works	Fr	om page CS/2	 - 		
3	Finishes	Fr	om page CS/3] } !		
4	Doors	Fr	om page CS/6	 		
5	Joinery Fiitings	Fr	om page CS/6] 5		
	TOTAL FOR PS OFFICE CARRIED TO SECTIONAL SUMMARY					



ITEM	DESCRIPTION	QTY	UNIT	RATE	KSHS	CTS
	KITCHEN	-				
	ELEMENT NO. 1					
	DEMOLITIONS & ALTERATIONS (ALL PROVISIONAL)					
	The tenderer is advised to go to site before pricing to ascertain the nature of the existing building and services; An inventory of materials salvaged by the contractor is to be put in place.					
	Demolitions shall be carefully carried out to secure the specified. Demolition shall include making good any surfaces disturbed and removing all debris from site.					
A	Hack off existing floor pvc tiles and backing; set aside salvaged materials; cart away debris; prepare surface for new floor finish(Approximately 13sm)		ITEM			
В	Hack off existing wall tiles and backing; set aside salvaged materials; cart away debris; prepare surface for new floor finish(Approximately 68sm)		ITEM			
С	Carefully remove existing acoustic ceiling including brandering and make good the disturbed surfaces to receive new ceiling (Approximately 13SM)		ITEM			
D	Carefully remove existing sink including pipework; set aside slavaged materials and make good the disturbed surfaces to receive new ceiling (Approximately 1no.)		ITEM			
E	Carefully remove existing wash hand basin including pipework; set aside slavaged materials and make good the disturbed surfaces to receive new ceiling (Approximately 1no.)		ITEM			
F	Carefully demolish existing low level kitchen cabinets of size 3500x800x900mm including timber framework; set aside slavaged materials and make good the disturbed surfaces to receive new ceiling (Approximately 2no.)		ITEM			
G	Carefully demolish existing vanity top of size 7000x800 mm including tile finishes to top of vanities; set aside slavaged materials and make good the disturbed surfaces to receive new ceiling (Approximately 6sm)		ITEM			
	Carefully remove existing timber doors including iron mongery, door frames, architraves and quadrants, set aside salvaged materials; cart away debris and make good disturbed surfaces; door average size;					
н	900x2400mm (Approximately 1no.)		ITEM			
	Total for Demolitions Carried to Summary					

ITEM	DESCRIPTION	QTY	UNIT	RATE	KSHS	CTS
	ELEMENT 2					
	FINISHES					
	Floor finishes					
	Approved 600x300mm high quality ceramic tiles local:					
	approved color floor tiles to regular or approved other pattern; bedding and jointing in adhesive, grouting with white cement					
Α	8mm thick; butt joints straight both ways; to cement sand base (m/s) to floor	13	SM			
	Render; cement and sand (1:3)					
В	34mm thick backings; wood floated to receive ceramic tiles (m/s); to floor	13	SM			
С	Tile Skirting 100mm high	0	SM			
	Wall finishes					
	Tile, Slab or Block Finishings					
	Approved high quality ceramic tiles local; approved colour to regular or approved other pattern; bedding and jointing in adhesive, grouting with white cement					
D	6mm thick; butt joints straight both ways; to cement sand base (m/s) to walls internal	68	SM			
Е	Plastic edging (provisional)	30	LM			
	Beds or Backings					
	Render; cement and sand (1:3)					
F	14mm thick one coat backings; wood floated to receive ceramic tiles (m/s) to concrete or blockwork base; to walls internal	68	SM			
	Insitu finishes					
	Plaster; 18mm thick, 2 No. coatwork, 15mm first coat of cement sand (1:3); 3mm second coat of cement and lime putty (1:9); steel trowelled to concrete or blockwork base generally to: -					
G	Walls, beams and columns; internal	42	SM			
	Painting & Decoration					
	Scrap off the worn out paint, fill in holes and cracks, sand and clean the surfaces; Prepare and apply three coats of premium quality silk vinyl paint as approved to surfaces of					
н	To walls ; internal	42	SM			
	Carried to Collection					

ITEM	DESCRIPTION	QTY	UNIT	RATE	KSHS	CTS
	Ceiling finishes					
	Gypsum ceiling					
А	12mm Thick moulded gypsum board suspended ceiling on and including approved stainless steel stud suspension supports strictly in accordance with the manufacturer's printed specifications to the following areas.	13	SM			
	Painting and Decorations					
В	Prepare and apply gyprock filler,sand (skimming)as approved to surfaces of :- Gypsum Ceiling Prepare and apply three coats of premium quality silk vinyl	13	SM			
	paint to:-					
С	Ceiling Gypsum boards	13	SM			
	Moulded cornice					
D	100x25mm thick moulded gypsum as per classic mouldings plugged to wall Carried to Collection	88	LM			
	Carried to Collection					
	Brought Forward From Page KT/2					
	Brought Forward From Above					
	Total for Finishes Carried to Summary					
	,				<u> </u>	

ITEM	DESCRIPTION	QTY	UNIT	RATE	KSHS	CTS
	ELEMENT 3					
	DOORS					
	50mm thick mahogany panelled door in , comprising 150					
	x 50mm top and bottom rails infilled with 50mm thick solid moulded timber panels with moulded beading around panels; edges bevelled and grooved into 100x50mm frames; all framed, clamped and grooved					
A	together to Architects details Single door overall size 900 x 2400mm	1	NO.			
A		1	140.			
	Wrot Hardwood framed frames and framings					
В	150 x 50 mm; 2 No. labours; plugged door frame	7	LM			
С	40 x 35 mm moulded architrave	7	LM			
D	25 x 25mm moulded quadrants	7	LM			
	Iron mongery					
	Supply and fix the following to UNION catalogue or other equal and approved					
E	To softwood, hardwood or the like fixing with screws 5 lever lock and Handle Supply and fix Five lever mortice lock brass as 5I-2201PB complete with Victorian entrance brass finish handle (LHP-L-100-11-ZC)furniture supplied by Assa abloy or any					
	approved stockist	1	No.			
F	Supply and fix BB hinges BRASS finish 3" (grade 304) as supplied by assa abloy or any supplier approved by PM	2	PRS			
	To concrete or blockwork; fixing with bolts; plugging					
G	Rubber door stop complete with 38 mm rawl bolt	1	No.			
	Painting and Decorations					
	<u>On wood</u>					
	Aluminium primer or other equal and approved wood primer before fixing: -					
н	Backs of frame, board, etc over 100mm but not exceeding 200mm girth	7	LM			
	Knot, prime and stop; prepare and apply one undercoat and two coats of gloss oil paint					
I	General surfaces of timber doors over 300mm girth;					
J	external Frames; over 100mm but not exceeding 200mm girth;	5	SM			
	internal	14	LM			
K	Frames not exceeding 100mm girth; internal	14	LM			
	Total for Doors Carried to Summary					
	,			1		

ITEM	DESCRIPTION	QTY	UNIT	RATE	KSHS	CTS
	ELEMENT 4					
	JOINERY FITTINGS					
	Insitu reinforced concrete: grade 25 : vibrated in:-					
	Worktops tops					
Α	-75mm thick	10	SM			
В	BRC Fabric mesh reinforcement Ref. A193 with 200 mm laps (measured net; no allowances made for laps) to basement floor bed	10	SM			
	Sawn timber formwork: to					
С	Soffits and sides: Work tops.	10	SM			
	Floating Granite tops screwed to the wall with necessary support brackets as per architects drawing and approval; rate to include support brackets, screws and other necessary iron mongery; worktop average thickness					
D	-40 mm	10	SM			
	Render; 18mm thick, 1 No. coatwork of cement and sand (1:3); wood floated to concrete or blockwork base generally to: -					
Е	Soffits of worktops	10	SM			
	Painting & Decoration					
	Prepare and apply three coats of first grade plastic emulsion paint to:-					
F	Soffits of worktops	10	SM			
	Joinery fittings					
	Joinery fittings made of hardwood framing and good quality 18mm thick MDF as supplied by PG BYSON to form sides, divisions, shelving and doors. Fittings complete with all necessary ironmongery and finishing to approval. Low level kitchen cabinets					
G	- 2000 x 800 x 900mm	2	No.			
	Special preliminaries					
I	Toner for -Epson L15150spewa	2	Set			
J	Toner for color laser jet pro MFP M479fdw;415A(W22030a,W2031A,W2032A,W2033A)	2	Set			
K	15 boxes of photocopy papers A4 9210x 297) 80gsm	15	No.			
L	128 GB san disk flash disk	2	No.			
	Total for Joinery Fittings Carried to Summary					

ITEM	DESCRIPTION	QTY	UNIT	RATE	KSHS	CTS
	<u>KITCHEN</u>					
	SUMMARY					
1	Demolitions	Fr	om page KT/1			
2	Finishes	Fr	om page KT/3] }		
3	Doors	Fr	om page KT/4			
4	Joinery Fiitings	Fr	om page KT/5	<u> </u> 		
	TOTAL FOR KITCHEN CARRIED TO SECTIONAL SUMMARY					

CHIEF ECONOMIST OFFICE & BOADROOM

ITEM	DESCRIPTION	QTY	UNIT	RATE	KSHS	CTS
	EXECUTIVE BOARDROOM	-				5
	ELEMENT NO. 1					
	DEMOLITIONS & ALTERATIONS (ALL PROVISIONAL)					
	The tenderer is advised to go to site before pricing to ascertain the nature of the existing building and services; An inventory of materials salvaged by the contractor is to be put in place.					
	Demolitions shall be carefully carried out to secure the specified. Demolition shall include making good any surfaces disturbed and removing all debris from site.					
	Room 3 & 4					
Α	Carefully demolish existing timber partition comprising of timber framework, cart away debris and make good disturbed surfaces(Approximately 60sm)		ITEM			
В	Carefully demolish existing timber and glass partitions comprising of timber framework, cart away debris and make good disturbed surfaces(Approximately 15sm)		ITEM			
С	Carefully remove existing carpet, set aside salvaged materials & cart away debris and make good disturbed surfaces(Approximately 65sm)		ITEM			
D	Carefully remove existing acoustic ceiling including brandering and make good the disturbed surfaces to receive new ceiling (Approximately 103SM)		ITEM			
	Carefully remove existing timber doors including iron mongery, door frames, architraves and quadrants, set aside salvaged materials; cart away debris and make good disturbed surfaces; door average size;					
Е	900x2400mm (Approximately 4no.)		ITEM			
F	Hack off existing floor pvc tiles and backing; set aside salvaged materials; cart away debris; prepare surface for new floor finish(Approximately 103sm)		ITEM			
G	Hack off existing floor skirting and backing; set aside salvaged materials; cart away debris; prepare surface for new floor finish(Approximately 196lm)		ITEM			
	Total for Demolitions Carried to Summary					

ITEM	DESCRIPTION	QTY	UNIT	RATE	KSHS	CTS
	ELEMENT 2					
	INTERNAL WALLING & PARTITION WORKS					
	Dry wall Gypsum partitioning					
	Partition of 2 sides on both sides comprising of					
	150x25mm veneered MDF board on prime grade cypress					
	framing & 6mm plywood underlay from slab level to a height of 450mm from slab level; 100mm mdf venner					
	board on prime grade cypress framing and jumbolene					
	infill from 450mm height to 2400mm height; mdf board padded in resin leather panels at 100mm spacing along					
	the 450mm to 2400mm height of the partition; including 100mm panel solid mahogany running					
	horizontally all round the partition; jumbolene infill					
	measured separately(area measured of one side;rate					
Α	150x50mm veneered MDF board on bearers	60	SM			
	Framing to receive MDF board;					
В	150x50mm sawm celcured cypress bearers; vertical framing; plugged or nailed to walling at 600mm centres	51	LM			
С	50X50 mm sawn celcured cypress bearers; horizontal framing; plugged or nailed to walling at 500mm centres	60	LM			
D	100X25mm veneered MDF board; vertically plugged to 150x50mm mdf board	68	LM			
Е	25mm decorative mahogany moulding horizontally plugged on mdf board	20	LM			
F	100mm decorative mahogany moulding horizomtally plugged on mdf board	20	LM			
G	50mm thick high density acoustic foam onto plywood	34	SM			
Н	High quality rexin fabric complete with all necessary buttons stiched to padding approved pattern	34	SM			
I	50mm Thick high-density Accoustic foam from jambolene onto plywood	104	SM			
	Partition comprising 12.5mm thick gypsum board					
	screwed to cypress framing and plywood underlay on					
	one side on one side and the othe side comprising of of 150x25mm veneered MDF board on prime grade					
	cypress framing & 6mm plywood underlay from slab level to a height of 450mm from slab level; 100mm mdf					
	venner board on prime grade cypress framing and					
	jumbolene infill from 450mm height to 2400mm height; mdf board padded in resin leather panels at 100mm					
	spacing along the 450mm to 2400mm height of the					
	partition; including 100mm panel solid mahogany running horizontally all round the partition; jumbolene					
	infill measured separately(area measured of one					
	Carried to Collection					
	Carried to Collection					

ITEM	DESCRIPTION	QTY	UNIT	RATE	KSHS	CTS
Α	150x50mm veneered MDF board on bearers	80	SM			
В	12.5mm thick gypsum boards screwed to framing	80	SM			
С	5mm thick plywood backing onto timber bearers	80	SM			
	Framing to receive gypsum & mdf board;					
D	150x50mm sawm celcured cypress bearers; vertical framing; plugged or nailed to walling at 600mm centres	138	LM			
	50X50 mm sawn celcured cypress bearers; horizontal framing; plugged or nailed to walling at 500mm centres	162	LM			
F	100X25mm veneered MDF board; vertically plugged to 150x50mm mdf board	92	LM			
G	25mm decorative mahogany moulding horizontally plugged on mdf board	27	LM			
Н	100mm decorative mahogany moulding horizomtally plugged on mdf board	27	LM			
I	50mm thick high density acoustic foam onto plywood	46	SM			
J	High quality rexin fabric complete with all necessary buttons stiched to padding approved pattern	46	SM			
	Partition comprising of 150x25mm veneered MDF board on prime grade cypress framing & 6mm plywood underlay from slab level to a height of 900mm from slab level at window boards					
К	150x50mm veneered MDF board on bearers	25	SM			
L	6mm thick plywood backing onto timber bearers	25	SM			
	Framing to receive gypsum & mdf board;					
М	150x50mm sawm celcured cypress bearers; vertical framing; plugged or nailed to walling at 600mm centres	42	LM			
N	50X50 mm sawn celcured cypress bearers; horizontal framing; plugged or nailed to walling at 500mm centres	50	LM			
	Carried to Collection Brought Forward From Page EB/3					
	Brought Forward From Above					
	Broaght Forward From Above					
	Total for Internal Walling & Partition Works Carried to					
	Summary					

ITEM	DESCRIPTION	QTY	UNIT	RATE	KSHS	CTS
	ELEMENT 3					
	FINISHES					
	Floor finishes					
	Approved high quality 600x300mm granito tiles to approved color floor tiles to regular or approved other					
	pattern; bedding and jointing in adhesive, grouting with white cement					
А	8mm thick; butt joints straight both ways; to cement sand base (m/s) to floor	60	SM			
	Supply and fix heavy duty, executive carpet tiles with approved adhesive and all accessories, in approved colour,pattern and quality as per project managers specifications					
В	8mm thick; butt joints straight both ways; to cement sand base (m/s) to floor	68	SM			
	Render; cement and sand (1:3)					
С	34mm thick backings; wood floated to receive ceramic tiles (m/s); to floor	128	SM			
	Mahogany skirting					
D	100mm high	196	LM			
	Wall finishes					
	Insitu finishes					
	Plaster; 18mm thick, 2 No. coatwork, 15mm first coat of cement sand (1:3); 3mm second coat of cement and lime putty (1:9); steel trowelled to concrete or blockwork base generally to: -					
Е	Walls, beams and columns; internal	61	SM			
	Painting & Decoration					
	Scrap off the worn out paint, fill in holes and cracks, sand and clean the surfaces; apply gyprock filler as approved to surfaces of :-					
F	To walls ; internal	122	SM			
	Apply 2 coats of premium quality soft suttin paint as approved to surfaces of:-					
G	To walls ; internal	122	SM			
	Carried to Collection					

EXECUTIVE BOARDROOM AND CHIEF ECONOMIST OFFICE

ITEM	DESCRIPTION	QTY	UNIT	RATE	KSHS	CTS
	Ceiling finishes					
	Gypsum boards					
	12mm Thick moulded gypsum board suspended ceiling on and including approved stainless steel stud suspension supports strictly in accordance with the manufacturer's printed specifications to the following areas.					
А	Gypsum bulkhead; 2850mm high from floor level; width as per project managers specifications	64	SM			
	Painting and Decorations					
В	Prepare and apply gyprock filler,sand (skimming)as approved to surfaces of :- Gypsum Ceiling	64	SN	1		
С	Gypsum walling	80	SN	1		
	Prepare and apply three coats of premium quality silk vinyl paint to:-					
D	Gypsum Ceiling	64	SM			
Е	Gypsum walling	80	SM			
	Moulded cornice					
F	100x25mm thick moulded gypsum as per classic mouldings plugged to wall	88	LM			
	Acoustic ceiling					
G	Suspended accoustic ceiling as "Hunter-Douglas" or any other equal and approved suspended miniaboard Accoustic ceiling including all the necessary aluminium suspended framing and branderings, panels suspension hangers, flush jointing and trap doors.	64	SM			
	Carried to Collection					
	Brought Forward From Page EB/3					
	Brought Forward From Above					
	Total for Finishes Carried to Summary					
L		l		Ü	1	

ITEM	DESCRIPTION	QTY	UNIT	RATE	KSHS	CTS
	ELEMENT 4					
	DOORS					
	50mm thick mahogany panelled door in , comprising 150					
	x 50mm top and bottom rails infilled with 50mm thick					
	solid moulded timber panels with moulded beading around panels; edges bevelled and grooved into					
	100x50mm frames; all framed, clamped and grooved together to Architects details					
Α	Single door overall size 900 x 2400mm	4	NO.			
	Wrot Hardwood framed frames and framings					
В	150×50 mm; 2 No. labours; plugged door frame	26	LM			
С	40 x 35 mm moulded architrave	26	LM			
D	25 x 25mm moulded quadrants	26	LM			
	Iron mongery					
	Supply and fix the following to UNION catalogue or other equal and approved					
	To softwood, hardwood or the like fixing with screws					
E	Three lever mortice lock complete with set lever aluminium handle furniture	4	No.			
F	100mm steel butt hinges	6	PRS			
	To concrete or blockwork; fixing with bolts; plugging					
G	Rubber door stop complete with 38 mm rawl bolt	4	No.			
	<u>Painting and Decorations</u>					
	<u>On wood</u>					
	Aluminium primer or other equal and approved wood primer before fixing: -					
Н	Backs of frame, board, etc over 100mm but not exceeding 200mm girth	26	LM			
	Knot, prime and stop; prepare and apply one undercoat and two coats of gloss oil paint					
I	General surfaces of timber doors over 300mm girth;		6.4			
J	external Frames; over 100mm but not exceeding 200mm girth;	20	SM			
.,	internal	52	LM			
K	Frames not exceeding 100mm girth; internal	52	LM			
	Total for Doors Carried to Summary					

EXECUTIVE BOARDROOM AND CHIEF ECONOMIST OFFICE

ITEM	DESCRIPTION	QTY	UNIT	RATE	KSHS	CTS
	ELEMENT 5					
	JOINERY FITTINGS					
	Joinery fittings made of hardwood framing and good quality 18mm thick MDF as supplied by PG BYSON to					
	form sides, divisions, shelving and doors. Fittings complete with all necessary ironmongery and finishing to					
	approval.					
	Cabinets					
Α	- 2000 x 800 x 2400mm	2	No.			
A	- 2000 X 000 X 2400Hilli	2	NO.			
	Total for Joinery Fittings Carried to Summary					

EXECUTIVE BOARDROOM AND CHIEF ECONOMIST OFFICE

ITEM	DESCRIPTION	QTY	UNIT	RATE	KSHS	CTS
	GROUND FLOOR					
	SUMMARY					
1	Demolitions	Fr	l om page EB/1	 - 		
2	Internal Walling & Partition Works	Fr	om page EB/2	<u> </u> 		
3	Finishes	Fr	om page EB/4	1		
4	Doors	Fr	om page EB/5			
4	Joinery Fiitings	Fr	om page EB/6			
	TOTAL FOR CHIEF ECONOMIST OFFICE & BOADROOMCARRIED TO SECTIONAL SUMMARY					

TECHNICAL ADVISOR & PA OFFICE

ITEM	DESCRIPTION	QTY	UNIT	RATE	KSHS	CTS
	TECHNICAL ADVISOR & P.A OFFICE				1.5.15	
	ELEMENT NO. 1					
	DEMOLITIONS & ALTERATIONS (ALL PROVISIONAL)					
	The tenderer is advised to go to site before pricing to ascertain the nature of the existing building and services; An inventory of materials salvaged by the contractor is to be put in place.					
	Demolitions shall be carefully carried out to secure the specified. Demolition shall include making good any surfaces disturbed and removing all debris from site.					
А	Carefully demolish existing timber partition walling, cart away debris and make good disturbed surfaces(Approximately 44sm)		ITEM			
В	Carefully remove existing carpet, set aside salvaged materials & cart away debris and make good disturbed surfaces(Approximately 72sm)		ITEM			
С	Carefully remove existing acoustic ceiling including brandering and make good the disturbed surfaces to receive new ceiling (Approximately 72SM)		ITEM			
D	Hack off existing floor pvc tiles and backing; set aside salvaged materials; cart away debris; prepare surface for new floor finish(Approximately 72sm)		ITEM			
	Carefully remove existing timber doors including iron mongery, door frames, architraves and quadrants, set aside salvaged materials; cart away debris and make good disturbed surfaces; door average size;					
Е	900x2400mm (Approximately 3no.)		ITEM			
	Total for Demolitions Carried to Summary					

ITEM	DESCRIPTION	QTY	UNIT	RATE	KSHS	CTS
	ELEMENT 2					
	INTERNAL WALLING & PARTITION WORKS					
	Dry wall Gypsum partitioning					
A	12 mm thick gypsum boards partition both sides screwed on and including 50x 50 1.2 nn thick top aluminium frame screwed onto concrete beams,50 x 50 x1.2 mm thick middle frame and 50 x 50 x1.2 mm thick bottom aluminium frame screwed onto concrete floor and 50 x					
	1.2 mm thick vertical frames at 600mm c/c(are measured for one side, rate given for both sides)	85	SM			
В	50mm Thick high-density Accoustic foam from jambolene onto plywood	85	SM			
	Partition comprising of 150x25mm veneered MDF board on prime grade cypress framing & 6mm plywood underlay from slab level to a height of 900mm from slab level at window boards					
С	150x50mm veneered MDF board on bearers	10	SM			
D	6mm thick plywood backing onto timber bearers	10	SM			
	Framing to receive gypsum & mdf board;					
E	150x50mm sawm celcured cypress bearers; vertical framing; plugged or nailed to walling at 600mm centres	17	LM			
F	50X50 mm sawn celcured cypress bearers; horizontal framing; plugged or nailed to walling at 500mm centres	20	LM			
	Total for Internal Walling & Partition Works Carried to Summary					

ITEM	DESCRIPTION	QTY	UNIT	RATE	KSHS	CTS
	ELEMENT 3	-				
	<u>FINISHES</u>					
	Floor finishes					
	Supply and fix heavy duty, executive carpet tiles with approved adhesive and all accessories, in approved colour,pattern and quality as per project managers specifications					
А	8mm thick; butt joints straight both ways; to cement sand base (m/s) to floor	72	SM			
	Render; cement and sand (1:3)					
В	34mm thick backings; wood floated to receive carpet tiles (m/s); to floor	72	SM			
	Mahogany skirting					
С	100mm high	196	SM			
	Wall finishes					
	Painting & Decoration					
	Prepare and apply three coats of premium quality silk vinyl paint to:-					
D	To gypsum walls ; internal	170	SM			
E	Scrap off the worn out paint, fill in holes and cracks, sand and clean the surfaces; Prepare and apply three coats of premium quality silk vinyl paint ,including skimming with gyprock filler as approved to surfaces of :- To walls; internal	56	SM			
_						
F	Ceiling finishes Gypsum ceiling 12mm Thick moulded gypsum board suspended ceiling on and including approved stainless steel stud suspension supports strictly in accordance with the manufacturer's					
	printed specifications to the following areas.	72	SM			
	Painting and Decorations					
G	Prepare and apply gyprock filler,sand (skimming)as approved to surfaces of :- Gypsum Ceiling	72	SM			
	Prepare and apply three coats of premium quality silk vinyl paint to:-					
Н	Gypsum boards	72	SM			
	Moulded cornice					
I	100x25mm thick moulded gypsum as per classic mouldings plugged to wall Total for Finishes Carried to Summary	88	LM			
<u> </u>	Total for Finishes Carried to Summing					

ITEM	DESCRIPTION	QTY	UNIT	RATE	KSHS	CTS
	ELEMENT 4 DOORS 50mm thick mahogany panelled door in , comprising 150 x 50mm top and bottom rails infilled with 50mm thick solid moulded timber panels with moulded beading around panels; edges bevelled and grooved into 100x50mm frames; all framed, clamped and grooved together to Architects details					
Α	Single door overall size 900 x 2400mm	2	NO.			
	Wrot Hardwood framed frames and framings					
В	150 x 50 mm; 2 No. labours; plugged door frame	13	LM			
С	40 x 35 mm moulded architrave	13	LM			
D	25 x 25mm moulded quadrants	13	LM			
	Iron mongery					
	Supply and fix the following to UNION catalogue or other equal and approved					
	To softwood, hardwood or the like fixing with screws					
Е	Three lever mortice lock complete with set lever aluminium handle furniture	2	No.			
F	100mm steel butt hinges	3	PRS			
	To concrete or blockwork; fixing with bolts; plugging					
G	Rubber door stop complete with 38 mm rawl bolt	2	No.			
	Painting and Decorations					
	On wood					
	Aluminium primer or other equal and approved wood primer before fixing: -					
Н	Backs of frame, board, etc over 100mm but not exceeding 200mm girth	13	LM			
	Knot, prime and stop; prepare and apply one undercoat and two coats of gloss oil paint					
I	General surfaces of timber doors over 300mm girth;	9	SM			
J	Frames; over 100mm but not exceeding 200mm girth; internal	26	LM			
К	Frames not exceeding 100mm girth; internal	26	LM			
	Total for Doors Carried to Summary					

ITEM	DESCRIPTION	QTY	UNIT	RATE	KSHS	CTS
11614		QII	OINTI	NAIE	KSMS	CIS
	ELEMENT 5					
	JOINERY FITTINGS					
	Joinery fittings made of hardwood framing and good					
	quality 18mm thick MDF as supplied by PG BYSON to					
	form sides, divisions, shelving and doors. Fittings					
	complete with all necessary ironmongery and finishing to approval.					
	<u>Cabinets</u>					
Α	- 2000 x 800 x 2400mm	2	No.			
	Total for Joinery Fittings Carried to Summary					
	Total for Joinery Fittings Carried to Summary					

ITEM	DESCRIPTION	QTY	UNIT		RATE	KSHS	CTS
	THIRD FLOOR						
	SUMMARY						
1	Demolitions		rom page	II			
2	Internal Walling & Partition Works	Fi	rom page	 TT/2 			
3	Finishes	Fi	rom page	 TT/3 			
4	Doors	Fi	rom page	 TT/4 			
5	Joinery	Fi	rom page	 TT/5 			
	TOTAL FOR TECHNICAL ADVISOR & PERSONAL						
	ASSISTANT OFFICE CARRIED TO SECTIONAL SUMMARY						

12TH FLOOR MAIN WORKS SUMMARY

BWSUMMARY

	SECTIONAL SUMMARY	TOTAL
1	PS OFFICE	
2	KITCHEN	
3	EXECUTIVE BOADROOM & CHIEF ECONOMIST OFFICE	
4	TECHNICAL ADVISOR & P.A OFFICE	
	BUILDERS WORKS SUMMARY	

Item	Description	Amount
	PROVISIONAL SUMS	
A	Allow a provisional sum of Kenya Shillings One Million Thousand(Ksh 3,000,000.00 /=) only to cover contingencies	3,000,000.00
	TOTAL FOR PROVISIONAL SUMS CARRIED TO GRAND SUMMARY	 3,000,000.00

PROPOSED OFFICES FOR THE PRINCIPAL SECRETARY, STATE DEPARTMENT FOR MSME DEVELOPMENT ON 12TH FLOOR NSSF BUILDING NAIROBI

BILL NO.	DESCRIPTION	FOR TENDERER USE	FOR OFFICIAL USE ONLY
		ONLY KSHS	KSHS
	GRAND SUMMARY	110110	110110
1	PARTICULAR PRELIMINARIES		
2	GENERAL PRELIMINARIES		
3	MAIN WORKS		
4	MECHANICAL INSTALLATION WORKS		
5	ELECTRICAL INSTALLATION WORKS		
6	PROVISIONAL SUMS		
	INCLUSIVE OF VAT		
	TOTAL AMOUNT CARRIED TO FORM OF		
	TENDER		
	Amount in Words:		
	Official Stamp		
	Signed:		
	Designation:		
	Date:		
	WITNESSED BY		
	Name		
	Adress		
	Date		



REPUBLIC OF KENYA

MINISTRY OF CO-OPERATIVES AND MICRO, SMALL & MEDIUM ENTERPRISES DEVELOPMENT STATE DEPARTMENT FOR CO-OPERATIVES

PROPOSED PARTITIONING AND REFURBISHMENT OF OFFICE FOR PRINCIPAL SECRETARY FOR MINISTRY OF CO-OPERATIVES AND MICRO, SMALL & MEDIUM ENTERPRISES DEVELOPMENT ON 12TH FLOOR, NSSF BUILDING-BLOCK A

W.P. ITEM NO. D11184 NB/NB/2201 JOB NO. 11108A

TENDER SPECIFICATIONS & BILLS OF QUANTITIES FOR

SUPPLY, INSTALLATION, TESTING AND COMMISSIONING OF ELECTRICAL & ICT

INSTALLATION WORKS

CLIENT

THE PRINCIPAL SECRETARY, STATE DEPARTMENT FOR CO-OPERATIVES, MINISTRY OF CO-OPERATIVES AND MICRO, SMALL & MEDIUM ENTERPRISES, P.O BOX 30547 – 00100, NAIROBI

PROJECT MANAGER

WORKS SECRETARY

STATE DEPARTMENT FOR PUBLIC WORKS - MINISTRY OF LANDS, PUBLIC WORKS, HOUSING & URBAN DEVELOPMENT P.O BOX 30743 - 00100, NAIROBI

ARCHITECT

CHIEF ARCHITECT

STATE DEPARTMENT FOR PUBLIC WORKS - MINISTRY OF LANDS, PUBLIC WORKS, HOUSING & URBAN DEVELOPMENT P.O BOX 30743 - 00100, NAIROBI

STRUCTURAL ENGINEER

CHIEF ENGINEER (STRUCTURAL)

STATE DEPARTMENT FOR PUBLIC WORKS - MINISTRY OF LANDS, PUBLIC WORKS, HOUSING & URBAN DEVELOPMENT P.O BOX 30743 - 00100, NAIROBI

ELECTRICAL ENGINEER

CHIEF ENGINEER (ELECTRICAL)

STATE DEPARTMENT FOR PUBLIC WORKS - MINISTRY OF LANDS, PUBLIC WORKS, HOUSING & URBAN DEVELOPMENT P.O BOX 41191 - 00100, NAIROBI

QUANTITY SURVEYOR

CHIEF QUANTITY SURVEYOR

STATE DEPARTMENT FOR PUBLIC WORKS - MINISTRY OF LANDS, PUBLIC WORKS, HOUSING & URBAN DEVELOPMENT P.O BOX 30743 - 00100, NAIROBI

MECHANICAL ENGINEER

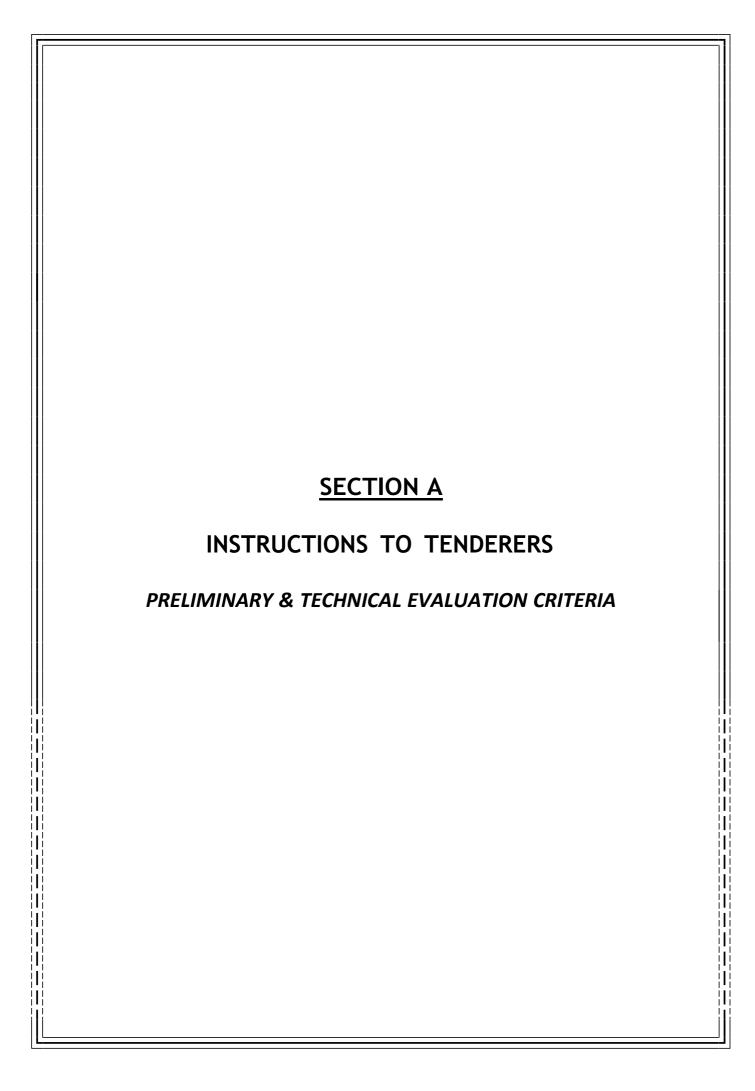
CHIEF ENGINEER (MECHANICAL (BS))

STATE DEPARTMENT FOR PUBLIC WORKS - MINISTRY
OF LANDS, PUBLIC WORKS, HOUSING &
URBAN DEVELOPMENT
P.O BOX 41191 – 00100,
NAIROBI

DECEMBER, 2022

TABLE OF CONTENTS

<u>IIILE</u>	PAGE
Contents	i
SECTION A: Instructions to Tenderers	A/1-A/6
Stage 1: Preliminary Evaluation Criteria	A/2
Stage 2: Technical Evaluation Criteria	A/3-A/6
SECTION B: General Specifications of Materials and Works	B/1-B/22
SECTION C: Schedule of Contract Drawings	C/1
SECTION D: Particular Specifications of Materials and Works	′1-D/30
SECTION E: Schedule of Unit Rates	E/1-EIW/E/3
SECTION F: Bills of Quantities	F/1-F/14
SECTION G: Technical Schedule of Items to be supplied	G/1-G/3
SECTION H: Standard Forms	H/1-H/5



INSTRUCTIONS TO TENDERERS

CONTENTS

1.	Table of Contents	A/1
2.	Tender Evaluation Criteria	A/2-A/6
	Stage 1: Preliminary Evaluation Criteria	A/2
	Stage 2: Technical Evaluation Criteria	A/3-A/6

TENDER EVALUATION CRITERIA

The opened tenders will be evaluated in 2 stages, namely:

- 1. Preliminary Evaluation;
- 2. Technical Evaluation;

Note: This criterion shall be used to evaluate Electrical works sub contracts

STAGE 1: PRELIMINARY EVALUATION

This stage of evaluation shall involve examination of the mandatory requirements as set out in the Tender Advertisement Notice or Letter of Invitation to Tender and any other conditions stated in the bid document.

These conditions shall include the following:

S/No.	Mandatory Requirement (MR)	Submitted (Y/N)
MR1	Valid Copy of Company Certificate of Incorporation/Registration	
MR2	Valid Tax Compliance Certificate from Bidding Company, and if Consortium, from each member of the consortium.	
MR3	Submission of valid CR12 form showing the list of directors /shareholding (issued within the last 12 months) or National Identity Card(s) for Sole Proprietorship / Partnership;	
MR4	Valid copy of NCA Registration Certificate, NCA 5 and above in Electrical Installation Works	
MR5	Valid copy of NCA Registration Certificate, NCA 5 and above in Structured Cabling (Telecommunication), IP-PABX System, Access Control Installation Works	
MR6	Valid Annual Contractors Practicing License from National Construction Authority for Works listed in S/Nos. MR4 & MR5	
MR7	Copy of Valid License in Electrical Installation Works from Energy and Petroleum Regulatory Authority (EPRA) - Class B and above	
MR8	Copy of Valid License from Communication Authority of Kenya (CA)	
MR9	Manufacturer's Authorization Letter for active components in Structured Cabling & Telephony Works	
MR10	Domestic Sub-contractors must sign and stamp the Summary Page of their respective specialist works in the tender document.	_

The tenderers who do not satisfy any of the above mandatory requirements shall be considered Non-Responsive and their tenders will not be evaluated further.

STAGE 2: TECHNICAL EVALUATION

The Sub-contractor shall be evaluated as follows;

- a) Assessment for Eligibility
- b) Compliance with Technical Specifications

A) ASSESSMENT FOR ELIGIBILITY

PARAMETERS

- (i) Key personnel
- (ii) Contract Completed in the last Five (5) years
- (iii) Schedules of on-going projects
- (iv) Schedules of Contractor's equipment
- (v) Litigation History

TABLE 1: Assessment for Eligibility

Item	Description	Compliance √ or X
	Key Personnel (Attach evidence)	
	Director of the firm	
	Holder of degree/ diploma/certificate in relevant Engineering field	
1.	At least 1No. degree/diploma holder of key personnel in relevant field Has at least 5 year of relevant experience	
	At least 1No certificate holder of key personnel in relevant field Has at least 5 years of relevant experience	
	At least 2No Artisans with trade test certificate in relevant field • Artisans with at least 3 years of relevant experience	
2.	Contracts completed in the last five (5) years (Max of 3No. Projects) - <u>Provide</u> <u>Evidence I.e. Award of Contracts and/or Completion Certificates</u>	
	Projects of similar nature, complexity or magnitude	
3.	 On-going projects - <u>Provide Evidence I.e. Award of Contracts</u> Three and below Projects of similar, nature complexity and magnitude 	
	Schedule of contractors equipment and transport (proof or evidence of ownership/Lease)	
	a) Relevant Transport (at least 2No.)Means of transport	
4.	 b) Relevant Equipment (at least 6No.) The Equipment includes but not limited to the following; Motor and Phase Rotation Indicator Digital Earth Loop Tester Insulation Continuity Tester Digital Earth Resistance Tester Multimeter and Clamp Meter Electrician 's Tool Kit Has relevant equipment for works being tendered 	
5.	Litigation History Duly Filled	
	COMPLIANCE STATUS	

B) COMPLIANCE WITH TECHNICAL SPECIFICATIONS

Note:

On compliance with Technical Specifications, bidders shall supply equipment/items which comply with the technical specifications set out in the bid document. In this regard, the bidder will be required to submit relevant technical brochure/catalogues with the tender document, highlighting (using a mark-pen or highlighter) the Catalogue Number/model of the proposed items. Such brochures/ catalogues should indicate comprehensive relevant data of the proposed equipment/items which should include but not limited to the following:

- (i) Standards of manufacture;
- (ii) Performance ratings/characteristics;
- (iii) Material of manufacture;
- (iv) Electrical power ratings; and
- (v) All other requirements as indicated in the technical specifications of the bid.

The bids will then be analyzed, using the information in the technical brochures, to determine compliance with <u>technical specifications</u> for the works/items as indicated in the tender document. Bidders not complying with **any** of the <u>technical specifications</u> shall be adjudged technically non-responsive while those meeting all technical specifications shall be considered technically responsive.

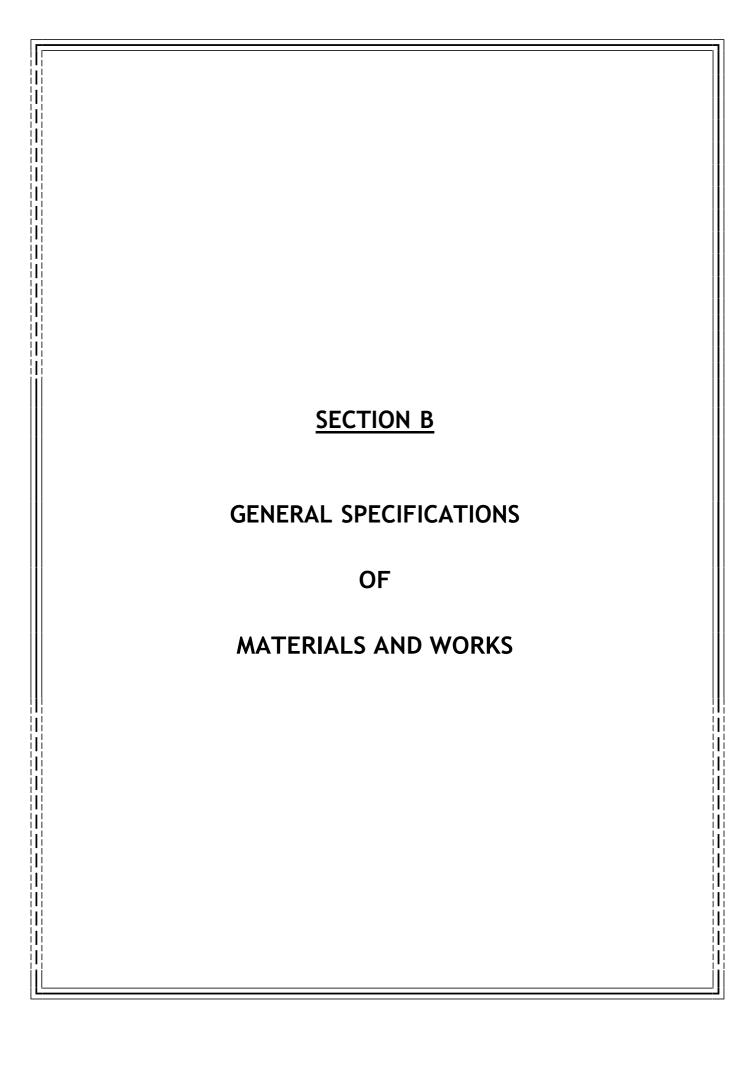
The tenderer shall also fill in the Technical Schedule as specified in the tender document for Equipment and Items indicating the Country of Origin, Model/Make/Manufacturer and catalogue numbers of the Items/Equipments they propose to supply.

Tender Evaluation Committee to evaluate compliance to all technical specifications (Electrical, Data, Voice & Access Control Installation Works) as detailed in the Section D (Particular specs) of this document

TABLE 2: Compliance with Technical Specifications

Item	Description	Compliance ∫ or X
1.	Lighting Fittings	
2.	Switches or Sockets	
3.	Smoke & Heat Detectors	
4.	Fire Alarm Control Panel	
5.	Network Switches	
6.	Wireless Access Points	
7.	CAT 6A Cable	
8.	Un-interruptible Power Supply (UPS)	
9.	Fiber Optic Cable	
10.	Data Cabinets	
11.	IP Based Single Door Access Controller	
12.	IP-PABX System	
	COMPLIANCE STATUS	

The tenderers who do not satisfy any of the above mandatory requirements shall be considered Non-Responsive and their tenders will not be evaluated further.



GENERAL SPECIFICATIONS OF MATERIALS AND WORKS - ELECTRICAL INSTALLATION WORKS

- 1. General
- 2. Standard of Materials
- 3. Workmanship
- 4. Procurement of Materials
- 5. Shop Drawings
- 6. Record Drawings
- 7. Regulations and Standards
- 8. Setting out Works
- 9. Position of Electrical Plant and Apparatus
- 10. M.C.B Distribution Panels and Consumer Units
- 11. Fused Switchgear and Isolators
- 12. Conduits and Conduit Runs
- 13. Conduit Boxes and Accessories
- 14. Labels
- 15. Earthing
- 16. Cables and Flexible Cords
- 17. Armoured PVC Insulated and Sheathed Cables
- 18. Cable Supports; Markers and Tiles
- 19. PVC Insulated Cables
- 20. Heat Resisting Cables
- 21. Flexible Cords
- 22. Cable Ends and phase Colours
- 23. Cable Insulation Colours
- 24. Sub-circuit Wiring
- 25. Space Factor

- 26. Insulation
- 27. Lighting Switches
- 28. Sockets and Switched sockets
- 29. Fused Spur Boxes
- 30. Cooker Outlets
- 31. Connectors
- 32. Lamp holders
- 33. Lamps
- 34. Lighting Fittings Street Lighting Lanterns
- 35. Position of Points and Switches 36.
- Street/Security Lighting Columns
- 37. Timing Control Switch
- 38. Wiring System for Street Lighting
- 39. Metal control Pillar
- 40. Current Operated Earth leakage circuit breaker
- 41. MV Switchboard
- 42. Steel Conduits and Steel Trunking
- 43. Testing on Site

1. GENERAL

This specification is to be read in conjunction with the drawings which are issued with it. Bills of quantities shall be the basis of all additions and omissions during the progress of the works.

2. STANDARD OF MATERIALS

Where the material and equipment are specifically described and named in the Specification followed by approved equal, they are so named or described for the purpose of establishing a standard to which the sub-contractor shall adhere.

Should the Sub-contractor install any material not specified herein before receiving approval from the proper authorities, the Engineer shall direct the Sub-contractor to remove the material in question immediately. The fact that this material has been installed shall have no bearing or influence on the decision by the Engineer.

All materials condemned by the Engineer as not approved for use, are to be removed from the premises and suitable materials delivered and installed in their place at the expense of the Subcontractor. All materials required for the works shall be new and the best of the respective kind and shall be of a uniform pattern.

3. WORKMANSHIP

The workmanship and method of installation shall conform to the best standard practice. All work shall be performed by a skilled tradesman and to the satisfaction of the Engineer. Helpers shall have qualified supervision.

Any work that does not in the opinion of the Engineer conform to the best standard practice will be removed and reinstated at the Sub-contractor's expense.

Permits, Certificates or Licenses must be held by all tradesmen for the type of work; in which they are involved where such permits, certificates or licenses exist under Government legislation.

4. PROCUREMENT OF MATERIALS

The sub-contractor is advised that no assistance can be given in the procurement or allotment of any materials or products to be used in and necessary for the construction and completion of the work.

Sub-contractors are warned that they must make their own arrangements for the supply of materials and/or products specified or required.

5. SHOP DRAWINGS

Before manufacture or Fabrication is commenced the sub-contractor shall submit Two copies of detailed drawings of all control pillars, meter cubicles, medium voltage switchboards including their components showing all pertinent information including sizes, capacities, construction details, etc., as may be required to determine the suitability of the equipment for the approval of the Engineer. Approval of the detailed drawings shall not relieve the sub-contractor of the full responsibility of errors or the necessity of checking the drawings himself or of furnishing the materials and equipment and performing the work required by the plans and specifications.

6. RECORD DRAWINGS

These diagrams and drawings shall show the completed installation including sizes, runs and arrangements of the installation. The drawings shall be to scale not less than 1:50 and shall include plan views and section.

The drawings shall include all the details which may be useful in the operation, maintenance or subsequent modifications or extensions to the installation.

Three sets of diagrams and drawings shall be provided, all to the approval of the Engineer.

One coloured set of line diagrams relating to operating and maintenance instructions shall be framed and, mounted in a suitable location.

7. REGULATIONS AND STANDARDS

All work executed by the Sub-contractor shall comply with the current edition of the "Regulations" for the Electrical Equipment of Buildings, issued by the Institution of Electrical Engineers, and with the Regulations of the Local Electricity Authority.

Where the two sets of regulations appear to conflict, they shall be clarified with the Engineers. All materials used shall comply with relevant Kenya Bureau of Standards Specification.

8. SETTING OUT WORK

The sub-contractor at his own expenses; is to set out works and take all measurements and dimensions required for the erection of his materials on site; making any modifications in details as may be found necessary during the progress of the works, submitting any such modifications or alterations in detail to the Engineer before proceeding and must allow in his Tender for all such modifications and for the provision of any such sketches or drawings related thereto.

9. POSITIONS OF ELECTRICAL PLANT AND APPARATUS

The routes of cables and approximate positions of switchboards etc, as shown on the drawings shall be assumed to be correct for purpose of Tendering, but exact positions of all electrical Equipment and routes of cables must be agreed on site with the Engineer before any work is carried out.

10. MCB DISTRIBUTION PANELS AND CONSUMER UNITS

All cases of MCB Panels and consumer units shall be constructed in heavy gauge sheet with hinged covers.

Removable undrilled gland plates shall be provided on the top and bottom of the cases. Miniature circuit breakers shall be enclosed in moulded plastic with the tripping mechanism and arc chambers separated and sealed from the cable terminals.

The operating dolly shall be tripfree with a positive movement in both make and break position. Clear indication of the position of the handle shall be incorporated.

The tripping mechanism shall be on inverse characteristic to prevent tripping in temporary overloads and shall not be affected by normal variation in ambient temperature.

A locking plate shall be provided for each size of breaker; A complete list of circuit details on typed cartridge paper glued to stiff cardboards and covered with a sheet of Perspex, and held in position with four suitable fixings, shall be fitted to the inner face of the lids of each distribution panel. The appropriate MCB ratings shall be stated on the circuit chart against each circuit in use: Ivorine labels shall be secured to the insulation barriers in such a manner as to indicate the number of the circuits shown on the circuit chart.

Insulated barriers shall be fitted between phases, and neutrals in all boards, and to shroud live parts.

Neutral cables shall be connected to the neutral bar in the same sequence as the phase cables are connected to the MCB's. This shall also apply to earth bars when installed.

11. FUSED SWITCHGEAR AND ISOLATORS

All fused switchgear and isolators whether mounted on machinery, walls or industrial panels shall conform to the requirements of KS 04 – 226 PART: 1: 1985.

All contacts are to be fully shrouded and are to have a breaking capacity on manual operations as required by KS 04 - 182: 1980.

Fuse links for fused switches are to be of high rupturing capacity cartridge type, conforming to KS 04 - 183: 1978.

Isolators shall be load breaking/fault making isolators.

Fused switches and isolators are to have separate metal enclosures. Mechanical interlocks are to be provided between the door and main switch operating mechanism so arranged that the door may not be opened with the switch in the 'ON' position. Similarly; it shall not be possible to close the switch with the door open except that provision to defeat the mechanical interlock and close the switch with the door in the open position for test purposes. The 'ON' and 'OFF' positions of all switches and isolators shall be clearly indicated by a mechanical flag indicator or similar device. In T.P & N fused switch units, bolted neutral links are to be fitted.

12. CONDUITS AND CONDUIT RUNS

Conduit systems are to be installed so as to allow the loop-in system of wiring:

All conduits shall be black rigid super high impact heavy gauge class 'A' PVC in accordance with KS 04 - 179: 1988 and IEE Regulations. No conduit less than 20mm in diameter shall be used anywhere in this installation.

Conduit shall be installed buried in plaster work and floor screed except when run on wooden or metal surface when they will be installed surface supported with saddles every 600mm. Conduit run in chases shall be firmly held in position by means of substantial pipe hooks driven into wooden plugs.

The Sub-contractor's attention is drawn to the necessity of keeping all conduits entirely separate from other piping services such as water and no circuit connections will be permitted between conduits and such pipes.

All conduits systems shall be arranged wherever possible to be self-draining to switch boxes and conduit outlet points for fittings:

The systems, when installed and before wiring shall be kept plugged with well-fitting plugs and when short conduit pieces are used as plugs, they shall be doubled over and tied firmly together with steel wire; before wiring all conduit systems shall be carried out until the particular section of the conduit installation is complete in every respect.

The sets and bends in conduit runs are to be formed on site using appropriate size bending springs and all radii of bends must not be less than 2.5 times the outside diameter of the conduit. No solid or inspection bends, tees or elbows will be used.

Conduit connections shall either be by a demountable (screwed up) assembly or adhesive fixed and water tight by solution. The tube and fittings must be clean and free of all grease before applying the adhesive. When connections are made between the conduit and switch boxes, circular or non-screwed boxes, care shall be taken that no rough edges of conduit stick out into the boxes.

Runs between draw in boxes are not to have more than two right angle bends or their equivalent. The sub-contractor may be required to demonstrate to the Engineers that wiring in any particular run is easily withdrawable and the sub-contractor may, at no extra cost to the contract; be required to install additional draw-in boxes required. If conduit is installed in straight runs in excess of 6000mm, expansion couplings as manufactured by Egatube shall be used at intervals of 6000mm.

Where conduit runs are to be concealed in pillars and beams, the approval of the Structural Engineer, shall be obtained. The sub-contractor shall be responsible for marking the accurate position of all holes chases etc, on site, or if the Engineer so directs, shall provide the Main Contractor with dimensional drawings to enable him to mark out and form all holes and chases. Should the sub-contractor fail to inform the main contractor of any inaccuracies in this respect they shall be rectified at the sub-contractor's expense.

It will be the Sub-contractor's responsibility to ascertain from site, the details of reinforced concrete or structural steelwork and check from the builder's drawings the positions of walls, structural concrete and finishes. No reinforced concrete or steelwork may be drilled without first obtaining the written permission of the Structural Engineer.

The drawings provided with these specifications indicate the appropriate positions only of points and switches, and it shall be the Sub-Contractors responsibility to mark out and centre on site the accurate positions where necessary in consultation with the Architect and the Engineer. The sub-contractor alone shall be responsible for the accuracy of the final position.

13. CONDUIT BOXES AND ACCESSORIES

All conduit outlets and junction boxes are to be either malleable iron and of standard circular pattern of the appropriate type to suit saddles being used or super high impact PVC manufactured to KS 04 - 179 : 1983.

Small circular pattern boxes are to be used with conduits up to and including 25mm outside diameter. Rectangular pattern adaptable boxes are to be used for conduits of 32mm outside diameter and larger. For drawing in of cables in exposed runs of conduit, standard pattern through boxes are to be used:

Boxes are to be not less than 50mm deep and of such dimensions as will enable the largest appropriate number of cables for the conduit sizes to be drawn in without excessive bending.

Outlet boxes for lighting fittings are to be of the loop-in type where conduit installation is concealed and the sub-contractor shall allow one such box per fitting, except where fluorescent fittings are specified when two such boxes per fitting shall be fitted flush with ceiling and if necessary fitted with break joint rings. Pattresses shall be fitted where required to outlets on surface conduit runs.

Adaptable boxes are two of PVC or mild steel (of not less than 12swg) and black enamelled or galvanised finish according to location. They shall be of square or oblong shape location. They shall be of square or oblong shape complete with lids secured by four 2 BA brass roundhead screws; No adaptable box shall be less than 75mm x 75mm x 50mm or larger than 300mm x 300mm x 75mm and shall be adequate in depth in relation to the size of conduit entering it. Conduits shall only enter boxes by means of conduit bushes.

14. LABELS

Labels fitted to switches and fuse boards; -

- (i) Shall be Ivorine engraved black on white.
- (ii) Shall be secured by R.H brass screws of same manufacturing throughout.
- (iii) Shall be indicated on switches:
 - a) Reference number of switch
 - b) Special current rating
 - c) Item of equipment controlled
- (iv) Shall indicate on MCB panels
 - a) Reference number
 - b) Type of board, i.e.; lighting, sockets, etc.
 - c) Size of cable supplying panel
 - d) where to isolate feeder cable
- (v) Shall be generally not less than 75mm x 50mm.

15. EARTHING

The earthing of the installation shall comply with the following requirements; -

(i) It shall be carried out in accordance with the appropriate sections of the current edition of the Regulations, for the Electrical Equipment of Buildings issued by Institute of Electrical Engineers of Great Britain.

- (ii) At all main distribution panels and main service positions a 25mm x 3mm minimum cross sectional area Copper tape shall be provided and all equipment including the lead sheath and armouring of cables, distribution boards and metal frames shall be bonded thereto.
- (iii) The earth tape in Sub-clause (ii) shall be connected by means of a copper tape or cable of suitable cross sectional area to an earth electrode which shall be a copper earth rod (see later sub-clause).
- (iv) All tapes to be soft high conductivity copper, untinned except where otherwise specified and where run underground on or through walls, floors, etc., it shall be served with corrosion resisting tape or coated with corrosion compound and braided
- (v) Where the earth electrode is located outside the building a removable test link shall be provided inside the building as near as possible to the point of entry to the tape, for isolating the earth electrode for testing purposes.
- (vi) Earthing of sub-main equipment shall be deemed to be satisfactory where the submain cables are M.I.C.S. or conduit with separate earth wire, and installation is carried out in accordance with the figures stated in the current edition of the I.E.E Regulations.
- (vii) Where an earth rod is specified (see Sub-clause (iii) it shall be proprietary manufacture, solid hand drawn copper of 15mm diameter driven into the ground to a minimum depth of 3.6M. It shall be made up to 1.2m sections with internal screw and socket joints and fitted with hardened steel tip and driving cap.
- (viii) Earth plates will not be permitted
- (ix) Where an earth rod is used the earth resistance shall be tested in the manner described in the current edition of the IEE Regulations, by the Sub-Contractor in the presence of the Engineer and the Sub-Contractor shall be responsible for the supply of all test equipment.
- (x) Where copper tape is fixed to the building structure it shall be by means of purpose made non-ferrous saddles which space the conductor away from the structure a minimum distance of 20mm. Fixings, shall be made using purpose made plugs; No fixings requiring holes to be drilled through the tape will be accepted.
- (xi) Joints in copper tape shall be tinned before assembly riveted with a minimum of two copper rivets and seated solid.
- (xii) Where holes are drilled in the earth tape for connection to items of equipment the effective cross sectional area must not be less than required to comply with the IEE regulations.
- (xiii) Bolts, nuts and washers for any fixing to the earth tape must be of non-ferrous material.
- (xiv) Attention is drawn to the need for the earthing metal parts of lighting fittings and for bonding ball joint suspension in lighting fittings.

16. CABLES AND FLEXIBLE CORDS

All cables used in this Sub-Contract shall be manufactured in accordance with the current appropriate Kenya standard Specification which are as follows:-

P.V.C. Insulated Cables and Flexible Cords --- Ks 04-192:1988

P.V.C Insulated Armoured Cables --- Ks 04-194:1990

Armouring of Electric cables --- Ks 04-290:1987

The successful Sub-Contractor will, at the Engineers discretion be required to submit samples of cables for the Engineers approval; the Engineer reserves the right to call for the cables of an alternative manufacture without any extra cost being incurred.

P.V.C. insulated cables shall be 500/1000 volt grade. No cables smaller than 1.5mm² shall be used unless otherwise specified. The installation and the finish of cables shall be as detailed in later clauses. The colour of cables shall conform to the details stated in the "Cable Braid and insulation Colours" Clause.

17. ARMOURED P.V.C. INSULATED AND SHEATHED CABLES:

Shall be 600/1000 volt grade manufactured to Ks 04-194:1988 and Ks 04-187/188 with copper stranded conductors.

The wire armour of the cable shall be used wholly as an earth continuity conductor and the resistance of the wire armour shall have a resistance not more than twice of the largest current carrying conductor of the cable.

P.V.C./S.W.A./P.V.C. cables shall be terminated using "Telecom" "B" type or approved equal or approved equal glands and a P.V.C. tapered sleeve shall be provided to shroud each gland.

18. CABLE SUPPORTS, MARKERS AND TILES

All PVC/SWA/PVC cables run inside the building shall be fixed in rising ducts or on ceilings by means of die cast cable hooks or clamps, of appropriate size to suit cables, fixed by studs and back nuts to their channel sections.

Alternatively, fixing shall be by BICC claw type cleating system with die-cast cleats and galvanised mild steel back straps or similar approved equal method. For one or two cables run together the cleats shall be fixed a special channel section supports or backstraps described above which shall in turn be secured to walls or ceilings of ducts by rawbolts.

In excessively damp or corrosive atmospheric conditions special finishes may be required and the Sub-contractor shall apply to the Engineer for further instructions before ordering cleats and channels for such areas.

The above type of hooks and clamps and channels or cleats and blackstraps shall also be used for securing cables in vertical ducts.

Cables supports shall be fixed at 600mm maximum intervals, the supports being supplied and erected under this Sub-contract. Saddles shall not be used for supporting cables nor any other type of fixing other than one of the two methods described above or other system which has received prior approval of the Engineer;

Cables are to be kept clear of all pipe work and the Sub-contractor shall work in close liaison with other services Sub-contractors.

The Sub-Contractor shall include for the provision of fixing of approved type coloured slip on cables end markers to indicate permanently the correct phase and neutral colours on all ends.

Provision shall be made for supplying and fixing approved non-corrosive metal cable markers to be attached to the outside of all PVC/SWA/PVC cables at 15mm intervals indicating cable size and distinction.

Where PVC/SWA/PVC cables are outside the building they shall be laid underground 750mm deep with protecting concrete interlocking cover tiles laid over which shall be provided and laid under this Sub-contract.

All necessary excavations and reinstatement of ground including sanding or trenches will be carried out by the Sub-Contractor, unless otherwise stated.

19. PVC INSULATED CABLES

Shall be of non-braided type as CMA reference $6491 \times 600/1000/1000$ -volt grade cables, or equal approved.

PVC cables shall conform to the details of the "Cables and Flexible cords" and "Cable Braid and Insulation Colours" clauses.

20. HEAT RESISTING CABLES

Final connections to cookers, water heaters, etc., shall be made using butyl rubber insulated cable as CMA reference 610 butyl (Single core 600/1000 Volt).

This type of cable shall be used in all instances where a temperature exceeding 100°F, but not exceeding 150°F is likely to be experienced. Final connections to all lighting fittings (and other equipment where a temperature in excess of 150°c likely to be experienced) shall be made using silicon rubber insulated cable or equal and approved.

21. FLEXIBLE CORDS

Shall be in accordance with the "Cable and Flexible Cords" clause. No cord shall be less than 24/0.2mm in size unless otherwise specified.

Circular white twin TRS flex shall be used for plain pendant fittings up to 100 watts. For all other types of lighting fittings, the flexible cable shall be silicone rubber insulated.

No polythene insulated flexible cable shall be used in any lighting fitting or other appliance (see "Heat Resisting Cables" Clause 30).

22. CABLE ENDS AND PHASE COLOURS

All cable ends connected up in switchgear, MCB panels etc, shall have the insulation carefully cut back and the ends sealed with Hellerman rubber slip on cable end markers.

The markers shall be of appropriate phase colour for switch and all other live feeds to the details of the "Cable Insulation Colours" clause. Black cable with black end markers shall only be used for neutral cables.

23. CABLE INSULATION COLOURS

Unless otherwise stated in later clauses the insulation colours shall be in accordance with the following table.

Where other systems are installed the cable colours shall be in accordance with the details stated in the appropriate clause.

<u>SYSTEM</u>	INSULATION COLOUR	<u>CABLE END</u> <u>MARKER</u>		
1) Main and Sub-Main				
a) Phase	Red	Red		
b) Neutral	Black	Black		
2) Sub-Circuits Single Phase				
a) Phase	Red	Red		
b) Neutral	Black	Black		

24. SUB-CIRCUIT WIRING

For all lighting and sockets wiring shall be carried out in the "looping in" system and there shall be no joints whatsoever. No lighting circuits shall comprise more than 20 points when protected by 10A MCB. Cables with different cross-section area of copper shall not be used in combination.

Lighting circuits P.V.C. cable.

(i) 1.5mm² for all lighting circuits indicated on the drawing.

Power circuits P.V.C cable (minimum sizes).

- (ii) 2.5mm² for one, two or three 5Amp sockets wired in parallel.
- (iii) 2.5mm² for one 15Amp socket.
- (iv) 2.5mm² for maximum of ten switched 13 Amp sockets wired from 30 Amp MCB.

The wiring sizes for lighting circuits and sockets are shown on the drawings. In such cases, the sizes shown on the drawings shall prevail over the sizes specified.

Wiring sizes for other appliances shall be shown on the drawing or specified in later clauses of this specification.

25. SPACE FACTOR

The maximum number of cables that may be accommodated in a given size of conduit or trunking or duct is not to exceed the number in Tables B.5 and B.6 or as stated in Regulation B.91, B.117 and B.118 of the I.E.E Regulations whichever is appropriate.

26. INSULATION

The insulation resistance to earth and between poles of the whole wiring system, fittings and lumps, shall not be less than the requirements of the latest edition of the I.E.E Regulations. Complete tests shall be made on all circuits by the Sub-contractor before the installations are handed over.

A report of all tests shall be furnished by the Sub-Contractor to the Engineer. The Engineer will then check test with his own instruments if necessary.

27. LIGHTING SWITCHES

These shall be mounted flush with the walls, shall be contained in steel or alloy boxes and shall be of the gangs' ratings and type shown in the drawings. They shall be as manufactured by M.K. Electrical Ltd., or other equal and approved to KS 04 - 247: 1988

28. SOCKETS AND SWITCHED SOCKETS

These shall be flush pattern in steel/pvc box and shall be of the gangs and type specified in the drawings.

They shall be 13- Amp, 3-pin, shuttered, switched and as manufactured by "M.K. Electrical Co. Ltd.", or other approved equal to KS 04 - 246: 1987

29. FUSED SPUR BOXES

These shall be flush, D.P switched as in steel/pvc box and of type and make specified in the drawings complete with pilot light and as manufactured by "M. K. Electrical Company Ltd", or other approved equal. KS 04 - 247: 1988

30. COOKER OUTLETS

These shall be flush mounted with 13-A switched socket outlet and neon indicator Lamps.

The cooker control units shall be as manufactured by "M.K. Electrical Company Ltd", or other approved equal KS 04 - 247: 1988

31. CONNECTORS

Shall be specified in the drawings and appropriate rating. These shall be fitted at all conduit box lighting point outlets for jointing of looped P.V.C cables with flexible cables of specified quality.

32. LAMPHOLDERS

Shall be of extra heavy H.O skirted and shall be provided for every specified lighting fitting and shall be B.C;, E.S;, or G.E.S as required. All E.S. and G.E.S. holders shall be heavy brass type (except for plain pendants where the reinforced bakelite type shall be used). The screwed cap of the E.S and G.E.S. holders shall be connected to the neutral.

Where lampholders are supported by flexible cable, the holders shall have "cord grip" arrangements and in the case of metal shades earthing screws shall be provided on each of the holders.

The Sub-Contractor must order the appropriate type of holder when ordering lighting fittings, to ensure that the correct types of holders are provided irrespective of the type normally supplied by the manufacturers.

33. LAMPS

All lamps shall be suitable for normal stated supply voltage and the number and sizes of lamps detailed on the drawings shall be supplied and fixed. The Sub-Contractor must verify the actual supply voltage with the supply authority before ordering the lamps.

Tungsten filament lamps shall be manufactured in accordance with KS 04 - 112:1978 for general service lamps and KS 04 - 307:1985 for lamps other than general services. Tubular fluorescent lamps shall comply with KS 04 - 464:1982

Pearl lamps shall be used in all fittings unless otherwise specified.

34. LIGHTING FITTINGS AND STREET LIGHTING LANTERNS

This Sub-Contract shall include for the provision, handling charges, taking the delivery, safe storage, wiring (including internal wiring) assembling and erecting of all lighting fittings shown on the drawings.

All fittings and pendants shall be fixed to the conduit boxes with brass R/H screws. These to be in line with metal finish of fittings. The lighting fittings are detailed for the purpose of establishing a high standard of finish and under no circumstances will substitute fittings be permitted.

In case of rectangular shaped ceiling fittings, the extreme ends of the fittings shall be secured to suitable support in addition to the central conduit box fittings. Supports shall be provided and fixed by the Sub-Contractor.

The whole of the metal work of each lighting fittings shall be effectively bonded to earth. In the case of ball and/or knuckle joints short lengths of flexible cable shall be provided, bonded to the metal work on either side of the joints. If the above provisions are not made by the manufacturers -, the Sub-contractor shall include cost of additional work necessary in his tender. See "Flexible Cords" clause for details of internal wiring of lighting fittings.

Minimum size of internal wiring shall be 20/0.20mm (23/0067). Each lighting fitting shall be provided with number type and size of lamps as detailed on the drawings. It is to be noted that some fittings are suspended as shown on the drawings.

Where two or more points are shown adjacent to each other on the drawings, e.g. socket outlet and telephone outlet, they shall be lined up vertically or horizontally on the centre lines of the units concerned.

Normally, the units shall be lined up on vertical centre lines, but where it is necessary to mount units at low level they shall be lined up horizontally.

35. POSITIONS OF POINTS AND SWITCHES

Although the approximate positions of all points are shown on the drawings, enquiry shall be made as to the exact positions of all M.C.B panels, lighting points, socket outlets etc, before work is actually commenced. The Sub-contractor must approach the Architect with regard to the final layout of all lights on the ceiling and walls.

The Sub-contractor must consult with the Engineer in liaison with the Clerk of Works, or the General Foreman on site regarding the positions of all points before fixing any conduit etc. The Sub-Contractor shall be responsible for all alterations made necessary by the non-compliance with the clause.

36. STREET/SECURITY OUTDOOR LIGHTING COLUMNS:

The column shall be at a minimum of 225mm in the ground on 75mm thick concrete foundations and the pole up to 150mm shall be surrounded with concrete. The top bracket and plain section of the columns shall be common to and interchangeable with all brackets with maximum mismatching tolerance of 3mm between any pole and bracket. After manufacture and before erection the columns shall be treated with an approved mordant solution which shall be washed off and the whole allowed to dry. Thereafter, the columns shall be painted with one undercoat and two coats of gloss paint to an approved colour. All columns shall be complete with fused cut-outs.

37. TIMING CONTROL SWITCH

These shall be installed where shown on the drawings. Photocell timing control circuits which will operate 'on' with a specified level of darkness and 'off' with a given level of light. The initial adjustment will be done with approval of the Electrical Engineer.

38. WIRING SYSTEM FOR STREET LIGHTING

Cables shall be as indicated on the drawings, and shall be laid in a cable trench 450mm deep along the road sides and 600mm deep across the roads and 900mm away from the road kerb or 1500mm away from the edges of the road. 'Loop-in' and 'Loop-out' arrangement shall be used at every pole. Wiring to the lanterns on each pole shall be with 1.5mm² PVC twin insulated and sheathed cable with earth wire shall be laid at least 600mm below the finished road level on a compact bed of murram at least 50mm thick and covered with a concrete surrounded 150mm thick.

39. METAL CONTROL PILLAR

These shall be metal clad and fabricated as per contract drawings and specification. The Sub-Contractor shall supply, install, test and commission control pillars including supplying, fixing connecting switchgears as detailed on the appropriate drawings.

40. CURRENT OPERATED EARTH LEAKAGE CIRCUIT BREAKER

Current operated earth leakage circuit breaker shall conform to B.S.S. 4293:68 rated at 240 volts D.P. 50 cycles A.C. Mains.

The breaker shall be provided with test switch and fitted in weather proof enclosure for surface mounting. The rated load current and earth fault operating current shall be as specified in the drawings. These shall be as manufactured by Crabtree, Siemens or other equal and approved.

41. M.V. SWITCHBOARD AND SWITCHGEAR

The switchboard shall be manufactured in accordance with KS04-226 which co-ordinates the requirements for electrical power switchgear and associated apparatus. It is not intended that this K.S. should cover the requirements for specified apparatus for which separate Kenyan Standard exist. All equipment and material used in the switchboard shall be in accordance with the appropriate Kenya Standard.

The switchboard shall comprise the equipment shown on the drawings together with all current transformers, auxiliary fuses, labels, small wiring and interconnections necessary for the satisfactory operation of the switchboard.

The Switchboard shall be of the flush fronted, enclosed, metal clad type with full front or rear access as called for in the particular specifications, suitable for indoor use, sectionalized as necessary to facilitate transport and erection. The maximum height of the switchboard is to be approximately 2.0 metres. A suitable connection chamber containing all field terminals shall be provided at the top or bottom of the switchboard as appropriate.

Before manufacture, the Sub-Contractor shall submit to the consulting Engineer for approval of detailed drawings showing the layout, construction and connection of the switchboard.

All bus-bars and bus-bar connections shall consist of high conductivity copper and be provided in accordance with KS 04-226: 1985. The bus-bars shall be clearly marked with the appropriate phase and neutral colours which should be red, yellow, blue for the phases and black for neutral. The bus-bars shall be so arranged in the switchboard that the extensions to the left and right may be made in the future with ease should the need arise.

Small wiring, which will be neatly arranged and cleated, shall be executed in accordance with B.S. 158 and the insulation of the wiring shall be coloured according to the phase or neutral connection.

Switches and fuse switches, shall be in strict accordance with KS04-183:1978 Class 2 switches. Means of locking the switch in the "OFF" position shall be provided.

All fuse switches shall comply with KS04-183:1978, PARTS 2 and 3 a fault rating at least equal to the fault rating of the switchboard in which they are installed. Cartridge fuse links to KS 04-183:1978 category A.C. 46, class Q1 and fusing factor not exceeding 1.5 shall be supplied with each fused switch.

Mounting arrangements shall be such that individual complete fuse switches may be disconnected and withdrawn when necessary without extensive dismantling work.

When switches are arranged in their formation all necessary horizontal and vertical barriers shall be provided to ensure segregation from adjacent units. Means of locking the switch in the "OFF" position shall be provided.

42. STEEL CONDUITS AND STEEL TRUNKING

Conduits shall be of heavy gauge class "B" welded to Standard specification KS 04-180:1985. In no case will conduit smaller than 20mm diameter be used on the works. Conduits installed within buildings shall be black enamelled finish except where specified otherwise. Where installed externally or in damp conditions they shall be galvanised. Conduit fittings, accessories or equipment used in conjunction with galvanised conduits shall also be galvanised or otherwise as approved by the service engineer.

Metal trunking shall be fabricated from mild steel of not less than 18 swg. All sections of trunking shall be rigidly fixed together and attached to the framework or fabric or the building at intervals of not less than 1.2m. Joint trunking shall not overhang fixing points by more than 0.5m.

All trunking shall be made electrically continuous by means of 25×3 mm copper links across each joint and where the trunking is galvanised, the links shall be made by galvanised flat iron strips.

All trunking fittings (i.e. Bends, tees, etc) shall leave the main through completely clear of obstructions and continuously open except through walls and floors at which points suitable fire resisting barriers shall be provided as may be necessary. The inner edge of bends and tees shall be chamfered where cables larger than 35mm² are employed.

Where trunking passes through ceilings and walls the cover shall be solidly fixed to 150mm either side of ceilings and floors and 50mm either side of walls.

Screws and bolts securing covers to trunking or sections of covers together shall be arranged so that damage to cables cannot occur either when fixing covers or when installing cables in the trough.

Where trunking is used to connect switchgear of fuseboards, such connections shall be made by trunking fittings manufactured for this purpose and not by multiple conduit couplings.

Where vertical sections of trunking are used which exceed 4.5m in length, staggered tie off points shall be provided at 4.5m intervals to support the weight of cables.

Unless otherwise stated, all trunking systems shall be painted as for conduit.

Where a wiring system incorporates galvanised conduit and trunking, the trunking shall be deemed to be galvanised unless specified otherwise.

The number of cables to be installed in trunking shall be such as to permit easy drawing in without damage to the cables, and shall in no circumstances be such that a space factor of 45% is exceeded.

Conduit and trunking shall be mechanically and electrically continuous. Conduit shall be tightly screwed between the various lengths so that they but at the socketed joints. The internal edges of conduit and all fittings shall be smooth, free from burrs and other defects.

Oil and any other insulating substance shall be removed from the screw threads; where conduits terminate in fuse-gear, distribution boards, adaptable boxes, non-spouted switchboxes, etc., they shall, unless otherwise stated, be connected thereto by means of smooth bore male brass bushes, compression washers and sockets. All exposed threads and abrasions shall be painted using an oil paint for black enameled tubing and galvanizing paint for galvanised tubing immediately after the conduits are erected. All bends and sets shall be made cold without altering the section of the conduit.

The inner radius of the bed shall not be less than four (4) times the outside diameter of the conduit. Not more than two right angle bends will be permitted without the inter-position of a draw-in-box. Where straight runs of conduit are installed, draw-in-boxes shall be provided at distances not exceeding 15mm. No tees, elbows, sleeves, either of inspection or solid type, will be permitted.

Conduit shall be swabbed out prior to drawing in cables, and they shall be laid so as to drain of all condensed moisture without injury to end connections.

Conduits and trunking shall be run at least 150mm clear of hot water and steam pipes, and at least 75mm clear of cold water and other services unless otherwise approved by the services engineer.

All boxes shall conform to KS 04 - 668: 1986, to be of malleable iron, and black enamelled or galvanised according to the type of conduit specified. All accessory boxes shall have threaded brass inserts.

Box lids where required shall be heavy gauge metal, secured by means of zinc plated or cadmium plated steel screws.

All adaptable boxes and lids of the same size shall be interchangeable.

Boxes used on surface work are to be tapped or drilled to line up with the conduit fixed in distance type saddles allowing clearance between the conduit and wall without the need for setting the conduit.

Where used in conjunction with mineral insulated copper sheathed cable, galvanized boxes shall be used and painted after erection.

Draw-in boxes in the floors are generally to be avoided but where they are essential they must be grouped in positions approved by the services engineer and covered and by the suitable floor traps, with non-ferrous trays and covers.

The floor trap covers are to be recessed and filled in with a material to match the floor surface.

The Sub-contractor must take full responsibility for the filling in of all covers, but the filling in material will be supplied and the filling carried out by the main building contractor.

Where buried in the ground outside the building the whole of the buried conduit is to be painted with two coats of approved bitumastic composition before covering up.

Where run on the surface, unpainted fittings and joints shall be painted with two coats of oil bound enamel applied to rust and grease free metalwork.

43. TESTING ON SITE

The Sub-contractor shall conduct during and at the completion of the installation and, if required, again at the expiration of the maintenance period, tests in accordance with the relevant section of the current edition of the Regulations for the electrical equipment of buildings issued by the I.E.E of Great Britain, the Government Electrical Specification and the Electric Supply Company's By-Laws.

- (a) Tests shall be carried out to prove that all single pole switches are installed in the 'live' conductor.
- (c) Tests shall be carried out to prove that all socket outlets and switched socket outlets are connected to the 'live' conductor in the terminal marked as such, and that each earth pin is effectively bonded to the earth continuity system. Tests shall be carried out to verify the continuity of all conductors of each 'ring' circuit.
- (d) Phase tests shall be carried out on completion of the installation to ensure that correct phase sequence is maintained throughout the installation. Triplicate copies of the results of the above tests shall be provided within 14 days of the witnessed tests and the Subcontractor will be required to issue to the service engineer the requisite certificate upon completion as required by the regulations referred to above.
- (e) Any faults, defects or omissions or faulty workmanship, incorrectly positioned or installed parts of the installation made apparently by such inspections or tests shall be rectified by the Sub-contractor at his own expense.
- (f) The Sub-contractor shall provide accurate instruments and apparatus and all labour required to carry out the above tests. The instruments and apparatus shall be made available to the services engineer to enable him to carry out such tests as he may require.
- (g) The Sub-contractor shall generally attend on other contractors employed on the project and carry out such electrical tests as may be necessary.
- (h) The Sub-contractor shall test to the services engineer's approval and as specified elsewhere in this specification or in standards and regulations already referred to, all equipment, plant and apparatus forming part of the works and before connecting to any power or other supply and setting to work.
- (i) Where such equipment, etc., forms part of or is connected to a system whether primarily or of an electrical nature or otherwise (e.g. air conditioning system) the Sub-contractor shall attend on and assist in balancing, regulating testing and commissioning, or if primarily an electrical or other system forming part of works, shall balance, regulate, test and commission the system to the service engineer's approval.

APPENDIX TO GENERAL SPECIFICATIONS OF MATERIALS AND WORKS

The electrical sub-contractor shall comply with the following: -

- 1. Government Electrical Specifications No. 1 and No. 2.
- 2. All requirements of Kenya Power and Lighting Company Limited, and Communications Authority of Kenya (CA).

GENERAL SPECIFICATIONS OF MATERIALS AND WORKS - ICT INSTALLATION WORKS

- 1. General
- 2. Standard of Materials
- 3. Workmanship
- 4. Procurement of Materials
- 5. Record Drawings
- 6. Regulations and Standards
- 7. Setting out Works
- 8. Testing on Site

a. GENERAL

This specification is to be read in conjunction with the drawings which are issued with it. Bills of quantities shall be the basis of all additions and omissions during the progress of the works.

b. STANDARD OF MATERIALS

Where the material and equipment are specifically described and named in the Specification followed by approved equal, they are so named or described for the purpose of establishing a standard to which the sub-contractor shall adhere.

Should the Sub-contractor install any material not specified herein before receiving approval from the proper authorities, the Engineer shall direct the Sub-contractor to remove the material in question immediately. The fact that this material has been installed shall have no bearing or influence on the decision by the Engineer.

All materials condemned by the Engineer as not approved for use, are to be removed from the premises and suitable materials delivered and installed in their place at the expense of the Subcontractor. All materials required for the works shall be new and the best of the respective kind and shall be of a uniform pattern.

c. WORKMANSHIP

The workmanship and method of installation shall conform to the best standard practice. All work shall be performed by a skilled tradesman and to the satisfaction of the Engineer. Helpers shall have qualified supervision.

Any work that does not in the opinion of the Engineer conform to the best standard practice will be removed and reinstated at the Sub-contractor's expense.

Permits, Certificates or Licenses must be held by all tradesmen for the type of work; in which they are involved where such permits, certificates or licenses exist under Government legislation.

d. PROCUREMENT OF MATERIALS

The sub-contractor is advised that no assistance can be given in the procurement or allotment of any materials or products to be used in and necessary for the construction and completion of the work.

Sub-contractors are warned that they must make their own arrangements for the supply of materials and/or products specified or required.

e. RECORD DRAWINGS

These diagrams and drawings shall show the completed installation including sizes, runs and arrangements of the installation. The drawings shall be to scale not less than 1:50 and shall include plan views and section.

The drawings shall include all the details which may be useful in the operation, maintenance or subsequent modifications or extensions to the installation.

Three sets of diagrams and drawings shall be provided, all to the approval of the Engineer.

One coloured set of line diagrams relating to operating and maintenance instructions shall be framed and, mounted in a suitable location.

f. REGULATIONS AND STANDARDS

All work executed by the Sub-contractor shall comply with the current edition of the "Regulations" for the Electrical Equipment of Buildings, issued by the Institution of Electrical Engineers, Electric Power Act, Kenya Bureau of Standards (KEBS), Institution of Electrical Engineers (I.E.E) Wiring Regulations, Current recommendation of CCITT and CCIR, and with the Regulations of the Local Electricity Authority and the Communications Authority of Kenya (CAK)

Where the two sets of regulations appear to conflict, they shall be clarified with the Engineers. All materials used shall comply with relevant Kenya Bureau of Standards Specification.

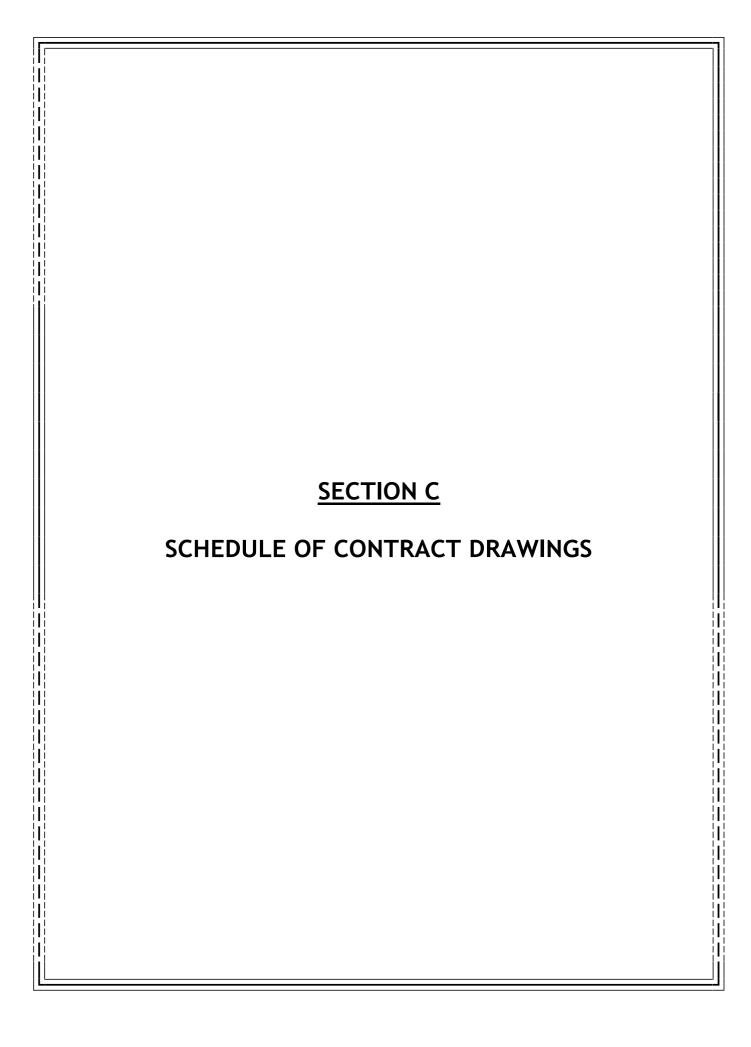
g. SETTING OUT WORK

The sub-contractor at his own expenses; is to set out works and take all measurements and dimensions required for the erection of his materials on site; making any modifications in details as may be found necessary during the progress of the works, submitting any such modifications or alterations in detail to the Engineer before proceeding and must allow in his Tender for all such modifications and for the provision of any such sketches or drawings related thereto.

h. TESTING ON SITE

The Sub-contractor shall conduct during and at the completion of the installation and, if required, again at the expiration of the maintenance period, tests in accordance with the relevant section of the current edition of the Regulations for the electrical equipment of buildings issued by the I.E.E of Great Britain, the Government Electrical Specification No. 1 and No.2, Electric Supply Company's By-Laws, Communications Authority of Kenya (CA) requirements or any other supplementary Regulations as may be produced by the engineer.

- (a) Any faults, defects or omissions or faulty workmanship, incorrectly positioned or installed parts of the installation made apparently by such inspections or tests shall be rectified by the Subcontractor at his own expense.
- (b) The Sub-contractor shall provide accurate instruments and apparatus and all labour required to carry out the above tests. The instruments and apparatus shall be made available to the services engineer to enable him to carry out such tests as he may require.



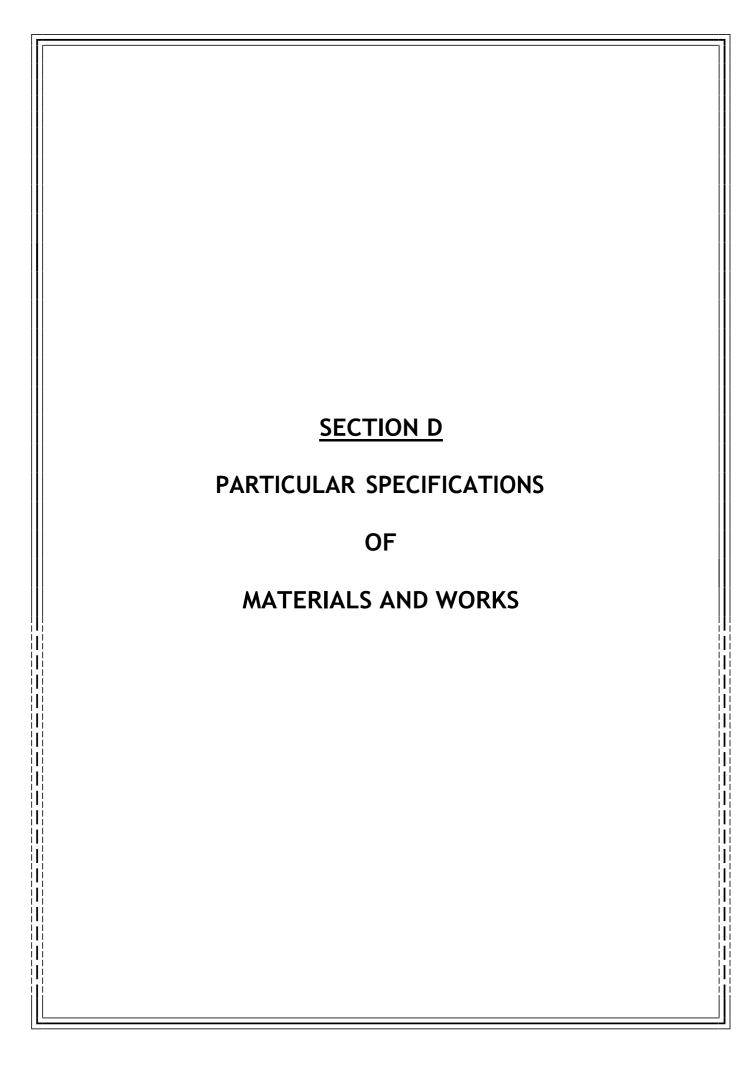
SCHEDULE OF CONTRACT DRAWINGS

DRAWING NO.	DRAWING TITLE
As shall be issued by the Engineer	

NOTE:

Tenderers are advised to inspect the electrical drawings at the office of the Chief Engineer (Electrical) - Ministry of Transport, Infrastructure, Public Works, Housing & Urban Development, State Department of Public Works, at Chief Engineer's (Electrical) office, Hill Plaza Building, Community area, Nairobi along Ngong road, during normal working hours.

The drawings shall however be availed, on award of the tender, to the sub-contractor.



PARTICULAR SPECIFICATIONS

1.00 DESCRIPTION OF THE SITE

The site of the proposed works is at Nairobi, NSSF, Block A, 12th Floor.

2.00 DESCRIPTION OF THE SCOPE OF WORKS OF THE PROJECT

The works to be carried out under this sub-contract comprise supply, installation, testing and commissioning of the following: -

- a) Electrical Installation Works
- b) Structured Cabling Installation Works
- c) IP-PABX System Works
- d) Access Control System Works

3.00 MATERIALS FOR THE WORKS

Materials shall be as specified in Section B and in the Bills of Quantities of this document which shall be read in conjunction with contract drawings. Alternative materials shall be accepted only after approval by the Project Manager.

4.00 BROCHURES AND TECHNICAL LITERATURE FOR ELECTRICAL EQUIPMENT AND FITTINGS

For consideration and qualification, tenderers shall, at their own cost, provide coloured manufacturer's brochures detailing technical literature and specifications where applicable. Tenderers must enclose together with their submitted bids brochures detailing technical Literature and specifications of the electrical equipment & fittings. The brochures shall be used to evaluate the suitability of these items.

Any bid submitted without the brochures shall be considered technically non-responsive, and may subsequently be disqualified.

1.0 : PARTICULAR SPECIFICATIONS - ELECTRICAL INSTALLATION WORKS

1.1: PARTICULAR TECHNICAL SPECIFICATIONS - LED LIGHTING FIXTURES

1.11: Minimum Requirements General

Item No.	Parameters	Minimum Specifications	Proposed Solution
1.	Brand	State the brand, model and attach Technical Brochure (Mandatory)	
2.	Operation	 Voltage range: 180-260 V ac Frequency range: 50-60Hz Power factor ≥ 0.9 lagging Total Harmonic Distortion (THD)<15% Ambient temperature range -10 to +35°Operating Colour Consistency ≤ 5SDCM 	
3.	LED Luminous Flux Efficiency (Lumens/watt)	System efficacy >90 Lumens/Watt	
4.	Colour Rendering	>80% accurate	
5.	Power Factor	>0.9 lagging	
6.	Protection Function	Open Circuit and Short Circuit Protection	
7.	Life Expectancy	At least 50,000 Hours	
8.	Maximum Light Decay	15% in 5years Linear decay	
9.	Color Temperature	3000-6500K	
10.	THD	>10%	
11.	Working Humidity	10 to 90% RH6	

1.11: Minimum Requirements General Continued

Item No.	Parameters	Minimum Specifications	Proposed Solution
12.	Working Temperature	5 to 50 degree	
13.	Average Lighting Angle (Beam Angle)	>120 Degree	
14.	Make of LED		
15.	Lamp Starting Time	Instantaneous, Less than 2 Seconds	
16.	System Efficacy (%)	Greater than 90%	
17.	Ingress Protection	IP20, IP44 & IP65	
18.	Class of Protection	II	
19.	Light Output	Minimum 20 Lux when measured at the periphery of 4 meter diameter from a height of 4 meter. The illumination should be uniform without dark bands or abrupt variations, and soothing to the eye. Higher Light Output will be preferred	

2.0: PARTICULAR SPECIFICATIONS - ICT INSTALLATION WORKS

1.00 STRUCTURED CABLING WORKS

1.1. **NETWORK CABINETS**

DATA CABINET AND ACCESSORIES RACKS TECHNICAL SPECIFICATIONS		
Item	Minimum Specifications	Proposed Solution
Brand	State the brand, model and attach Technical Brochure (Mandatory)	
Product description	Rack -ventilated -(42U, 22U, 18U,15U,11U, 9U as per the BQ)	
Product type	Ventilated rack	
Rack sized	19"	
Dimensions	Minimum 600mm x 600mm to fit the active components	
Construction	 The front Clear Glass door, back door mesh door. Front/rear locking double section door, enable ventilation and reliable operation. Wire path on the top and bottom can be closed. High grade knob and lock. Wire groove with Wide cable manager on the two sides. Detachable composite structure, more convenient for being shipped Material: SPCC quality cold rolled powder coated steel Color: (Silk Grey) Surface finish: degrease, acid pickling, rust prevention and parkerizing, pure water cleaning, static electricity plastic painting 	
Power	 Pre-wired 240V AC conditioned grounded power circuit 6 Outlet Power Distribution Unit Included Supplied with Earth Bond Kit and Cage nuts 	
Standards	Comply with ANSI/EIA RS-310-D, IEC297-2, DIN41494; PART1, DIN41494; PART7, GB/T3047; 2-92STANDARD	

1.2. CABLES

i) HORIZONTAL CABLING

Category 6A UTP 4-Pair Cable		
Item	Minimum Specifications	Proposed Solution
Brand	State the brand, model (Mandatory)	
Construction	 UTP Nominal jacket OD: 8.5mm (0.33 in.) 0.58mm (0.02 in.) solid (non-tinned) copper Centre Isolation Member 	
Jacket	Sequential meter markings	
Wire characteristics	DC Resistance: <8.5 O/100m DC Resistance Unbalance: 2% Mutual Capacitance: 5.6 nF/100m Capacitance Unbalance:<160 pF/100m Characteristic Impedance(ohms):1 - 250 MHz: 100 ± 15% 100 - 750 MHz: 100 ± 22% NVP: 67% TCL: 30-10 log (f/100)dB PSANEXT: 62.5-15log(f/100)dB PSAACR-F:38.2-20log(f/100)dB Delay Skew: = 45ns	
Industry Compliance	 ISO/IEC 11801 Ed. 2.2 (Class EA) ISO/IEC 61156-5 (Category 6A) TIA-568-C.2 (Category 6A) LSOH: ISO/IEC 60332, IEC 60754, IEC 61034 EN50399 Class Eca 	
Physical Properties	Pulling Tension (max):110N (25 lbf) Bend Radius (min): 45.7mm (1.8 in.) Installation Temperature: 0 to 60°C (+32 to 140°F) Storage Temperature: -20 to 75°C (-4 to 167°F) Operating Temperature: -20 to 60°C (-4 to 140°F)	

ii) PATCH CORDS: Category 6A double-ended, stranded modular cord 1/2/

	Floor Distribution	
	In Cabinet and user work-station areas	
Item	Minimum specifications	Proposed Solution
Length	1 & 3 meters	
Brand	State the brand, model (Mandatory)	
Construction	MECHANICAL — PLUG Number of Plug Insertion Cycles: 2500 Min. Plug Retention Force: 50N (11.2 lbf) Plug Compatibility: Compatible with RJ45 Cable to Plug Tensile Strength (min.) 20 lbs.	
Jacket	Factory made	
Wire characteristics	MECHANICAL — CABLE (STRANDED) Wire Size Range (Nominal): 26 AWG 7x32 Stranded tinned copper Cable Construction: UTP dual jacketed Cable O.D. (nominal) 7.37mm (0.29 in.) outer, 6.43mm (0.25 in.) inner Wiring:T568A/B Jacket Type: CMG Bend Radius: 25mm (1.0 in.) 4-pair cables with 100-ohm impedance. Compliant to standards such as TIA/EIA — 268-B. 2-1 and IEC 61156-Made of polyethylene insulation Pulling force should support up to 50N/mm2 Low Smoke Zero Halogen outer sheath. MECHANICAL — CABLE (SOLID) Wire Size Range (Nominal): 23 AWG Solid bare copper Cable Construction: UTP Cable O.D. (nominal): 7.87mm (0.31 in.) Wiring: T568A/T568B Jacket Type: LSOH Bend Radius: 25mm (1.0 in.)	
Performance Specifications	ELECTRICAL Contact Resistance $10 \text{ m}\Omega$ Input to Output Resistance $200 \text{ m}\Omega$ Min. Dielectric Withstand Voltage (contact to contact)- 1000 V DC or AC peak Insulation Resistance - $500 \text{ m}\Omega$ Compatibility Backwards to Cat 6 Current Rating @ 25 ° C 1.5 A Power over Ethernet Suitable for PoE Type1,2,3,4 and PoH Power over Ethernet < $10 \text{ m}\Omega/\text{m}$ @ 10 MHz	

ii) PATCH CORDS: Category 6A double-ended, stranded modular cord

	Floor Distribution In Cabinet and user work-station areas	
Item	Minimum specifications	Proposed Solution
Performance Specifications	MECHANICAL — GENERAL Operating Temperature -10 to 60° C, (14 to 140° F) Flammability Rating UL 94 V-0 Green Features RoHS, lead-free, halogen-free, PVC free Plug Housing Materials Polycarbonate Contact Materials 50 microinches gold plating or equivalent Plastic Materials Flame retardant themoplastic Screen 360 degree enclosure Marking P/N, length, performance level, QC	
Standards	STANDARDS COMPLIANCE ANSI/TIA-568.2-D ISO/IEC 11801-1 Ed 1.0 IEEE 802.3an (10Gbase-T) IEEE 802.3af (Type 1 PoE) IEEE 802.3at (Type 2 PoE) IEEE 802.3bt (Type 3 PoE) IEEE 802.3bt (Type 4 PoE) Power over HDBaseT (PoH) IEC 60603-7 IEC 60603-7-4 UL Listed 1863 IEC 60332-1 (LSOH) IEC 61034 (LSOH) ANSI/TIA-1096-A	

iii) CAT 6A UTP PATCH PANELS

Item	Minimum specifications	Proposed Solution
Brand	State the brand, model and attach Technical Brochure (Mandatory)	
Ports	24/48 Ports	
Characteristics	Operating Temperature: -10 to 60 °C, (14 to 140 °F) Flammability Rating: UL 94 V-0 Green Features: RoHS, lead-free, halogen-free, PVC free Plastic Materials Flame retardant themoplastic Dimensions (LxWxH):109.2 mmx 482.6mm x 44.2mm (4.30"x19.00" x1.74") Mounting: CEA-310-E 19-inch (482.6mm) rack Material – Panel: 18 gauge cold rolled steel, black e-coat Ground Lug Attachment: 3/8" 1 hole or two-hole lug (1"spacing	
Industry Compliance	STANDARDS COMPLIANCE ANSI/TIA-568-C.2 ISO/IEC 11801 Ed 2.2 ETLTested IEC 60603-7 IEC 60603-7-51 IEEE 802.3an IEEE 802.3af (PoE) IEEE 802.3at (PoE+) ANSI/TIA-1096-A	
Warranty	End-to-End Manufacturer's Warranty on Cabling System (Attach Manufacturer's Warranty Statement) Minimum 5 Years	

1.3. FIBER BACKBONE CABLING

i) BACKBONE MULTIMODE FIBRE OPTIC CABLE

Item	Minimum Specifications	Proposed Solution
Brand	State the brand, model (Mandatory)	
Construction	Steel Tape armoured with Glass Yarn	
Armour	Corrugated Steel Tape Armour	
Cable characteristics	- Support for 10GBASE-T -Low Density Polyethylene Sheath -Gel Filled Loose Buffer Tube -Level 1 Rodent Protection - Crash(N) at least 2500 -Torsion (Turns/M) not more than 5 - Multimode	
Fibre Specificatons	-8-Core indoor Premium fiber meeting IEEE 802.3 10 Gigabit ehternet Standard as well as IEC-60793-2-10 and TIA-492AAAC specifications for laser bandwidth Differential Mode Delay(DMD) specifications - 900 µm tight buffer - 250µm coated optical fibre - Length markings in 2 ft. increaments - Available in OFNR, OFNP and LSOH constructions - jacket Material is Lead Free - RoHS compliant	
Industry Compliance	- ISO/IEC 11801:2002 OM3 -ANSI/TIA/EIA-568-B.3	
	- ANSI/TIA/EIA-568-B.3-1 - ANSI/TIA-598-C - Telcordia GR-409-CORE - LSOH: IEC 60332-1, IEC 61034, IEC 60754 - OFNR: Communications Type OFNR(UL) and FT4 c(UL) - TIA-492AAAC laser bandwidth DMD specification	
	- IEC 60793-2-49 and TIA/EIA 455-220 DMD measurement test procedure	

1.4. ACTIVE DEVICES

i) EDGE SWITCH (48 port/24port)

Item	Minimum Specifications	Proposed solution
Brand	State the brand, model and attach Technical Brochure (Mandatory) – The Switch should currently be supported by the Manufacturer and not less than 5 years to end of life.	
Features	 Full Power over Ethernet Plus (PoE+) capability Downlinks total 10/100/1000 or PoE+ copper ports: 24 ports data and 26 ports data Uplink configuration: Modular uplink options (2 No. 1G Gigabit Ethernet Combo) Default primary AC power supply: 240VAC Fans: FRU redundant Operational efficiency with optional backplane stacking, supporting stacking bandwidth up to 52 Gbps UADP 2.0 Mini with integrated CPU AES-128 MACsec encryption Layer 3 capabilities, including OSPF, EIGRP, ISIS, RIP, and routed access Advanced network monitoring using Full Flexible NetFlow Plug and Play (PnP) enabled 	
Specs	 Default AC power supply AC 240V Switching capacity: 52 Gbps for 26 port 56 Gbps for 28 port Forwarding rate: 38.69 Mpps for 26 port 41.66 Mpps for 28 port 195W POE Budget Total number of MAC addresses: 8000 for 26 port 16000 for 28 port Total number of IPv4 routes (ARP plus learned routes): 32 static routes for 26 port 990 static routes for 28 port Packet buffer per SKU: 12 MB Buffer for 26 port 1.5 MB Buffer for 28 port Mean time between failures (hours) - >430341 	
RAM & accessories	• Flash->= 256 MB	
Support	Locally Available Technical Support Services(Manufacturer's Letter of Authorization Mandatory)	
Warranty	Manufacturer's Limited Lifetime Warranty	

ltem	Minimum Specifications	Proposed Solution
Brand	State the brand, model and attach Technical Brochure (Mandatory)	
Features	 Ports: LAN Gigabit Ethernet auto sensing Cabling type: Category 5e or better Antennas: Internal antennas optimized for installation on a wall or ceiling LED indicators: Power, WLAN, LAN Operating system: Linux Wave 2 Technology Physical Interfaces 2 x Gigabit (10/100/1000BASE-T autosensing), Power over Ethernet (PoE) RJ-45 console port (not functional) USB 2.0 (not functional) Physical Specifications Access point (without mounting brackets): 7 x 7 x 1.5 in Weight WAP561: 1.51 lb or 685 g; WAP551: 1.41 lb or 640g Weight WAP 240 AC 0.43Kg Network Capabilities VLAN support: Yes Number of VLANs: 1 management VLAN plus 16 VLANs for SSIDs 802.1X supplicant: Yes SSID-to-VLAN mapping: Yes Auto channel selection: Yes Spanning tree: Yes Load balancing: Yes IPv6 ryes IPv6 ryes IPv6 host support IPv6 RADIUS, syslog, Network Time Protocol (NTP), etc. Layer 2 802.1Q-based VLANS, 16 active VLANS plus 1 management VLAN Quality of Service Quality of service (QoS) Wi-Fi Multimedia and Traffic Specification (WMM TSPEC) 	
Performance	 Wireless throughput Up to 450 Mbps data rate (realworld throughput will vary) Recommended user support Up to 64 connective users, 30 active users per radio Multiple-Access Point Management Single Point Setup: Yes Number of access points per cluster:16 Active clients per cluster: 480 	

ltem	Minimum Specifications	Proposed Solution
Wireless	 Frequency: WAP551: Selectable radio band (2.4 or 5 GHz) WAP240 AC: Dual concurrent radios (2.4 and 5 GHz) Radio and modulation type: Single radio (WAP551) or dual radio (WAP561), orthogonal frequency division multiplexing (OFDM) WLAN 802.11ac 4x4 Downlink (DL) MU-MIMO with four spatial streams, up to 1733 Mbps 802.11ac beamforming 20, 40, 80 MHz channels Dynamic Frequency Selection (DFS)Data rates 	
Standards	Standards Compliance IEEE 802.11n, 802.11g, 802.11b, 802.3af, 802.3u, 802.1X (security authentication), 802.1Q (VLAN), 802.1D (Spanning Tree), 802.11i (WPA2 security), 802.11e (wireless QoS), IPv4 (RFC 791), IPv6 (RFC 2460)	
Security	 Wi-Fi Protected Access 2 (WPA2); WPA3 in a future release 802.1X, Remote Authentication Dial-In User Service (RADIUS); Authentication, Authorization, and Accounting (AAA) Segmentation via VLANs (up to 16) 802.11r and 802.11i Guest network can also authenticate against: Google and Facebook 	
Mounting	 Multiple mounting options Mounting bracket included for easy ceiling or wall mounting Physical security lock Kensington lock slot 	
Management	 Management protocols Web browser, Simple Network Management Protocol (SNMP) v3, Bonjour Remote management: Yes Event logging Local, remote syslog, email alerts Network diagnostics Logging and packet capture Web firmware upgrade: Firmware upgradable through web browser, imported/exported configuration file Dynamic Host Configuration Protocol (DHCP) client: Yes IPv6 host: Yes HTTP redirect: Yes 	
Support	Locally Available Technical Support Services (Manufacturer's Letter of Authorization Mandatory)	
Warranty	Manufacturer's Limited Lifetime Warranty	

2.0: IP-PABX AND TELEPHONE EQUIPMENT WORKS

The Sub-contractor shall supply, deliver, unload, test, commission, guarantee and be liable for defects, and be responsible for the initial maintenance, all as specified herein, of PABX. The PABX will be entirely, fully IP, ISDN and with time multiplexing architecture.

The Sub-contractor shall supply and install associated items of plant equipment other than those clearly stated to be supplied by others. He shall supply and install all accessories, whether described in the specification or not, essential to the completion of the works to the satisfaction of the Project Engineer.

All equipment supplied shall be type approved by CA and the installation shall be approved by the Communications Authority of Kenya (the competent Authority) The tenderer shall be responsible for all negotiations with and payments to the commission. He shall also pay all fees.

This specification defines minimum requirements, but tenderers which offer superior facilities will be considered.

2.1 EQUIPMENT SOFTWARE

The equipment shall be preloaded with core software for driving it and giving it full operating flexibility. The list of features and services should be comprehensive and extensive and comprising of;

- System features
- Operator features
- Standard telephone features
- Executive telephone features
- System administration features
- Digital Network features
- Data features
- Special applications features

2.2 SYSTEM FEATURES

The system features shall include but not limited to the following facilities: -

- Direct inward dialing
- Direct outward dialing
- Dial pulse signaling
- DTMF to dial pulse conversion (Tone to pulse conversion)
- Direct Trunk access
- Class of Service
- Flexible assignment of printer ports
- Flexible numbering of extensions
- Flexile tone plan
- Group Hunting
- Multiple operator console
- Music on hold
- Tandem trunks
- Extension features e.g. call forwarding, busy override, conference (up to 8)
- conferences), camp on etc.

2.3 ATTENDANT CONSOLE

One or more operator attendant consoles as indicated in the list of main requirements shall be supplied, together with two operators' handsets and two operator's lightweight headsets per position. They shall be fitted with suitable lightweight plugs and jacks. Each console shall be equipped with all necessary facilities for controlling, connecting and monitoring the progress of calls and shall display alarms as necessary.

Night service facilities will normally be provided such that the operator can route in-coming calls to pre-selected extensions when the console in not manned.

Attendant consoles will be multiplex so that the connecting cable will comprise a minimum number of pairs, with little restriction on the sitting of the consoles and positions shall be so common that any operator can attend to any call.

Call presentation, chaining process, call back will be entirely managed by the PABX. However, it will be possible to put certain call on individual hold, on keys which have been reserved to that effect.

The information displayed on the terminal give maximum details about the communication (normal call, urgent call, queue status, internal called-party, status of the terminal etc)

2.4 IP TELEPHONE INSTRUMENTS

The acquiring of telephone instruments has been liberalized. However, they must be typeapproved by the CA and the tenderer must obtain the necessary approval.

2.5 **EXCHANGE LINES**

Exchange lines shall be arranged for first party release. The PABX must be capable of processing the number of digits required for international calls in accordance with CCITT and CCIL recommendations.

A device shall be fitted to sense main exchange dial tone as there may be considerable delay in receiving this after the seizure of a tree exchange line.

2.6 Maintenance and Operating Manuals

On practical completion of the works, the contractor shall furnish two sets of copies each of maintenance and operating manuals relating to the PABX installed. The manuals shall be legibly written in English and properly bound with hard cover.

They will include but not limited to: -

- System description
- Fault finding procedure
- Maintenance and servicing periods and procedures
- Schematic and wiring diagrams of the equipment
- Record drawings

2.7 OTHER REQUIREMENTS

(i) Call Management Software

System Capabilities

The software system shall be able to perform the following:

- Telephone calls tracking
- Telephone calls costing/billing
- Telephone calls budgeting
- The software system shall be fully window/linux based and run as a background task
- All telephone call costs shall be computed basing on the prevailing service provider's rates, or shall be customized for employer's own use.
- The software system shall have the capability of automatically barring and unbarring exchange lines and level 9 lines that shall go beyond their budget allocation and automatically reinstate them on budget re-allocation.
- It shall also have the capability of automatically barring and unbarring roaming PINS that shall go beyond their budget allocation and automatically reinstate them on budget re-allocation.
- The software system shall be able to allocate password to the users.

(ii) The system should be able to generate the following Reports

The call management software shall be able to generate the following: -

- 1. Dates of calls
- 2. Duration of calls
- 3. Extension numbers where calls originate
- 4. Approximate cost of trunk calls
- 5. Time of calls
- 6. Detailed report on call transfers
- 7. Details of exchange lines used
- 8. Details of extension lines used
- 9. Detailed report of most frequently called numbers
- 10. Detailed report of longest calls for selected duration
- 11. Detailed report of mobile calls by extensions
- 12. Detail of most expensive calls within selected time
- 13. Graphical presentation of reports

2.8. Detailed System Specifications 2.8.1 IP-PABX

TECHNICAL SPECIFICATIONS		
Compliant Standards: 2014/34/EU: ATEX		
Item	Minimum Specifications	Proposed Solution
Brand	State the brand, model and attach Technical Brochure (Mandatory)	
Type Approval	Communications Authority of Kenya (CA) – Attach Certificate	
Features	 12 Trunks; Physical (10); Virtual (2) 100 Extensions; Physical (80); Virtual/ IP-PT and IP Software Phone/ SIP Extension (20) 100 (100)*1 Telephone (using Digital XDP) Hot desking features for phones in shared desks Built-in simplified voice message Server Connection DHCP client SNMP Agent / Alarm SNTP client Multi-Cell Wireless VOIP Gateway with QSIG (Enhanced System Networking) VOIP Extensions PC-Based Programming DXDP (Digital Extra Device Port) Automatic Route Selection (ARS) Toll Restriction Caller ID (Name & Number) ISDN Primary Rate Interface (PRI) with QSIG and T1 Voice Mail Integration Enhanced System Networking Uniform Call Distribution (UCD) Direct Inward System Access (DISA)\ Gateway is built into the DSP, no need for the IP Gateway Card IP Address is built into the MPR, no need for an additional CTI Link Card for remote programming or integration to the phone assistant 	

Dialing	 host PBX access code; 10 digits, 10 entries conference each shelf: 3-8 parties per conference (32 parties total) coS – 64 did/ddi table; 32 digits, 1000 entries Multiple Subscriber number (MSn); 10 entries per iSdn-Bri port Special carrier access code 16 digits, 100 entries 	
Conversation service	 Mobility services: Nomadic mode, Routing to multiple devices (Business phone, DECT or WLAN handset, PC, smartphone), One number service, User-defined routing rules. Hot-desking/desk sharing Business communications services: Call option, speed dial, Call back, call queuing, Call pickup, barge-in, Call diversion, Dynamic routing: (No answer, busy), Call recording, Paging, DISA Team and group: Workgroup and key system, Groupware supervision, Audio notifications, Group: (broadcast, parallel, cyclical, sequential modes), Manager assistant services Conference: 3-party conference, 6-party conference, IP Conference Phone (5 legs), Conference on SIP devices (3 legs) Emergency number: Virtual number: (Location, PSAP), Local notification service 	
Supported phones	 Wireline business phones (NOE protocol) Mobile business handsets IP Desktop Softphone: NOE/IP SIP phones VoIP softphone OpenTouch Conversation (OTCV): Android Conference Modules 	

Crearl call	Un to 100 000 routes	
Smart call routing (SCR)	 Up to 100,000 routes Routing by criteria: Customer code, CLI, DDI, 	
, ,	defined planning	
	Routing destinations: ACD, MLAA, any	
	destination	
Welcome	Personal assistant	
greeting	 Attendant services: Attendant group, call queuing, call overflow; Time range: Daily, 	
	weekly, bank holidays, restrict mode control;	
	Alarm indicator ¬ PBX and end user	
	management	
	Greetings: Company greetings, Night	
	greetings. Music on hold Automated attendant (2 levels)	
	Multiple Language Automated Attendant	
	(MLAA): 5 trees with 3 levels per tree: 5	
	languages per tree: Time range	
	 Multiple company welcome 	
UC services	Contact management, presence, calendar	
	sharing, chat, audio/video call, screen and file sharing; Persistent group chat with audio/	
	video/screen sharing conference capabilities;	
	Audio conference up to 100 participants	
Verticals	Metering: Metering counters and traffic	
services	counters, Accounting link, Printout facilities,	
	Local call metering: XML/HTTP, Account	
	code, Duration-based forced disconnect Messaging: Voicemail: Up to 500 mailboxes,	
	200 hours, Instant Messaging (IM), Text	
	messaging (exclusive of IM), Voicemail in	
	email, Call log in email	
	Directory services: Dial by name: Auto and	
	unified modes, Universal Directory Access: External LDAP server, Integrated Directory,	
	Common and personal directories	
Software	OS: Linux	
System	All-in-one chassis	
architecture	 IP and TDM switching 	
Capacity	Max users (devices): Power CPU EE: 300,	
	Power CPU EE C25: 25 BHCA 1500	
Networking	• Multi-sites: Up to >=5 sites, Directory	
and topology	synchronization via management console	
. 5,	Networking: ISVPN (T0/T2), QSIG-BC (DLT0	
	DLT2), Private SIP trunks, multiple SIP trunks,	
	Automatic Route Selection (ARS): 3000	
	entries, time range, Least Cost Routing Branch office: Remote business phone: IPSEC	
	VPN	
1	I	

Connectivity	 IPv4 HTTP/HTTPs VoIP: G.711, G.729, G.722, codec path through (direct RTP) QOS: TOS, DiffServ, 802.1 p/Q Direct RTP, RTP proxy, integrated software media server DTMF: Inband, RFC 2833 IETF/ RFC standards FAX: G.711 transparent fax T.38: Direct RTP only WebRTC VOIP services over the Internet Firewall friendly port forwarding and VPN less Encrypted media, STUN/TURN Management: Remote Access Integrated VPN IPsec ISDN (1 or 2B), call back SIP: Public SIP trunk Private SIP trunk SIP endpoints (local users) DECT base stations:8378 DECT IP-xBS: GAP and AGAP 8318 SIP-DECT Single Base Station: SIP, GAP 8379 DECT IBS: GAP and 	
	AGAP ~ WLAN	
Security	Security	
	 Authentification User authentication: login/ password (4 or 6 digits) Management authentication: login/ password (8 characters) 	
Hardware CPU Board	Power CPU EE Chassis: Compact 16 VoIP DSP channel (embedded) VoIP 64 optional daughter board: 76 VoIP channels Memory Storage daughter board (MSDB): >=8GB (eMMC) Daughter board (optional) AFU: CD-player, door phone, loudspeaker HSL1 or HSL2: for multiple cabinet interconnection MiniMIX 2/0/2 (compact chassis only)	
Chassis	Free modular slotsNoise level: Max 41dBARack: Fan: Yes	
Lines	Support a minimum of 3 GSM lines, 2 landline, SIP trunk and E1	
Warranty	Comprehensive Manufacturer's Warranty (Attach Manufacturer's Warranty Statement)	

2.9 IP -EXECUTIVE CONFERENCE PHONES

IP CONFERENCE PHONE

TECHNICAL SPECIFICATIONS

Complaint Standards: EN 60950-1:2006

Item	Minimum Specifications	Proposed Solution
Brand	Globally Recognized Brand like Alcatel-Lucent or better (Please specify and attach product bulletin)	
Feature	 One-click-calls with ALE Unite mobile app USB port LDAP client Screen resolution: 128 x 64 pixels (5 in. x 2.5 in.) Backlit black/white LCD display 	
Navigation and user interface	 Keys: Alphanumeric 0–9, *, # On, off Call, call hold, end call Mute, volume +/- Contacts Conference guide Five keys for menu navigation 	
Telephony specifications	 Protocols: SIP, LDAP (RFC1777) During a call: Put call on hold, Call waiting, Call park and pick-up, Transfer incoming call, Request, Music on hold, Dial plan Dialing methods: Phone number, SIP URI, ALE Unite mobile app Multi-party calls: Local five-way audio bridge, Two configurable SIP accounts Phone book: LDAP, Four password-protected user profiles, Local directory: Up to 1000 entries per user profile, Export/import of contacts, Call list, Conference guide: 20 groups per user profile, four participants/ group Call recording: Support for SD and SDHC memory cards 	
Audio specifications	 Technology: OmniSound with support for HD audio, Full duplex, Automatic echo cancellation, Noise suppression Microphone: Omnidirectional 360° reception area, Up to 12 people (30 m2), Optional two expansion microphones (70m2) Speakers: Frequency range: 200-20,000 Hz, Volume: max. 90 dB, Sound pressure level (SPL): 0.5 m Equalizer: Soft, neutral, bright Codecs: G722, G711 A-law, G711 μ-law, G729ab 	

IP CONFERENCE PHONE

TECHNICAL SPECIFICATIONS

Complaint Standards: EN 60950-1:2006

Item	Minimum Specifications	Proposed Solution
Connectivity	 Bluetooth: Low Energy Profiles, GAP and GATT, Only for control features, not for audio transfer NFC for swift connection to the ALE Unite mobile app, NFC Forum Type 4, ISO/IEC 14443 Type A support USB: 2.0 Mini B port, Expansion microphones: 2x modular 4/4 Mobile App: ¬ Meeting notification before meeting starts, Discovery of nearest 8135s IP Conference Phone: Bluetooth, NFC, One touch conferencing, Meeting management: Add participants, dial with keypad, mute, hold, split, hang-up, Android: Google Play/iOS: Apple Store 	
Telephony protocols	 SIP v2 DNS SRV (RFC3263) NAT traversal: STUN, ICE and TURN Connection protocol: SIP 2.0 (RFC 3261 and companion RFCs) Signaling protocol: UDP, TCP, TLS and SIPS Media protocol: RTP, SRTP DTMF tone generation: RFC 4733/2833, SIP INFO, In-band 	
Network and provisioning	 Ethernet 10/100BaseT (IEEE 802.3ab) IEEE 802.3af Power over Ethernet (POE), ANSI/TIA-1057 (LLDP-MED) DHCP and static IP 802.1x Authentication with EAP-TLS QoS support: IEEE 802.1p/Q (VLAN), DiffServ Configuration methods: Browser (HTTP/HTTPS) Support for auto-provisioning with certificate management Time servers: NTP and SNTP (RFC4330) 	
Languages	o Multi-language support (menu)	
Power	 IEEE 802.3af Power over Ethernet (POE) Class III Power supply: 100-240 V AC/ 13.5 V DC 	
Warranty	Comprehensive Manufacturer's Warranty (Attach Manufacturer's Warranty Statement)	

2.9 IP -RECEPTION PHONE

TECHNICAL SPECIFICATIONS		
Compliant Standards: TIA/EIA 810-B		
Item	Minimum Specifications	Proposed Solution
Brand	State the brand, model and attach Technical Brochure (Mandatory)	
Key features	 The phone offers an easy-to-use interface and provides a traditional telephony-like user experience The handset is a standard wideband-capable audio handset (connects through an RJ-9 port) The handset is hearing aid-compatible (HAC) and meets Federal Communications Commission (FCC) loudness requirements for the Americans with Disabilities Act (ADA). A full-duplex speakerphone. For added security, the audible dual tone multifrequency (DTMF) tones are masked when the speakerphone mode is used. backlit indicators for audio path keys (Handset, Headset, and Speakerphone), select key, line keys, and message waiting Dual-position foot stand supports viewing angles of 35 and 50 degrees; you can remove the foot stand for wall mounting, with mounting holes located on the base Call-history & Contact synchronization (with mobile device) Ethernet (10/100/1000) line interface with a secondary 10/100/1000 port for collocated laptop or PC Optional Gigabit Adapter for Gigabit connectivity to a PC Ergonomic hearing aid compatible handset – supporting PoE class 1 for low power consumption 	
Protocols	 SIP (RFC3261, RFC3262) H.323 Standards-based codec support: G.711, G.726, G.729A/B, G.722 Session Description Protocol (SDP) IPv4 and IPv6 User Datagram Protocol (UDP) (used only for Real-Time Transport Protocol [RTP] streams) Dynamic Host Configuration Protocol (DHCP) client or static configuration Gratuitous Address Resolution Protocol (GARP) Domain Name System (DNS) Trivial File Transfer Protocol (TFTP) Secure HTTP (HTTPS) VLAN 	

TECHNICAL SPECIFICATIONS

Compliant Standards: TIA/EIA 810-B

Item	Minimum Specifications	Proposed Solution
Protocols	 Real-Time Transport Protocol (RTP) Real-Time Control Protocol (RTCP) Switch speed auto-negotiation Peer to Peer calling 	
Key-pad	 The phone has the following keys: Line keys Soft keys Back and release keys Four-way navigation and select keys Hold/Resume, Transfer, and Conference komessaging, Application, and Directory keyomes Standard keypad Volume-control toggle key Speakerphone, headset, and mute keys 	
Network and provisioning	 An internal 2-port Ethernet switch allows for a direct connection to a 10/100/1000BASE-T Ethernet network (IEEE 802.3i/802.3u/802.3ab) through an RJ-45 interface with single LAN connectivity for both the phone and a co-located PC The phone identifies incoming messages and categorizes them for users on the screen. Analog headset, Aux port, Bluetooth (Bluetooth 4.1 LE, Enhanced Data Rate (EDR) Class 1 technology; Hands-Free Profile (HFP); Phone Book Access Profile (PBAP)) 	
Languages	Multi-language support (menu)	
Security	 Secure boot Secure credential storage Device authentication Configuration file authentication and encryption Image authentication Random bit generation Hardware cryptographic acceleration Certificate Authority Proxy Function (CAPF) Manufacturer-Installed Certificates (MIC) Locally Significant Certificates (LSC) Ethernet 802.1x supplicant options: Extensible Authentication Protocol-Flexible Authentication via Secure Tunneling (EAP-FAST) and Extensible Authentication Protocol-Transport Layer Security (EAP-TLS) Signaling authentication and encryption using TLS Media authentication and encryption using SRTP HTTPS for client and server Secure Shell (SSH) Protocol server SSL-based VPN client 	

IP -RECEPTION PHONE TECHNICAL SPECIFICATIONS

Compliant Standards: TIA/EIA 810-B

Item	Minimum Specifications	Proposed Solution
Configuration options	 The user can configure IP address assignment statically or through the DHCP client. 	
Power	 The phone is an interoperable IEEE 802.3af PoE (Class 1 device); 48 VDC is required; it can be supplied locally at the desktop using an optional AC-to-DC power supply (CP-PWR-CUBE-3=). Use of the power supply also requires the use of one of the corresponding AC country cords. 	
Certification and compliance	 Regulatory Compliance CE Markings per directives 2004/108/EC and 2006/95/EC 	
	• Safety	
	• EMC - Emissions	
	• EMC - Immunity	
	 Telecom Industry Standards: TIA 810 and TIA 920 Industry Standards: IEEE 802.3 Ethernet, IEEE 802.3af and 802.3at 	
	• Radio	
	• Bluetooth	
Warranty	Comprehensive Manufacturer's Warranty (Attach Manufacturer's Warranty Statement)	

TECHNICAL SPECIFICATIONS

Item	Minimum Specifications	Proposed Solution
Brand	State the brand, model and attach Technical Brochure (Mandatory)	
Key features	 IP Phones with LED Display Dynamic soft keys for call features and functions RJ-45 Port Ethernet, MAC address (IEEE 802.3) Preassigned phone extensions Dial Plan Voice and data VLANs Ethernet (10/100/1000) line interface with a secondary 10/100/1000 port for collocated laptop or PC Optional Gigabit Adapter for Gigabit connectivity to a PC Ergonomic hearing aid compatible handset – supporting PoE class 1 for low power consumption 	
Protocols	 SIP (RFC3261, RFC3262) DTMF transport (RFC2833) Peer to Peer calling 	
Key-pad	 2-way speakerphone Message waiting indicator Dual position flip stand Four-way navigation cluster button Three contextual soft key buttons Volume button – (separate volume levels in the handset, headset, speaker, and ringer) Quick-access Voicemail Message button Telephony application button – to return to main telephone screen Menu button – (options and settings access) Contacts button Call log button Redial button Speaker button Mute button Headset button Conference button Transfer button Drop button Headset interface Contacts application – supports up to 100 entries Call log – contains last 100 calls 	
Network and provisioning	 IP NOE and SIP v2 (RFC3261) DHCP and static IP manual or dynamic host configuration protocol (DHCP) network setup 	

TECHNICAL SPECIFICATIONS			
	Compliant Standards: TIA/EIA 810-B		
Item	Minimum Specifications	Proposed Solution	
Network and provisioning	 IEEE 802.1 AB/LLDP-MED client (automatic VLAN acquisition, PoE management, inventory information) The phone supports CDP and 802.1Q/p standards, and can be configured with an 801.1Q VLAN header containing the VLAN ID overrides configured by the Admin VLAN ID. The phone identifies incoming messages and categorizes them for users on the screen. 		
Languages	o Multi-language support (menu)		
Quality-of- service (QoS) options	 The phone supports CDP and 802.1Q/p standards, and can be configured with an 801.1Q VLAN header containing the VLAN ID overrides configured by the Admin VLAN ID. 		
Security	 Certificates Image authentication Device authentication File authentication Signaling authentication Media encryption using Secure Real-Time Transfer Protocol (SRTP) using AES-128 Signaling encryption using Transport Layer Security (TLS) Protocol using AES-128 or AES-256 Encrypted configuration files 802.1X authentication Cryptography 		
Configuration options	 The user can configure IP address assignment statically or through the DHCP client. 		
Power	 The phone is an interoperable IEEE 802.3af PoE (Class 1 device); 48 VDC is required; it can be supplied locally at the desktop using an optional AC-to-DC power supply (CP-PWR-CUBE-3=). Use of the power supply also requires the use of one of the corresponding AC country cords. 		
Certification and compliance	 Regulatory Compliance CE Markings per directives 2004/108/EC and 2006/95/EC Safety EMC - Emissions EMC - Immunity Telecom Industry Standards: TIA 810 and TIA 920 Industry Standards: IEEE 802.3 Ethernet, IEEE 802.3af and 802.3at 		
Warranty	Comprehensive Manufacturer's Warranty (Attach Manufacturer's Warranty Statement)		

3.0 : ACCESS CONTROL SYSTEM

The main components of an access control system are:

- a) Intelligent System Controller
- b) The proximity card reader
- c) The proximity cards
- d) The electric strike-lock
- e) Biometric readers
- f) Electric Strikes/Magnetic locks

3.1: ACCESS MODULAR CONTROLLER

TECHNICAL SPECIFICATIONS Compliant Standards: ISO 9001		
Brand	State the brand, model and attach Technical Brochure (Mandatory)	
Key Features	 The System Controllers shall be intelligent hardware devices with a full on-board database of tags and access data. The System Controllers shall operate in a truly standalone mode when there is no network connection available to the ACS database engine module. Each system controller/cluster controller shall be capable of storing up to 10 000 tags, and shall be capable of buffering up to 100 thousand transactions should the connection to the ACS polling module be lost. The ACS controller shall be capable of facilitating more tags and transactions if coupled with another master device (System Controller or Application Controller) which increases storage and processing capacity. The System Controllers shall allow for the easy expansion of door controllers without the need to physically wire power and communications between these devices. Supports full off-line functionality, including anti-pass back, access rights, emergency and lockdown modes. RS485 – with connectivity speeds of 38,400 Baud TCP/IP Ethernet connectivity – with support for up to 100Mbps connectivity speeds Serial BUS – with connectivity speeds of 9,600 Baud. Database on global Microsoft SQL platform, using HTML5 Simple integration with CCTV, intrusion alarms Fire and elevators 	

	<u> </u>	T
Key Functions	 The ACS server console shall provide an auto detect function that shall poll the RS485 bus, or the LAN/WAN for any ACS controllers The ACS controllers shall respond back with their respective factory assigned addresses which shall be automatically inserted into the ACS database. The ACS system controllers logically addresses shall automatically be assigned to the devices without any user intervention. The ACS System Controller shall support up to 64 physical devices connected via RS485 terminal, communications bus, TCP/IP or proprietary solutions. Proprietary door controllers for connection of proprietary ACS readers. 3rd Party door controllers for connection of 3rd Party door readers such as biometric devices. Door Controllers with the following, or a combination of the following, components built in to facilitate the opening of doors and the monitoring of doors, Dry contact relays, Digital inputs, Ports for connection to ACS readers, Communications port for 3rd Party readers, RS485 and SBUS connectivity. Each Door Controller shall support ≥ two (2) readers. 	
Perfomance	TCP/IP, RS485 and Serial Bus Communication	
Hardware	 Ethernet and RS485 communication protocols 32-bit ARM Cortex M3 processor Operating temperature of -25°C to +60°C 4KB Ram 48KB Flash Memory 8 LED diagnostic indicators Anti-tamper switch Real time clock battery backup 	
Power	Input voltage of 12 VDC to 15 VDC Polarity Sensitive, 140mA current, 1.7W Power, Reverse polarity and transient voltage protection	
Environmental class	● IP 20,	
Certifications	 UL(US), CE(EU), SABS (RSA) ROHS 	
Housing	 Plastic housing 18.6cm (l) x 9.9cm (w) x 5.7cm (h) Housing material black ABS plastic or IPS boxed solution 	
Data Transfer	Encrypted	
Warranty	Comprehensive 3 Years Manufacturer's Warranty (Attach Manufacturer's Warranty Statement)	

3.2 : BIOMETRIC TIME-ATTENDANCE READER

TECHNICAL SPECIFICATIONS

Compliant Standards: • CE approved & ISO 9001

ltem	Minimum Specifications	Proposed Solution
Brand	State the brand, model and attach Technical Brochure (Mandatory)	
Key Features	 Face recognition terminal Facial Biometrics with high matching speed, accuracy and security Memory storing 50,000 image logs and 5,000,000 text logs 	
Matching Speed	 Matching Speed: 1:4,000 match/sec User Capacity: Max 30,000 users (1:1), 4,000 users (1:N) 	
Ergonomics & User convenience	 Extended height range: 145cm – 210cm Tilt-type bracket for wheelchaired persons & children 	
Enhanced Security	 Live face detection: IR-based image analysis to prevent spoofing by printed images and LCDs High quality Image log 	
Multi RFID Card Reading	 LF(125kHz), HF(13.56MHz) dual-band Reads all card types that HID multiCLASS supports (EM/HID Prox/MIFARE/iCLASS/DESFire/FeliCa/NFC) 	
LCD type	• 4" color TFT LCD	
IR LED	• 140 ea	
Sound	24 bit Voice DSP (echo cancellation)	
Operating temperature	● -20°C ~ 50°C	
Operating humidity	• 0% ~ 80%, non-condensing	
Certificates	• CE, FCC, KC, RoHS, REACH, WEEE, BT SIG	
Live Face Detection	 Supported 	
Max. User	• 30,000 (1:1), 4,000(1:N)	

Max. Log	• 5,000,000 (text), 50,000 (image)	
Wi-Fi	■ IEEE 802.11 b/g (FS2-AWB only)	
Ethernet	Supported (10/100/1000 Mbps, auto MDI/MDI-X)	
RS-485	1ch Host or Slave (Selectable)	
Wiegand	1ch In and 1ch Out	
TTL input	• 2 Inputs	
Relay	• 1 Relay	
USB	● USB 2.0 (Host)	
Tamper	• Supported	
Warranty	Comprehensive 3 Years Manufacturer's Warranty (Attach Manufacturer's Warranty Statement)	

3.3 : CARD READER

TECHNICAL SPECIFICATIONS

Compliant Standards: • CE approved & ISO 9001

Item	Minimum Specifications	Proposed Solution
Brand	State the brand, model and attach Technical Brochure (Mandatory)	
Key Features	 The ACS readers shall be any of the following type; ABS Plastic, ABS Plastic with Keypad, Metal Alloy, Stainless Steel & ABS Plastic, Stainless Steel & ABS Plastic with Keypad. Communications distance of up to 150 m (164 yd) via the Wiegand Bus. Read Range 25 – 50 mm (1 – 2 in) Suitable for OEM developments. Multiple Wiegand output formats (26-bit and 44-bit). A single tri-coloured Red, Green or Amber Status LED. 12-Button Keypads Programmable facility code for use with PIN-code entry AES 128-bit encryption with Diffie-Hellman key exchange. Supports both 125 kHz and 13.56 MHz Tag types. CSN Read capability from various Tag types: Slim Tags, Omega Tags, Philips HITAG™ 1, Philips HITAG™ 2, HID Tags (H10301, H10302 and H10304), ISO 15693-2 iClass Tags and ISO 14443A MIFARE® Tags. PCB mounted Anti-tamper switch. A 4 kHz piezo-electric Buzzer. An external Wiegand communications bus interface. Compatible with third-party systems using the Wiegand 44-bit output. Conveniently use in OEM applications using either 26-bit or 44-bit Wiegand Protocol. Mark resistant housing. 	
Interfaces	 Multiple Wiegand output formats (26-bit and 44-bit). Connects to controllers on Wiegand or RS-485 	
Hardware	 Mounting: Mullion Size; mount on door mullion or any flat surface Product Weight: 2.7oz 	
Power	 Input Voltage Rating: 8 V DC to 14 V DC, polarity sensitive. Supply Voltage 12 V DC (All indicators on): 100 1.2 Permissible Input Supply Ripple Voltage (Max): 1 V PP at 50 Hz. 	
Environmental class	 IP65 Indoor/Outdoor Operating Temperature: -25°C to +60°C (-13°F to +140°F). Storage Temperature: -40°C to +80°C (-40°F to +176°F). Humidity Range: 0 to 95% relative humidity at +40°C (+104°F) non-condensing. 	
Warranty	Comprehensive 3 Years Manufacturer's Warranty (Attach Manufacturer's Warranty Statement)	

3.4 : ACCESS CONTROL SYSTEM SOFTWARE

TECHNICAL SPECIFICATIONS Compliant Standards:		
	Т	
Item	Minimum Specifications	Proposed Solution
Brand	State the brand, model and attach Technical Brochure (Mandatory)	
Key Features	 The Access Software offers a map viewer, which provides a graphical representation of the premises with device control directly from the map. Monitoring modules shall also include a text based transaction module integrated video functionality Visitor Management- Visitor management shall allow for the pre-authorization and first time arrival of guests to a site. The operator shall have the following functionality via GUI: Create a new visitor Set a start and end time for the visitor Choose the access permissions for the visitor Generate a one-time pin (OTP) for the visitor to gain access Send an email with information pertaining to visitors visit details Add information such as vehicle details, reason for entry, whom visiting In addition the software shall allow easy use via mobile devices or computers via a HTML 5 compliant internet browser. The software shall be linked via the API / integration layer in order for the visitor to be enabled in the ACS system. All data shall be able to be reported on via the ACS software. The ACS software shall make available the remote / mobile biometric and card units to be used in conjunction with the Visitor Management module. Threat levels – when activated, pre-selected doors shall be opened automatically or security will be increased, based upon the defined rules and depending upon the severity of the threat. Scheduled Tours – ability to create predefined schedules for cleaning, guards or maintenance staff with online validation that defined points have been reached within a particular time frame. Alarm Mode – when an intrusion or fire alarm is activated, a signal shall be received by the ACS and system configured actions – specified actions may be activated at spe	

	 Holidays - feature to define Holidays and qualify access rights accordingly. The ACS shall provide suitable T&A hardware and facilitate integration of a T&A solution. The facility to set a Relaxed or Strict APB status The option of single tag use, or multiple tag use per location. An interface for the administration of tag holders. The ability to assign up to 10 tags per tag holder. The option of linking up to 30 access groups to a single tag. The option of assigning access groups across multiple sites in the ACS. The ability to configure up to 10 000 Access Groups per site 	
Remote Administration	 It shall be possible to administer and view the ACS sites remotely via an HTML5 compliant browser using any HTML 5 compatible device. 	
Access Modes	 Card only Card with PIN (Verification PIN) PIN or Card (Identification PIN) Bio and Card Bio Only 	
Integration	The ACS software supports integration options via XML format commands for one or more or all the following 3rd party systems: Intrusion Alarm systems Fire alarms Elevators Human Resources Databases Time and Attendance Systems ERP, SCM and CRM Systems Student Enrolment Systems Digital and Network Video Recording Systems Visitor Enrolment solutions	
Reports	 The Reports feature include the following; Tag Holder report – Displays information on tag holders in the system. Transaction Report – Displays all tagholders transactions on a specific date Zone Occupancy – Provides APB zone occupancy information Time Based Reports – Combines a number of time based reports The ability to run and save customized reports. Feature to export all reports to PDF and CSV Contain graphical representation for ease of use in reports i.e. graphs Allow for full audit reporting of all events and actions which take place on the ACS system. The ACS reports facilitate customizable fields. Reports shall be filterable and columns shall be able to be configurable from a display perspective 	
Max. number of access authorizations groups	● 10,00 per site	

Card enrollment	USB enrollment devices AMC connected readers	
Operator Security	 The ACS software shall include an Operator Security module that will enable the System Administrator to define operator groups for users who will operate the various modules. The Operator Security module shall facilitate the creation of users and passwords, as well as user groups. The System Administrator shall be able to set up application security as well as granular security settings within each application. The Operator Security module shall facilitate the assignment of tag holder access groups to selected operator groups. The ACS must provide configurable security options to limit system users' activity within it. Such operator security must be configurable on a per user group basis. 	
System Health Check Reporting	 The ACS system shall have a health checking or self-diagnostic capability. The Health check shall inform an administrator/system integrator of any faults or issues as well as explain any user initiated elements that are at variance with the rules of implementation. This process must be an automated process 	
Minimum Software Specification	 Windows operating system: • Windows 2016 Standard Server (64 bit) • Windows 2012 R2 Server • Windows 10 x 64 Professional • Windows • Database: Microsoft SQL Server2014 	
License	Comprehensive Manufacturer's license	

3.5: POWER SUPPLY MODULE

TECHNICAL SPECIFICATIONS Compliant Standards:		
Item	Minimum Specifications	Proposed Solution
Brand	State the brand, model and attach Technical Brochure (Mandatory)	
Key Features	 AC Power failure supervision relay Battery failure / low battery supervision relay DC Power failure supervision relay (EAP-5D5Q only) Auxiliary output relay Relays rated 3A@24VDC, 3A@120VAC Adjustable voltage range to compensate for voltage drop Built-in backup battery charger (battery not included) Selectable 2.2k 9 End-of-Line (EOL) resistor for AC failure and battery failure supervision relays via DIP switch Selectable delay timer (5 seconds, 5 minutes, 5 hours) for AC failure supervision relay via DIP switch LED Status indicator for AC input, DC output and channel outputs 	
Power	 Operating Input voltage: 240 VAC Field-selectable 12 or 24 VDC output Total continuous output current: 5A@12VDC, 2.5A@24VDC Individually fused power output (PTC-type fuses) rated at 1.1A, fail-safe or fail-secure modes. AC Input fuse rated at 3.15A Adjustable Output Voltage Range: 11~15 @ 12VDC setting, via VR switch, 23~28 @ 24VDC setting, via VR switch Number of Outputs: 5 Heavy-duty steel case with ventilation holes Enclosure large enough to fit (>two (2) 12V/12Ah batteries) Removable steel cover for easy access to power connections 	
Warranty	 6ft Power cord and battery leads included Dimensions: (377x363x105 mm) Comprehensive Manufacturer's Warranty (Attach Manufacturer's Warranty Statement) 	

3.6: PUSH TO EXIT BUTTON

	TECHNICAL SPECIFICATIONS							
Compliar	Compliant Standards: NFPA Compliant							
Item	Minimum Specifications	Proposed Solution						
Brand	State the brand, model and attach Technical Brochure (Mandatory)							
Key Features	 illuminated switch button high impact resistant material Integrated electronic timer, adj. 1-60 sec, 12/24VDC, DPDT 2Amp contact Wire Leads 6", 20 Gauge Stainless Steel – Standard 1 Green LED narrow frame mount exit switch 							

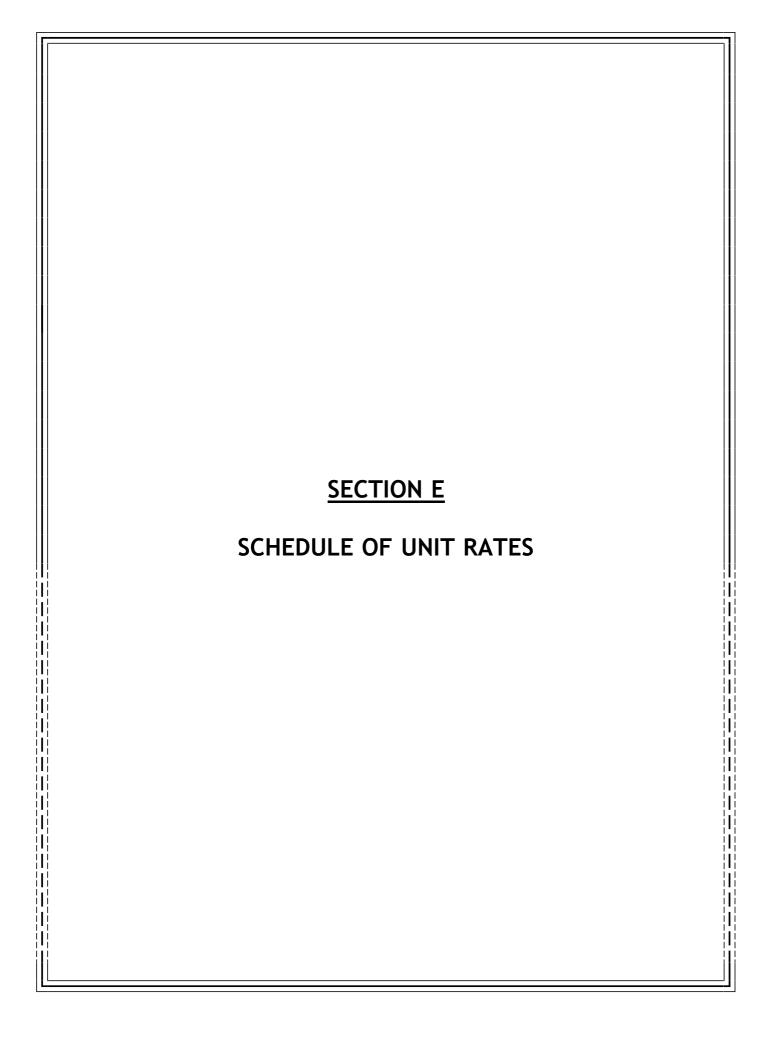
3.7 : PROXIMITY CARDS

	TECHNICAL SPECIFICATIONS					
Complian	t Standards: ISO/IEC 15693					
Item	Minimum Specifications	Proposed Solution				
Brand	State the brand, model and attach Technical Brochure (Mandatory)					
Key Features	 13.56 MHz read/write contactless smart card technology provides high-speed, reliable communications with high data integrity. Constructed with ABS shell and PVC cover label, offering durable packaging. Available in 2k bit (256 Byte), two application area configurations only. iCLASS technology ensures high security with mutual authentication, encrypted data transfer, and 64-bit diversified keys for read/write capabilities. Meets ISO 15693 standard for contactless communications. A PVC Overlay allows for on-site Photo ID production using most direct image printers. triple DES encryption. 					
Data Retention	• 10 years					
Write Endurance	 Min. 100,000 cycles 					
Memory Type	EEPROM, read/write					
Baud Rate	• 26 Kbps					

Transaction Time	<100ms typical	
Operating Humidity	• 5-95% non-condensing	
Operating Temperature	• -40° to 160° F (-40° to 70° C)	
Card Construction	ABS Shell with PVC Cover Label.	
Weight	• 0.24 oz (6.8 g)	
Dimensions	• 2.125" x 3.375" x 0.070" max. (5.40 x 8.57 x 0.18 cm)	
Typical	• R10: 1.5-2.5" (3.8-6.3 cm)	
Maximum	• R30/RW300: 1.5-3.0" (3.8-7.6 cm)	
Read Range	 R40/RW400: 2.5-4.5" (5.1-10.2 cm) 	
	 RK40/RWK400: 3.0-4.0" (6.3-8.9 cm) 	
Warranty	Comprehensive Manufacturer's Warranty (Attach Manufacturer's Warranty Statement)	

3.8 : OVERRIDE KEY SWITCH

	TECHNICAL SPECIFICATIONS						
Compliant Standards:							
Item	Minimum Specifications	Proposed Solution					
Brand	State the brand, model and attach Technical Brochure (Mandatory)						
Key Features	 Tamper Resistant, Recessed Cylinder Tamper Resistant Spanner Screws Heavy Duty All Steel Assembly Stainless Steel Faceplates of 0.25" Thickness of Aluminum Large Actuator for Positive and Consistent Activation 6 Amp @ 30 VDC Resistive 7", 22 Gauge Wire Leads Compatible with 1.0" or 1.375" Mortise Cylinder (included) Anti-Tamper Sensor, SPDT Turning the key left or right actuates and latches the contact. Contact position is maintained until the key is inserted and turned again. 						



SCHEDULE OF UNIT RATES

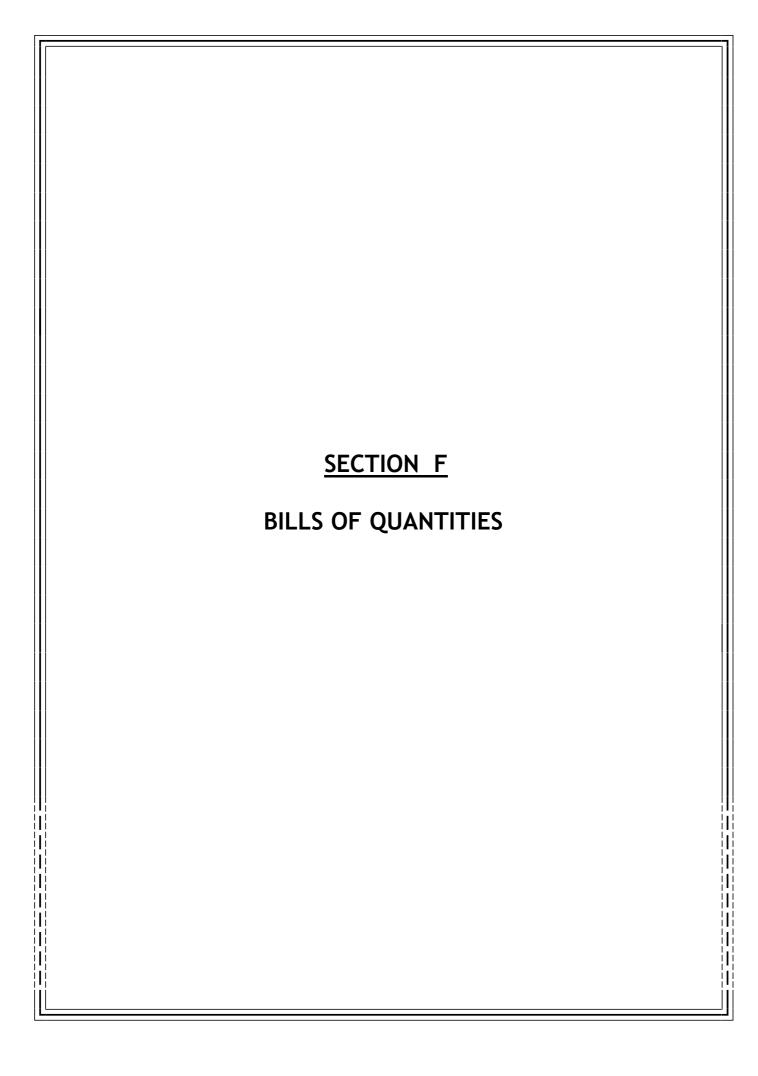
- 1. The tenderer shall insert unit rates against the items in the following schedules and may add such other items as he considers appropriate.
- 2. The unit rates shall include for supply, transport, insurance, delivery to site, storage as necessary, assembling, cleaning, installing, connecting, profit and maintenance in defects liability and any other obligation under this contract.
- 3. The unit rates will be used to assess the value of additions or omissions arising from authorised variations to the contract works.
- 4. Where trade names or manufacturer's catalogue numbers are mentioned in the specification, the reference is intended as a guide to the type of article or quality of material required. Alternative brands of **equal** and **approved** quality will be accepted.
- 5. The prices quoted shall be deemed to include for all obligations under the sub-contract including but not limited to supply of materials, labour, delivery to site, storage on site, installation, testing, commissioning and all taxes.
- 6. Any bid returned with unfilled Schedule of Unit Rates shall be considered technically non-responsive, and the bidder shall automatically be disqualified.

SCHEDULE OF UNIT RATES

(To be completed by the Tenderer)

NO	DESCRIPTION	QTY	UNIT	UNIT RATE
110	DESCRIPTION	QII	OIVII	KSHS
1	Cables: a) Single Core PVC Cables i) 10mm2	1	Lm.	
	ii) 25mm2	1	Lm.	
2	PVC/SWA/PVC Armoured Copper cables per meter a) 10.0mm sq. 2 core	1	Lm.	
	b) 25.0 mm sq 4 core	1	Lm.	
	Consumer Units and Distribution Boards as Schneider Electric or an approved equivalent; a) 12 Way SPN with integral 100A Isolating Switch	1	No.	
3	b) 10 Way TPN with integral 100A Isolating Switch	1	No.	
	c) 10 Way SPN with integral 100A Isolating Switch	1	No.	
	d) 8 Way TPN with integral 100A Isolating Switch	1	No.	
4	Sensors: a) Proximity Sensor	1	No.	
	b) Occupancy/Presence Sensor	1	No.	
5	10A moulded ivory switch plates as MK, Clipsal, BG, Crabtree or approved equivalent as follows: a) 2 gang 2 way b) 3 gang 2 way	1 1	No.	
6	13A switched white moulded case socket outlet plates as MK Clipsal, BG, Crabtree or an approved equivalent: a) Single outlet b) Twin outlet	1 1	NO NO	
7	Cable Trunking Two compartment trunking manufactured in 14 SWG steel sheet and finished in cream powder coating with the following dims; a) 50x25mm b) 100x50mm	1 1	Lm. Lm.	
	c) 200x50mm	1	Lm.	

ITEM	DESCRIPTION	QTY/UNIT	UNIT RATE (KSHS)
1.	Cat 6 UTP 4-pair cable	1 Roll	
2.	12 core Multi mode fiber cable	1 M	
3.	6 core Multi mode fiber cable	1 M	
6.	48 port Cisco switch model 9300 series with PoE and approved by engineer	1 No.	
7.	Ditto but 12port	1 No.	
8.	42U Ground Mounted Data Cabinet	1 No.	
9.	Single port Cat 6A angled Faceplate	1 No.	
10.	CAT 6E UTP 4-Pair Cable	1 M	
11.	5KVA Rack Mounted UPS	1 No.	
12.	2U Cable Manager	1 No.	



SPECIAL NOTES TO THE BILLS OF QUATITES

- 1. The Bills of Quantities form part of the contract documents and are to be read in conjunction with the contract drawings and general specifications of materials and works.
- 2. The prices quoted shall be deemed to include for all obligations under the sub-contract including but not limited to supply of materials, labour, delivery to site, storage on site, installation, testing, commissioning and all taxes (including Value Added Tax (V.A.T), Withholding tax and all other taxes applicable at the time of tender).
 - In accordance with Government policy, the Value Added Tax (V.A.T) and Withholding Tax shall be deducted from all payments made to the tenderer, and the same shall be forwarded to the Kenya Revenue Authority (KRA).
- 3. All prices omitted from any item, section or part of the Bills of Quantities shall be deemed to have been included to another item, section or part thereof.
- 4. The brief descriptions of the items given in the Bills of Quantities are for the purpose of establishing a standard to which the sub-contractor shall adhere to. Otherwise alternative brands of **equal** and **approved** quality will be accepted.
 - Should the sub-contractor install any material not specified here-in before receiving **approval** from the Project Manager, the sub-contractor shall remove the material in question and, **at his own cost**, install the proper material.
- 5. The grand total of prices in the price summary page must be carried forward to the **Grand Price**Summary Page of the Bills of Quantities for Main Works.
- 6. Tenderers must enclose, together with their submitted tenders, detailed coloured manufacturer's Brochures detailing Technical Literature and specifications on all the equipment they intend to offer.

Electrical, Structured Cabling, IP-PABX System & Access Control System Installation Works

BILL NO. 1: SUB-CONTRACT PRELIMINARIES

ltem	Description	Qty	Unit	Rate (Kshs)	Amount (Kshs)
1.00	Discrepancies clause - Sub-contractor shall include all work either shown on the Contract Drawings or detailed in the specification. No claim or extra cost shall be considered for works which has been shown on the drawings or in the specification alone.	1	Item		
2.00	Payments clause - Payment will be made through certificates to the Main Contractor, unless he specifically agrees to forego this right, in which case direct payment can be made to the Domestic Sub- contractor. All payments will be less retention as specified in the Main Contract. No payment will become due until materials are delivered to site.	1	Item		
3.00	Scope of contract works clause - The sub-contractor shall supply, deliver, unload, hoist, fix, test, commission and hand-over in satisfactory working order the complete installations specified hereinafter and/or as shown on the Contract Drawings attached hereto, including the provision of labour, transport and plant for unloading material and storage, and handling into position and fixing.	1	Item		
4.00	Extent of contractors duties clause - The Sub- contractor shall be responsible for verifying all dimensions relative to his work by actual measurements taken on site. Shall mark accurately on one set of drawings and indicate all alterations and/or modifications carried out to the designed system during the construction period. This information must be made available on site for inspection by the Engineer.	1	Item		
5.00	Firm price contract clause - No claims will be allowed for increased costs arising from the fluctuations in duties and/or day to day currency fluctuations. The Sub-contractor will be deemed to have allowed in his tender for any increase in the cost of materials which may arise as a result of currency fluctuation during the contract period.	1	Item		
6.00	Variation clause - Any variation from the contract price in respect of any extra work, alteration or omission requested or sanctioned by the Architect or Engineer shall be agreed and confirmed in writing at the same time such variations are decided and shall not affect the validity of the Contract. Schedule of Unit Rates shall be used to assess the value of such variations. No allowance shall be made for loss of profit on omitted works.	1	Item		
7.00	Prime cost and provisional sum clause The work covered by Prime Cost and Provisional Sums may or may not be carried out at the discretion of the Project Manager. The whole or any part of these sums utilized by the Sub-contractor shall be deducted from the value of the Sub-contract price when calculating the final account.	1	Item		
8.00	Government legislation and regulations clause - Sub- contractor shall allow for providing holidays and transport for work people, and for complying with Legislation, Regulations and Union Agreements. The Sub-contractor must also make himself acquainted with current legislation and any Government regulations regarding the movement, housing, security and control of labour, labour camps, passes for transport, etc.	1	Item		
9.00	Import duty and VAT clause - (Note this clause applies for materials supplied only whether imported or locally manufactured. The tenderer shall make full allowance in his tender for all such taxes.	1	Item		
10.00	Insurance company fees clause - Attention is drawn to the tenderers to allow for all necessary fees, where known, that may be payable in respect of any fees imposed by Insurance Companies or statutory authorities for testing or inspection.	1	Item		
	Sub-Total C/F to Next Page				

SCHEDULE NO. 1: SUB-CONTRACT PRELIMINARIES CONTINUED.....

ltem	Description	Qty	Unit	Rate (Kshs)	Amount (Kshs)
	Sub-Total B/F from Previous Page				
11.00	Samples and materials generally clause - The Sub- contractor shall, when required, provide for approval at no extra cost, samples of all materials to be incorporated in the works. Such samples, when approved, shall be retained by the Engineer and shall form the standard for all such materials incorporated.	1	Item		
12.00	Builders work clause 1- All chasing, cutting away and making good will be done by the Main Contractor but the Sub-contractor shall mark out in advance and shall be responsible for accuracy of the size and position of all holes and chases required.	1	Item		
13.00	Bills of quantities clause - All the Quantities are based on the Contract Drawings and are provisional and they shall not be held to gauge or to limit the amount or description of the work to be executed by the Sub- contractor but the value thereof shall be deducted from the Sub-contract Sum and the value of the work ordered by the Engineer and executed there under shall be measured and valued by the Engineer in accordance with the contract. All work liable to adjustment under this Sub-contract shall be left uncovered for a reasonable time to allow measurements needed for such adjustment to be taken by the Quantity Surveyor or Engineer. Immediately the work is ready for measuring the Sub- contractor shall give notice to the Quantity Surveyor or Engineer to carry out measurements before covering up. If the Sub-contractor shall make default in these respects he shall, if the Architect so directs, uncover the work to enable the necessary measurements to be taken and afterwards reinstate at his own expense.	1	Item		
14.00	Contractors office in Kenya clause - It shall be the Sub- contractor's responsibility to procure work permits, entry permits, licences, registration, etc., in respect of all expatriate staff. The Sub-contractor shall prepare a substantial proportion of his Working Drawings at his office in Kenya. No reasons for delays in the preparation or submission for approval or otherwise of such drawings or proposals will be accepted on the grounds that the Sub-contractor's Head Office is remote from his office in Nairobi or the site of the Sub- contract Works or otherwise.	1	Item		
15.00	Setting to work and regulating system clause- No testing or commissioning shall be undertaken except in the presence of and to the satisfaction of the Engineer unless otherwise stated by him (Sub-contractor's own preliminary and proving tests excepted). It will be deemed that the Sub-contractor has included in the Sub-contract Sum for the costs of all fuel, power, water and the like, for testing and commissioning as required.	1	Item		
16.00	Identification of plant components clause - Sub-contractor shall supply and fix identification labels to all plant, starters, switches and items of control equipment etc with white traffolyte or equal labels engraved in red lettering denoting its name, function and section controlled.	1	Item		
17.00	Working drawings clause - Sub-contractor shall prepare such Working Drawings as may be necessary. The Working Drawings shall be complete in such detail not only that the Sub-contract Works can be executed on site but also that the Engineer can approve the Sub-contractor's proposals, detailed designs and intentions in the execution of the Sub-contract Works.	1	Item		
18.00	Records Drawings (As Installed) and instructions clause - Record Drawings, will be subject to the approval of the Engineer, include approved Working Drawings adjusted as necessary and certified by the Sub-contractor as a correct record of the installation of the Sub-contract Works.	1	Item		
	Sub-Total C/F to Next Page				

SCHEDULE NO. 1: SUB-CONTRACT PRELIMINARIES CONTINUED.....

Item	Description	Qty	Unit	Rate (Kshs)	Amount (Kshs)
	Sub-Total B/F from Previous Page				
19.00	Maintenance Manual clause - Upon Practical Completion of the Sub-contract Works, the Sub- contractor shall furnish the Engineer four copies of a Maintenance Manual relating to the installation forming part of all of the Sub-contract Works.	1	Item		
20.00	Hand over clause - The Sub-contract Works shall be considered complete and the Maintenance and Defects Liability Period shall commence only when the Sub-contract Works and supporting services have been tested, commissioned and operated to the satisfaction of the Engineer and officially approved and accepted by the Employer, provided always that the handing over of the Sub-contract Works shall be coincident with the handing over of the Main Contract Works.	1	Item		
21.00	Testing and inspection - manufactured plant clause - The Engineer reserves the right to inspect and test or witness of all manufactured plant equipment and materials. The right of the Engineer relating to the inspection, examination and testing of plant during manufacture. Sub-contractor shall give two weeks' notice to the Engineer of his intention to carry out any inspection or tests and the Engineer or his representative shall be entitled to witness such tests and inspections.	1	Item		
22.00	Testing and inspection - installation clause - Allow for testing each section of the Sub- contract Works installation.	1	Item		
23.00	Initial Maintenance Clause - The sub-contractor shall make routine maintenance once a month during the liability for the Defects Period and shall carry out all necessary adjustments and repairs, cleaning and oiling of moving parts. A monthly report of the inspection and any works done upon the installation shall be supplied to the Engineer. Shall allow in the sub-contract Sum of the initial maintenance, inspection and breakdown service	1	Item		
24.00	Temporary Works clause - The contractor shall include for the cost of and make necessary arrangements with the Project Manager for such temporary works.	1	Item		
25.00	Local and other authorities notice clause - The contractor shall comply with and give all notices required by any Regulations, Act or by Law of any Local Authority or of any Public Service, Company or Authority who have any jurisdiction with regard to the works or with those systems the same are or will be connected and he shall pay and indemnify the Government against any fees or charges legally demandable under any regulation or by-law in respect of the works; provided that the said fees and charges if not expressly included in the contract sum or stated by way of provisional sum shall be added to the contract sum.	1	Item		
26.00	Patent Rights clause - The contractor shall fully indemnify the Government of Kenya; against any action, claim or proceeding relating to infringement of any patent or design rights, and pay any royalties which may be payable in respect of any article or any part thereof, which shall have been supplied by the contractor to the Project Manager.	1	Item		
27.00	Mobilization and Demobilization clause -No claim will be entertained where the contractor has not made any provision for mobilization and demobilization of labour, plant and equipment in the preliminary bills of quantities.	1	Item		
	Sub-Total C/F to Next Page				

SCHEDULE NO. 1: SUB-CONTRACT PRELIMINARIES CONTINUED.....

Item	Description	Qty	Unit	Rate (Kshs)	Amount (Kshs)
	Sub-Total B/F from Previous Page				
28.00	Supervision by Engineer and site meetings clause - A competent Project Engineer appointed by the Chief Engineer as his representative shall supervise the Contract works. The Project Engineer shall be responsible for issuing all the site instructions in any variations to the works and these shall be delivered through the Contractor with the authority of the Project Manager. Any instructions given verbal shall be confirmed in writing. The Sub Contractor shall in his tender allow for the provision of management meetings and site inspections, as instructed by the Engineer, and also profit and attendance on these funds. The funds shall be expended according to Project Manager's instructions to the Contractor.	1	Item	200,000.00	200,000.00
29.00	Allow for Taxes, Profit and Attendance for the above Item		%		
30.00	Contract obligation and employers obligation clause - No claims will be entertained for pre-financing of the project by the sub-contractor, or for loss of profit (expectation loss) in case of premature termination, reduction or increase of works as the sub-contractor shall be deemed to have taken adequate measures in programming his works and expenditure and taken necessary financial precaution while executing the works.	1	Item		
31.00	Any other preliminaries	1	Item		
	Total for Bill No. 1: Sub-Contract Preliminaries C/F to Price Summary Page				

SCHEDULE NO. 1: ELECTRICAL INSTALLATIONS WORKS

Item	Description	Qty	Unit	Rate (Kshs)	Amount (Kshs)
	Supply, Install, test and commission the following:				
1.01	Lighting points comprising wiring in 3x1.5mm ² Single Core PVC insulated Copper Cables drawn in concealed 20mm diameter HG PVC conduits complete with all necessary accessories but excluding switches and fittings for:-				
	(a) One Way Switching.	30	No.		
	(b) Two Way Switching.	60	No.		
1.02	a) 10A, chrome coated lighting switch plates as Panasonic, Crabtree or approved equivalent as follows:				
	(i) 1 gang 1 way	3	No.		
	(ii) 1 gang 2 way	4	No.		
	(iii) 3 gang 1 way	1	No.		
	(iv) 3 gang 2 way	4	No.		
	b) 10A, chrome coated architrave lighting switch plates as Panasonic, Crabtree or approved equivalent as follows:				
	(i) 1 gang 2 way	4	No.		
	(ii) 2 gang 2 way	2	No.		
	(iii) 3 gang 2 way	2	No.		
	LIGHTING FITTINGS				
1.03	Lighting fittings complete with all accessories including LED drivers, lamps of appropriate wattage and colour rendering and fixing materials as follows:				
	(a) 36W, 600x600mm, LED Panel Light, Recess Mountable, daylight 6500K, with High efficiency LED panel delivering at least 100lm/W and an average lifetime of 50,000 hrs as Philips Coreline, Osram LEDvance or approved equivalent	26	No.		
	(b) Ditto but with Emergency battery pack	10	No.		
	(c) 24W, 2200lm, 4000K, 200mm diameter, ceiling recess mounted, LED circular edge lit panel, IP44 with cool white output and Long lamp life above 50,000 hours as Thorn Omega C LED, Philips or approved equivalent	10	No.		
	(d) 9W, 100mm diameter, Low Voltage LED downlight, satin finish, aluminium reflector and silver effect, IP44 with warm white output, average lamp life of at least 30,000 hours and suitable for recessed installation in standard ceiling as Thorn D-co LED, Philips, LEDVANCE or approved equivalent	32	No.		
	(e) IP 65 rated, Compact and flexible XLX Mini Neon Strip Light of high lighting homogenity, colour temperature, 2700K, 11x11mm, 12V, 11W/M c/w with self adhesive tape on the reverse for fast installation and suitably rated compatible LED Power Supply (LED driver) as Thorn ArrowFlex or approved equivalent.	120	Lm.		
	(f) 21W, 200mm diameter Low Voltage LED downlight with cool white output, IP65 rated, satin finish, aluminium reflector and silver effect and suitable for recessed installation in standard ceiling as Philips or approved equivalent	3	No.		
	Sub-Total C/F to the Next Page				

SCHEDULE NO. 1: ELECTRICAL INSTALLATIONS WORKS CONTINUED.....

Item	Description	Qty	Unit	Rate (Kshs)	Amount (Kshs)
	Sub-Total B/F from Previous Page				
	(g) 24W, 2200lm, 6500K, recessed 1200mm (4ft) LED batten luminaire c/w acrylic diffuser as Thorn Equaline or approved equivalent	1	No.		
	(h) 1200mm, IP65 rated single LED fitting with 14W, 4000K, tough exterior, moist and dust proof and average lifetime of at least 30,000hrs for mirror lighting as ThornEco Julie 1200 LED or approved equivalent	1	No.		
	(i) Self-contained, double-sided, Exit sign with 5W LED lamp for non-maintained emergency lighting for 3 hour duration as Thorn, Sapphire or approved equivalent	2	No.		
1.04	TRUNKING & DUCTING				
	i) 150x50mm two (2) compartment powder coated trunking manufactured in 14 swg galvanized mild steel sheet and finished in cream powder coating to details shown complete with covers and all fixing accessories. Allow for colour change to Architect's detail.	90	Lm.		
	ii) Factory made powder coated corner bends for the above trunking.	12	No.		
	iii) Powder coated twin punched outlet plate for fixing twin socket outlets.	20	No.		
	iv) Ditto but for data/telephone/single switched socket outlets.	17	No.		
	v) Carry out bonding throughout the entire length of the above trunking and connect to earthing.	1	Item		
1.05	Lay HG/PVC conduiting of size 2x50mm diameter HG/PVC ducts from the electrical service duct to the metal trunkings.	30	Lm.		
	POWER POINTS				
1.06	a) Ring mains socket outlet point comprising wiring in 3x2.5mm sq. single core PVC insulated copper cables drawn in concealed 25 mm diameter Heavy Gauge PVC conduits complete with all the necessary accessories.	6	No.		
	b) Ring mains socket outlets comprising wiring in 3x2.5mm sq. single core PVC insulated copper cables drawn in trunking complete with all the necessary accessories.	20	No.		
1.07	13A switched chrome coated socket outlet plates with neon indicator as Panasonic or an approved equivalent.				
	(a) Twin outlet.	26	No.		
1.08	Hand Drier's Power Point, wired in 3x 2.5sq mm PVC insulated single core copper cables drawn in concealed 25mm diameter HG PVC conduits complete with all accessories but excluding the D.P switch.	1	No.		
1.09	20A, metal clad with Chrome finish DP control switch with neon light and cord outlet for item above as Panasonic or approved equivalent	1	No.		
1.10	Instanteneous Shower Water Heater Power Point, comprising wiring in 3 x 4mm2 PVC insulated single core copper cables drawn in concealed 25mm diameter HG PVC conduits complete with all necessary accessories but excluding the D.P switch.	1	No.		
	Sub-Total C/F to the Next Page				

SCHEDULE NO. 1: ELECTRICAL INSTALLATIONS WORKS CONTINUED.....

Item	Description	Qty	Unit	Rate (Kshs)	Amount (Kshs)
	Sub-Total B/F from Previous Page				
1.11	20A, metal clad with Chrome finish DP control switch with neon light and cord outlet for item above as Panasonic or approved equivalent	1	No.		
1.12	Undersink Water Heater's Power Point wired in 3 x 4mm2 PVC insulated single core copper cables drawn in concealed 25mm diameter HG PVC conduits complete with all necessary accessories but excluding the D.P switch.	1	No.		
1.13	20A, metal clad with Chrome finish DP control switch with neon light and cord outlet for item above as Panasonic or approved equivalent	1	No.		
1.14	Toilet Extract Fan's Power Point wired in 3 x 2.5mm2 PVC insulated single core copper cables drawn in concealed 25mm diameter HG PVC conduits complete with all necessary accessories but excluding the D.P switch.	1	No.		
1.15	20A, metal clad with Chrome finish DP control switch with neon light and cord outlet for item above as Panasonic or approved equivalent	1	No.		
1.16	Motorized Sliding Door Power Point wired in 3 x 2.5mm2 PVC insulated single core copper cables drawn in concealed 25mm diameter HG PVC conduits/trunking complete with all necessary accessories but excluding the D.P switch.	1	No.		
1.17	20A, metal clad with Chrome finish DP control switch with neon light and cord outlet for item above as Panasonic or approved equivalent	1	No.		
1.18	Cooker (1-Φ) Power Point, comprising of 3x6mm ² PVC insulated single core copper cables drawn in concealed 25mm diameter HG PVC conduits complete with all accessories.	1	No.		
1.19	45A, metal clad with Chrome finish, DP Cooker Control Unit with 13A integral Socket Outlet and Pilot Lamp marked 'As Per Application' for item above as Panasonic or approved equivalent.	1	No.		
1.20	Cooker Connection Unit for flush mounting and wired from Cooker Control Unit.	1	No.		
1.21	TELEVISION POINTS				
	a) TV outlet point wired in 75 Ohms Screened Coaxial TV cables drawn in concealed 20mm diameter HG/PVC conduits and linked to the antenna via draw in boxes.	4	No.		
	b) TV outlet plate with polished chrome finish as Panasonic or approved equivalent.	4	No		
	c) 300mmx250mmx150mm, 18SWG, powder coated, telephone draw box spray painted to approval.	2	No		
	DATA, VOICE & ACCESS CONTROL POINTS				
1.22	Data/Telephone outlet point done in 25mm diameter HG PVC conduits concealed in building fabric complete with draw wire, Data/Voice faceplates and any other necessary accessory.	8	No.		
1.23	Indoor wireless access point done in 25mm diameter HG PVC conduits concealed in ceiling complete with draw wire and any other necessary accessory. (approx. 20m for each point from the communication room)	1	No.		
1.24	Security door access control points using 25mm diameter heavy gauge PVC conduits concealed inside ceiling complete with draw wire and any other necessary accessory. (approx. 20m for each point from the communication room)	1	No.		
	Sub-Total C/F to the Next Page		l		

SCHEDULE NO. 1: ELECTRICAL INSTALLATIONS WORKS CONTINUED.....

Item	Description	Qty	Unit	Rate (Kshs)	Amount (Kshs)
	Sub-Total B/F from Previous Page				
1.25	FIRE DETECTION AND ALARM SYSTEM				
	a) Outlet for Fire Alarm Panel's wired in 3 x 2.5mm2 Single core PVC insulated copper fire rated cables drawn in concealed 25mm diameter HG PVC conduit complete with all accessories, including 5A fused unswitched connection unit with neon light.	1	No.		
	b) Outlet for fire alarm manual call point/smoke/heat detector comprising box, wired in 3 \times 1.5mm2 fire rated cables drawn in concealed 20mm diameter HG PVC conduit and all accessories.	12	No.		
	c) Addressable Manual Fire break glass call point unit as MENVIER or approved equivalent complete with a packet of 5 spare glasses, a packet of 5 spare test keys, a spare back box and a hinged cover to be installed recessed in building fabric.	2	No.		
	d) Addressable Electronic Fire Alarm Sounder complete with Red Flashing Beacon Light as MENVIER or approved equivalent.	2	No.		
	e) Addressable Photometric Smoke Detector as Menvier MENVIER or equal and approved.	7	No.		
	f) Addressable Rate of Heat Rise Detector as Menvier MENVIER or equal and approved.	1	No.		
	g) 1 - Loop zone addressable fire alarm control panel complete with 72hrs autonomous time emergency batteries as Menvier DF60001 or equal and approved.	1	No.		
1.26	DISTRIBUTION BOARD AND SUB-MAIN CABLING 6 Ways TPN, surface mounted Distribution Board complete with 100A integral isolator as HAGER, C&S, SCHNEIDER ELECTRIC or an approved equivalent complete with all accessories but excluding MCBs. MCBs for item above	1	No.		
	(i) 10A SP	4	No.		
	(ii) 20A SP	3	No.		
	(iii) 32A SP	4	No.		
	(iv) 45A SP	1	No.		
	(v) SP Spareway	3	No.		
	(vi) TP Spareway	1	No.		
1.28	Carry out concise permanent traffolyte labelling for all the sub-circuits in item above.	1	Item		
	SUB-MAIN POWER DISTRIBUTION CABLE				
1.29	5x16mm ² PVC insulated Single core Copper cables in 50mmØ concealed HG PVC conduits complete with appropriate cable glands and any other necessary accessory.	10	Lm.		
	Total for <u>Schedule No. 1: Electrical Installation Works</u> C/F to Price Colle	ection Page	l e - Electri	cal Works	

SCHEDULE NO. 2: STRUCTURED CABLING WORKS

Item	Description	Qty	Unit	Rate (Kshs)	Amount (Kshs)
	Supply, Install, test and commission the following:				
	HORIZONTAL CABLING				
2.01	Cat 6A, UTP 4-pair screened cable as Siemon or its approved equivalent pulled between cabinet and outlet plates.	2,700	Lm.		
2.02	3M, RJ45-RJ45 Cat 6A, UTP factory terminated patch cords as Siemon or its approved equivalent for use at workstation area for data outlets.	34	No.		
2.03	1M, RJ45-RJ45 Cat 6A, UTP factory terminated patch cords as Siemon or its approved equivalent to be used in cabinet.	34	No.		
2.04	RJ45 Cat 6A, UTP (Dual) Data and Voice outlets complete with faceplates and labelling system as Siemon or its approved equivalent.	17	No.		
	BACKBONE CABLING FROM EQUIPMENT ROOM AT 1 ST FLOOR TO 12 TH FLOOR AND GENERAL REQUIREMENTS				
2.05	8-Core Multimode Outdoor Fibre Optic Cable as data backbone to Server Room complete with connectors to active components and all terminations to active equipment i.e. floor edge switch.	140	Lm.		
2.06	SFP fibre modules as CISCO or approved equivalent.	2	No.		
2.07	SC-SC fibre patch cord complete with connectors	2	No.		
2.08	Cable Ties and Self Adhesive Labels for Cable Labelling (Packets of 200 Labels each)	1	Item		
2.09	200mm x 50mm deep Deep Perfotrated GI cable tray complete with all accessories As Manufactured by Power Technics or approved equivalent.	40	Lm.		
2.10	CABINETS 27U, 600mmx800mm, Free standing equipment and server cabinet with lockable door, low noise (low Db) fans and Power Distribution Units (PDU) to accommodate power for the active devices (power outlet sockets - dditional 6-Way power extension cable, surge protected within the cabinet), grounding kits and castors as described in particular specifications.	1	No.		
2.11	22U, 600mmx800mm, Free standing equipment cabinet with lockable door, low noise (low Db) fans and power outlet sockets (Additional 6-Way power extension cable, surge protected within the cabinet), grounding kits and castors as described in particular specifications.	1	No.		
2.12	24 Port RJ45 Cat 6A, Data/Voice Patch Panel for UTP termination as Siemon or its equal and approved equivalent.	2	No.		
2.13	2U Cable Manager/Organizers as Siemon SA002021 or its equal and approved equivalent.	2	No.		
2.14	240V, 50Hz, 3000VA, Rack Mountable APC Smart-UPS RM SMT3000 RM 2U (240V) Uninterupted Power Supply unit (UPS) with USB and Serial Port or an approved equivalent.	1	No.		
2.15	240V, 50Hz, 2000VA, Rack Mountable APC Smart-UPS RM SMT2000 RM 2U (240V) Uninterupted Power Supply unit (UPS) with USB and Serial Port or an approved equivalent.	1	No.		
	Sub-Total C/F to the Next Page	l			

SCHEDULE NO. 2: STRUCTURED CABLING WORKS CONTINUED.....

Item	Description	Qty	Unit	Rate (Kshs)	Amount (Kshs)
	Sub-Total B/F from Previous Page				
2.16	Grounding and bounding kit complete with 50mm diameter copper bounding bar and 6mm thick green and yellow wire. The Earthing of the system is to be to the approval of the Engineer.	2	Lot		
	ACTIVE COMPONENTS				
2.17	24 Port POE+ Switch c/w 1G SFP Uplink Ports & 10G Uplinks as described in particular specifications as Cisco Catalyst 9300-24P Series or its approved equivalent.	1	No.		
2.18	24 Port Edge Switch - Managed POE network switch c/w 1G SFP Uplink Ports as described in particular specifications as Cisco Meraki or its approved equivalent.	1	No.		
2.19	Wireless Access Point, with POE support, with dual-band radios support up to 450 Mbps per radio to maximize capacity and coverage, Robust security including WPA2, 802.1X with secure authentication, 10/100/1000 Ethernet, with support for 802.3af PoE as CISCO Small Business Wireless Access Point or equal and approved equivalent	1	No.		
2.20	Allow for Labelling, Testing, Commissioning and Siemon Certification.	1	Lot		
2.21	Provide for fiber cable testing, preparation and presentation of warranties and documentation, cabling layout diagrams, indelible point labels and preparation and submission of individual test results (for each point and for all point to be submitted as a bound report). Attach printed results and soft copy	1	Lot		
2.22	Any other Item necessary for successful completion of this installation as per the system you propose to instal (Please list the items, price and include in your totals)				
	a)				
	b)				
	c)				
	Total for <u>Schedule No. 2: Structured Cabling Works</u> C/F to Price Collec	tion Page	- Electric	al Works	

F/11

SCHEDULE NO. 3: IP-PABX SYSTEM WORKS

ltem	Description	Qty	Unit	Rate (Kshs)	Amount (Kshs)
	Supply, Install, test and commission the following:				
	IP-PABX SYSTEM				
3.01	Rack mountable IP-PABX System c/w all interfaces, distribution panel, softwares, licenses and other installation accessories compliant with minimum specifications outlined in the Particular Specifications Section of the document as Cisco, Alcatel Lucent, Juniper Networks or its approved equivalent	1	No.		
	IP TELEPHONES				
3.02	IP Executive Telephones with Speakerphone as specified in the Particular Specifications as Cisco, Alcatel-Lucent or its approved equivalent	2	No.		
3.03	IP Telephones with call queuing & forwarding c/w minimum 4.3 inch LED screen for ease of reception duties as described in the Particular Specifications section and as Cisco, Alcatel-Lucent or its approved equivalent	2	No.		
3.04	IP Standard Telephones with Speakerphone and minimum 4.3 inch LED screen and as specified in the Particular Specifications as Cisco, Alcatel-Lucent or equal and approved equivalent	6	No.		
3.05	Allow for termination, configuration, testing, labelling of all circuits and documentation	1	Item		
3.06	Provide telecommunication earth to the IP-PABX	1	No.		
3.07	Call management software capable of supporting the proposed IP-PABX and with technical specifications as described in particular specifications section of the document	1	Item		
3.08	Any other Item necessary for successful completion of this installation as per the system you propose to instal. (Please list the items, price and include in your totals)				
	a)				
	b)				
	c)				
3.09	Allow for the connection by the Telecommunications Service Provider	1	Item	150,000.00	150,000.00
	Total for <u>Schedule No. 3: IP-PABX System Works</u> C/F to Price Collecti	ion Page -	Electrica	l Works	

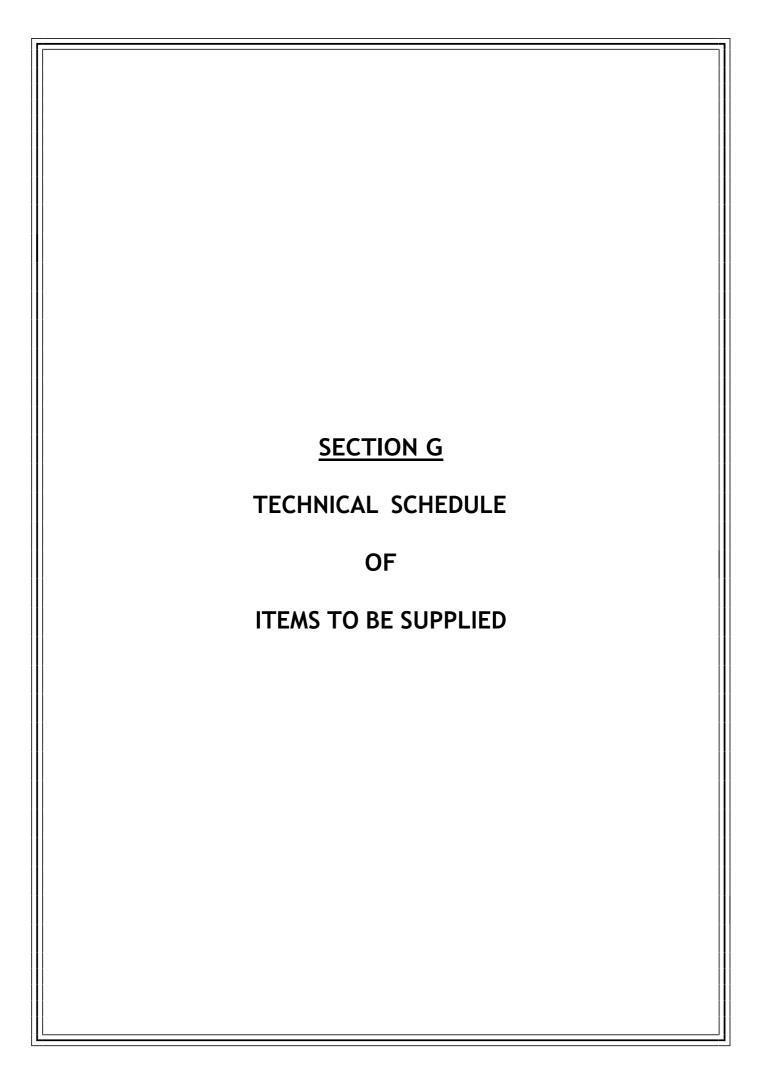
SCHEDULE NO. 4: ACCESS CONTROL SYSTEM WORKS

	Supply, Install, test and commission the following:				
C	CONTROL DANIEL				
	IP Based Single Door Access Controller c/w integrated power supply and batteries and with all accessories as specified in particular specifications as Suprema or an approved equivalent.	2	No.		
E	ELECTROMAGNETIC LOCK				
4.02 d	An Electromagnetic Lock of 600Kg Force complete with striking plates installed on each door, door closure, power supply and other installation accessories as described in particular specifications or an approved equivalent	2	No.		
	READERS				
4.03 I	IP Based Door Reader with Biometric (Finger) and Proximity Card Reader and complete with keypad and USB port as specified in Particular Specifications as Suprema or an approved equivalent.	2	No.		
	Exit Slave Door Reader with Biometric, Keypad and Proximity Card Capabilities as Suprema or an approved equivalent	2	No.		
4.05 E	Emergency Break Glass fire escape facility in the event of fire.	2	No.		
4.06	Override Key Switch	2	No.		
4.07	Door Exit Button/Switch	2	No.		
4 HX	Desk mounted tag registration reader USB, 125kHz/13.56Mhz as Suprema or approved equivalent	1	No.		
C	CARDS				
	Proximity Cards with the individual employee's name and photograph as specified in Particular Specifications.	50	No.		
	Pair Mylar 0.22mm Mylar Screened Cable, aluminium screen tinned annealed copper conductor for wiring entire access control system	200	Lm.		
4.11 P	Provide for Programming, testing and commissioning of the installed system	1	Lot		
	Any other Item necessary for successful completion of this installation as per the system you propose to instal. (Please list the items, price and include in your totals)				
a	a)	-			
b	p)				
С	c)				
	Total for Schedule No. 4: Access Control System Works C/F to Price College	ection Pag	e - Electr	ical Works	

PRICE COLLECTION PAGE - ELECTRICAL WORKS

ITEM	DESCRIPTION	AMOUNT (KSHS)
1.00	TOTAL FOR BILL NO. 1: SUB-CONTRACT PRELIMINARIES	
2.00	TOTAL FOR SCHEDULE NO. 1: ELECTRICAL INSTALLATION WORKS	
3.00	TOTAL FOR SCHEDULE NO. 2: STRUCTURED CABLING WORKS	
4.00	TOTAL FOR SCHEDULE NO. 3: IP-PABX SYSTEM WORKS	
5.00	TOTAL FOR SCHEDULE NO. 4: ACCESS CONTROL SYSTEM WORKS	
6.00	Allow for preparation of 2no. copies of "As Installed" Drawings (Hard & Soft Copies)	
7.00	Training of key personnel on usage and operation of systems installed	
8.00	Allow for Contingency Sum of Kshs. 300,000.00 to be expended at the discretion of the Engineer	300,000.00
	TOTAL FOR <u>ELECTRICAL WORKS</u> C/F TO PRICE SUMMARY PAGE OF THE BOQ FOR MAIN WORKS	
Total An	nount in Words (Kenya Shillings)	
Bidder's	Name (Domestic) & Official Stamp	
P.O. Box		

Bidder's Name (Domestic) & Official Stamp	
P.O. Box	
SignatureDate	
PIN NOV.A.T Certificate NO	
WitnessAddress	
Signature of Witness	



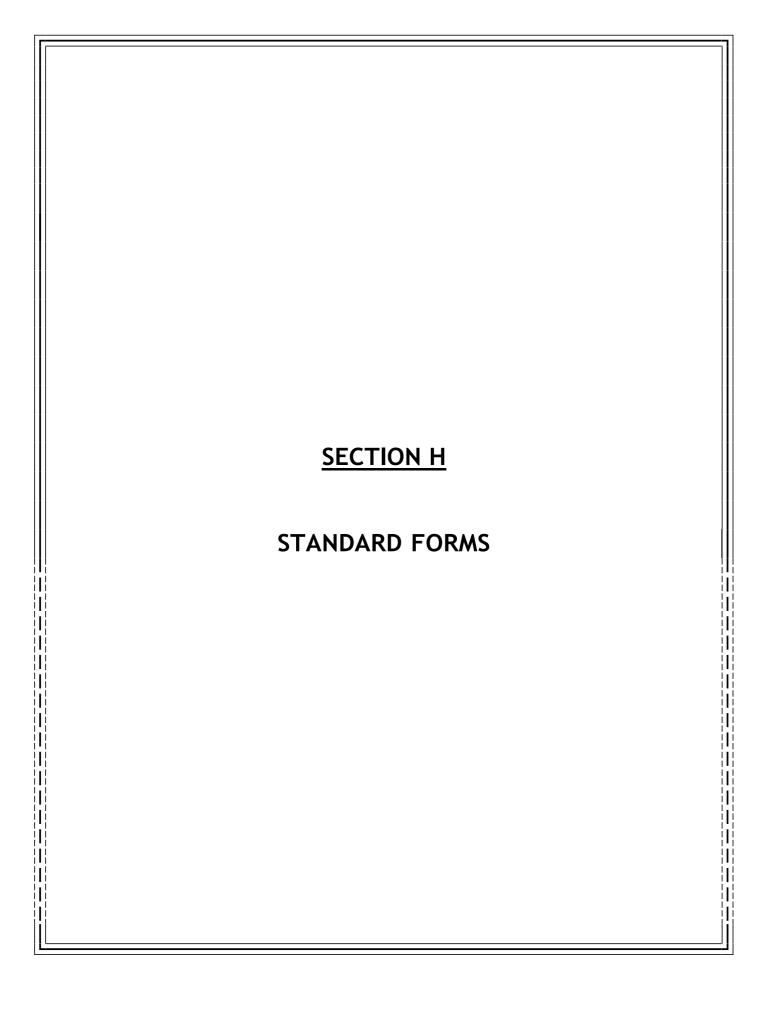
TECHNICAL SCHEDULE

- 1. The technical schedule shall be submitted by tenderers to facilitate and enable the Project Manager to evaluate the tenders, especially where the tenderer intends to supply or has based his tender sum on equipment which differs in manufacture, type or performance from the specifications indicated by the Project Manager.
- 2. The filling of this schedule forms part of Technical Evaluation of the tenders, and bidders shall therefore be required to indicate the type/make and country of origin of all the materials and equipment they intend to offer to the employer in this schedule.
- 3. This schedule shall form part of the technical evaluation criterion, and tenderers are therefore advised to complete the schedule as they shall be considered responsive.

TECHNICAL SCHEDULE OF ITEMS TO BE SUPPLIED (To be completed by the Tenderer)

ITEM	DESCRIPTION	TYPE/MAKE	MODEL	COUNTRY OF ORIGIN
1	Cable Trunking			
2	HG PVC Conduits			
3	Distribution board			
4	MCBs			
5	MCCBs			
6	Cables			
	 Single core PVCI Copper 			
	Armoured Copper (PVC/SWA/PVC)			
7	Lighting Fittings			
8	Lighting Switches			
9	Socket Outlets			
10	DP Switches			
11	Cooker Control Units			
12	Addressable Heat & Smoke Detectors			
13	Addressable Fire Alarm Control Panel			
14	Addressable Call Point			

ITEM	DESCRIPTION	TYPE/MAKE	MODEL	COUNTRY OF ORIGIN
1	Data Switches			
2	CAT 6A Cable			
3	Patch Panels			
4	UPSs			
5	Data Cabinets			
6	Data Outlet			
7	SFP Fiber Modules			
8	Cable Managers			
9	Patch Cords			
10	Faceplate			
11	IP-PABX			
12	IP-Executive Phone			
13	IP- Standard Phone			
14	Access Control System			



CONTENTS OF SECTION H

	<u>TITLE</u>	<u>PAGE</u>
1.	Key Personnel	H/1
2.	Schedule of Contracts completed in the last five (5) years	H/2
3.	Schedule of on-going projects	H/3
4.	Contractor's Equipment	H/4
5.	Details of Litigation or Arbitration Proceedings	H/5

NOTE:

1.0 Tenderers must duly fill these Standard Forms as a mandatory requirement as they will form part the evaluation criteria.

KEY PERSONNEL

Qualifications and experience of key personnel proposed for administration and execution of the Contract.

S/NO.	NAME	HIGHEST QUALIFICATION (Attach proof)	YEARS OF EXPERIENCE (GENERAL)	YEARS OF EXPERIENCE IN PROPOSED POSITION
1.				
2.				
3.				
4.				
5.				
6.				
7.				
8.				

I certify that the above information is correct.		
••••••		
Title	Signature	Date

CONTRACTS COMPLETED IN THE LAST FIVE (5) YEARS

Work performed on works of a similar nature, complexity and volume over the last 5 years.

PROJECT NAME	NAME OF CLIENT	TYPE OF WORK AND YEAR OF COMPLETION	VALUE OF CONTRACT (KSHS.)

I certify that the above works were successfully carried out and completed by ourselve		
••••••	•••••	••••••
Title	Signature	Date

SCHEDULE OF ON-GOING PROJECTS

Details of on-going or committed projects, including expected completion date.

PROJECT NAME	NAME OF CLIENT	CONTRACT SUM	% COMPLETION	COMPLETION DATE

I certify that the above works are currently being carried out by ourselves.			
Title	Signature	Date	

$\frac{\text{SCHEDULE OF MAJOR ITEMS OF CONTRACTOR'S EQUIPMENT PROPOSED FOR CARRYING OUT}{\text{THE WORKS}}$

ITEM OF EQUIPMENT	DESCRIPTION, MAKE AND AGE (Years)	CONDITION (New, good, poor) and number available	OWNED, LEASED (From whom?), or to be purchased (From whom?)

DETAILS OF LITIGATION OR ARBITRATION PROCEEDINGS IN WHICH THE TENDERER HAS BEEN INVOLVED AS ONE OF THE PARTIES IN THE LAST 5 YEARS

1.	
2.	
3.	
4.	
5.	
6.	
7.	
8.	
9.	
10	



MINISTRY OF CO-OPERATIVES AND MICRO, SMALL & MEDIUM ENTERPRISE (MSMES) DEVELOPMENT

STATE DEPARTMENT FOR CO-OPERATIVES

PROPOSED OFFICE PARTITIONING FOR PRINCIPAL SECRETARY FOR MINISTRY OF CO-OPERATIVES & MSME DEVELOPMENT ON 12TH FLOOR NSSF BUILDING.

W.P. ITEM NO. D1184 NB/NB/2201 - JOB NO. 11108A

TENDER DOCUMENT FOR

SUPPLY, DELIVERY, INSTALLATION, TESTING AND COMMISSIONING OF SANITARY FITTINGS, INTERNAL PLUMBING, INTERNAL DRAINAGE, FIRE SUPRESSION EQUIPMENT.

CLIENT

PRINCIPAL SECRETARY

STATE DEPARTMENT FOR CO-OPERATIVES MINISTRY OF CO-OPERATIVES & MICRO, SMALL AND MEDIUM ENT. DEVELOPMENT P.O. BOX 30547-00100 NAIROBI

CHIEF ARCHITECT

STATE DEPARTMENT FOR PUBLIC WORKS P.O. BOX 30743-00100 NAIROBI

CHIEF ENGINEER MECHANICAL (BS)

STATE DEPARTMENT FOR PUBLIC WORKS P.O. BOX 30743-00100 NAIROBI

CHIEF ENGINEER STRUCTURAL

STATE DEPARTMENT FOR PUBLIC WORKS P.O. BOX 30743-00100 NAIROB

PROJECT MANAGER

THE WORKS SECRETARY
STATE DEPARTMENT FOR PUBLIC WORKS
P. O. BOX 30743 – 00100
NAIROBI

CHIEF QUANTITY SURVEYOR

STATE DEPARTMENT FOR PUBLIC WORKS P.O. BOX 30743-00100 NAIROBI

CHIEF ENGINEER ELECTRICAL (BS)

STATE DEPARTMENT FOR PUBLIC WORKS P.O. BOX 30743 – 00100 NAIROBI

TABLE OF CONTENTS

<u>TITLE</u>	<u>PAGE</u>
Special Notes	(i)
SECTION A: Tender Evaluation Criteria	A-1 to A-3
SECTION B: General Mechanical Specifications	B-1 to B-7
SECTION B: Particular specifications for Plumbing and Drainage	C-1 to C-7
SECTION C: Particular Specification for fire equipment	D- 1 to D-4
SECTION D: Bills of Quantities & Schedule of Unit Rates	E-1 to E-16
SECTION E: Technical Schedule of Items to be supplied	F-1 to F-2
SECTION F: Schedule of Drawings	G-1
SECTION G: Standard Forms	H-1 to H-5

SPECIAL NOTES

- 1. These notes shall form part of the Instructions to Tenderers and Conditions of Contract.
- 2. The tenderer is required to check the number of pages in this document and should he find any missing, or in duplicate or indistinct he should inform the Principal Secretary for Public Works, Works Building, Nairobi at once and have the same rectified.
- 3. Should the tenderer be in any doubt about the precise meaning of any item or figure, for any reason whatsoever, he must inform the Principal Secretary for Public Works, in order that the correct meaning may be decided before the date of submission of tender.
- 4. No liability will be admitted nor claim allowed, in respect of errors in the tender due to mistakes in the specification, which should have been rectified in the manner, described above.
- 5. All tenderers must make a declaration that they have not and will not make any payment to any person who can be perceived as an inducement to enable them to win this tender.
- 6. Any tenderer whose firm uses the titles "Engineer" and "Engineers" must produce evidence of registration of at least one of the directors by the Engineers Board of Kenya (EBK) to avoid disqualification.

SECTIONA: TENDER EVALUATION CRITERIA

TENDER EVALUATION CRITERIA

Note: The tenderer, who shall be domestic subcontractor to the Main Contractor upon award of the tender, must comply with the following conditions and instructions failure to which the tender shall be rejected.

After tender opening, the tenders will be evaluated in 2 stages, namely:

- 1. Preliminary Evaluation;
- 2. Technical Evaluation:

STAGE 1: PRELIMINARY EVALUATION

This stage of evaluation shall involve examination of the mandatory requirements as set out in the Tender Advertisement Notice or Letter of Invitation to Tender and any other conditions stated in the bid document.

These conditions shall include the following:

- i) Company Certificate of incorporation/registration:
- ii) Current National Construction Authority Registration certificate (NCA7) and above in Mechanical Engineering (Plumbing and Drainage and Fire Protection Works) and current annual practicing license;
- iii) Valid Tax Compliance Certificate;
- iv) Provide a copy of valid business permit;
- v) Dully filled, signed and Stamped Statement of Compliance;
- vi) Dully filled (in ink) Bills of quantities in the format provided;
- vii) Compliance with Technical Specifications;

Eligibility Assessment Table

	,	COMPLIANCE	
S/NO.	MANDATORY REQUIREMENTS	COMPLIANCE YES	NO
<u>0/110.</u>	MIANDATORT REQUIREMENTO	120	NO
(i)	Valid copy of certificate of incorporation/ Registration.		
(ii)	Valid copy of NCA Registration certificate, NCA 7 and above in Mechanical installations and plumbing works.		
(iii)	Valid annual NCA practicing license.		
(iv)	Valid current tax compliance certificate.		
(v)	Valid copy of business permit.		
(vi)	Dully filled, signed and Stamped Statement of Compliance		
(vii)	Compliance to technical specifications.		
(viii)	Domestic sub-contractors must sign and stamp the summary page of their respective specialist works Bill of Quantities on the tender document.		
	RESPONSIVENESS		

The tenderers who does not satisfy any of the above mandatory requirements shall be considered Non-Responsive and their tenders will not be evaluated further.

STAGE 2: TECHNICAL EVALUATION

A.COMPLIANCE TO TECHNICAL SPECIFICATIONS.

Note:

On compliance with Technical Specifications, bidders shall supply equipment /items which comply with the technical specifications set out in the bid document. In this regard, the bidder will be required to submit relevant technical brochure/catalogues with the tender document, highlighting (using a mark-pen or highlighter) the Catalogue Number/Model of the proposed items. Such brochure/catalogues should indicate comprehensive relevant data of the proposed equipment/items which should include but not limited to the following:

- (i) Standards of manufacture;
- (ii) Performance ratings/characteristics;
- (iii) Material of manufacture;
- (iv) Electrical power ratings; and
- Any other necessary requirements so as to comply with the bid technical specifications.

The bid will then be analyzed, using the information in the technical brochures, to determine compliance with <u>key technical specifications</u> for the works/items as indicated in the tender document. Bidders not complying with **any** of the <u>key Technical Schedule specifications</u> shall be <u>Non-Responsive</u> while those meeting all the key technical specifications shall be <u>Responsive</u> (evaluation committee may add more key requirements from the bid technical specifications.

The tenderer shall also fill in the Technical Schedule as Specified in the tender document for Equipment's and items indicating the Country of Origin, Model/Make/Manufacturer and catalogue numbers of the Items/ Equipment they propose to supply.

Eligibility Assessment Table

ITEM	DESCRIPTION	YES	NO
1	SANITARY FITTINGS. (attach relevant technical brochures/		
	catalogues as described in the Bill of Quantities)		
	i)Standard of manufacturer		
	ii) Electrical power ratings (for under sink and shower water heaters)		
2	CPVC, PVC PIPES AND FITTINGS(attach relevant technical		
	brochures/ catalogues as described in the Bill of Quantities)		
	i)Manufacturer and pipe class.		
3	STANDARD FORMS To fill the Standard Forms provided in the bid document for the purposes of providing the required information. The tenderers may also attach the required information if they so desire		
	RESPONSIVENESS		

The tenderers who do not satisfy any of the above mandatory requirements shall be considered Non-Responsive and their tenders will not be evaluated further.

B. Assessment for eligibility.

The tender document shall be examined based on a detailed scoring plan shall be as shown in table 1 below.

The award of points for the STANDARD FORMS considered in this section shall be as shown below

<u>PARAMETER</u>	MAXIMUM POINTS
(i) Key personnel	20
(ii) Contract Completed in the last Five (5) years	20

	TOTAL	70
(iv)	Schedules of contractor's equipment	20
(iii)	Schedules of on-going projects	- 10

Eligibility Assessment Table

ltem	Description	Points Scored	Max Poir	
i	Key Personnel (Attach evidence)			
	FOREMAN.			
	At least one to be Degree/ Diploma holder in relevant Engineering field with a minimum of 5 years relevant experience. (No certificate attached is 0 points)		6	
	SITE SUPERVISOR.			
	 At least one to be a Diploma holder in relevant Engineering field with a minimum of 5 years relevant experience. (No certificate attached is 0 points) 		6	
	TECHNICIAN.			20
	 At least one to be a Certificate holder in mechanical/ plumbing installation works with a minimum of 5 years relevant experience. (No certificate attached is 0 points) 		4	
	ARTISAN.			
	 At least 2No with a trade test certificate in mechanical/ plumbing installation works with a minimum of 3 years relevant experience. (No certificates attached is 0 points) 		4	
ii	Contracts completed in the last five (5) years (Max of 3 No. Projects)- Provide Evidence			
	Project of similar nature, complexity and magnitude (10 points)		2	0
	Project of similar nature but of lower value than the one in consideration			
	(No completed project of similar nature Opoints)			
iii	 On-going projects – Provide Evidence At least one Project of similar nature, complexity and magnitude (4 points) At least one Project of similar, nature complexity and magnitude (4 points) (No project of similar nature, complexity and magnitude 2 points) 		1	0
iv	Schedule of contractor's equipment and transport (proof or evidence of			
	ownership/Lease)			
	a) Relevant Transport (at least 2No.)		10	20
	Means of transport (Vehicle 10points) (No means of transport0points)			20
	b) Relevant Equipment (at least 5No.)			
	Has relevant equipment for work being tendered for (10points) (No relevant equipment for work being tendered for0points)		10	
	TOTAL		7	0
	Responsiveness			

The tenderers who scores below 40 points in the above mandatory requirements shall be considered Non-Responsive and their tenders will not be evaluated further.

SECTION B: GENERAL MECHANICAL SPECIFICATIONS

SECTION B

GENERAL MECHANICAL SPECIFICATION

CLAUSE	DESCRIPTION	PAGE
1.01	GENERAL	B-1
1.02	QUALITY OF MATERIALS	B-1
1.03	REGULATIONS AND STANDARDS	B-1
1.04	ELECTRICAL REQUIREMENTS	B-2
1.05	TRANSPORT AND STORAGE	B-2
1.06	SITE SUPERVISION	B-2
1.07	INSTALLATION	B-2
1.08	TESTING	B-2
1.09	COLOUR CODING	B-4
1.10	WELDING	B-4

SECTION B:

GENERAL MECHANICAL SPECIFICATION

1.01 General

This section specifies the general requirement for plant, equipment and materials forming part of the Subcontract Works and shall apply except where specifically stated elsewhere in the Specification or on the Contract Drawings.

1.02 **Quality of Materials**

All plant, equipment and materials supplied as part of the Sub-contract Works shall be new and of first class commercial quality, shall be free from defects and imperfections and where indicated shall be of grades and classifications designated herein.

All products or materials not manufactured by the Sub-contractor shall be products of reputable manufacturers and so far as the provisions of the Specification is concerned shall be as if they had been manufactured by the Sub-contractor.

Materials and apparatus required for the complete installation as called for by the Specification and Contract Drawings shall be supplied by the Sub-contractor unless mention is made otherwise.

Materials and apparatus supplied by others for installation and connection by the Sub-contractor shall be carefully examined on receipt. Should any defects be noted, the Sub-contractor shall immediately notify the Engineer.

Defective equipment or that damaged in the course of installation or tests shall be replaced as required to the approval of the Engineer.

1.03 Regulations and Standards

The Sub-contract Works shall comply with the current editions of the following:

- a) The Kenya Government Regulations.
- b) The United Kingdom Institution of Electrical Engineers (IEE) Regulations for the Electrical Equipment of Buildings.
- c) The United Kingdom Chartered Institute of Building Services Engineers (CIBSE) Guides.
- d) British Standard and Codes of Practice as published by the British Standards Institution (BSI)
- e) The Local Council By-laws.
- f) The Electricity Supply Authority By-laws.
- g) Local Authority By-laws.
- h) The Kenya Building Code Regulations.
- i) The Kenya Bureau of Standards

1.04 <u>Electrical Requirements</u>

Plant and equipment supplied under this Sub-contract shall be complete with all necessary motor starters, control boards, and other control apparatus. Where control panels incorporating several starters are supplied, they shall be complete with a main isolator.

The supply power up to and including local isolators shall be provided and installed by the Electrical Sub-contractor. All other wiring and connections to equipment shall form part of this Sub-contract and be the responsibility of the Sub-contractor.

The Sub-contractor shall supply three copies of all schematic, cabling and wiring diagrams for the Engineer's approval.

The starting current of all electric motors and equipment shall not exceed the maximum permissible starting currents described in the Kenya Power and Lighting Company (KPLC) By-laws.

All electrical plant and equipment supplied by the Sub-contractor shall be rated for the supply voltage and frequency obtained in Kenya, that is 415 Volts, 50Hz, 3-Phase or 240Volts, 50Hz, 1-phase.

Any equipment that is not rated for the above voltages and frequencies shall be rejected by the Engineer.

1.05 Transport and Storage

All plant and equipment shall, during transportation be suitably packed, crated and protected to minimise the possibility of damage and to prevent corrosion or other deterioration.

On arrival at site all plant and equipment shall be examined and any damage to parts and protective priming coats made good before storage or installation.

Adequate measures shall be taken by the Sub-contractor to ensure that plant and equipment do not suffer any deterioration during storage.

Prior to installation all piping and equipment shall be thoroughly cleaned.

If, in the opinion of the Engineer any equipment has deteriorated or been damaged to such an extent that it is not suitable for installation, the Sub-contractor shall replace this equipment at his own cost.

1.06 Site Supervision

The Sub-contractor shall ensure that there is an English-speaking supervisor on the site at all times during normal working hours.

1.07 Installation

Installation of all special plant and equipment shall be carried out by the Sub-contractor under adequate supervision from skilled staff provided by the plant and equipment manufacturer or his appointed agent in accordance with the best standards of modern practice and to the relevant regulations and standards described under Clause 2.03 of this Section.

1.08 Testing

1.08.1 General

The Sub-contractor's attention is drawn to Part 'C' Clause 1.38 of the "Preliminaries and General Conditions".

1.08.2 Material Tests

All material for plant and equipment to be installed under this Sub-contract shall be tested, unless otherwise directed, in accordance with the relevant B.S Specification concerned.

For materials where no B.S. Specification exists, tests are to be made in accordance with the best modern commercial methods to the approval of the Engineer, having regard to the particular type of the materials concerned.

The Sub-contractor shall prepare specimens and performance tests and analyses to demonstrate conformance of the various materials with the applicable standards.

If stock material, which has not been specially manufactured for the plant and equipment specified is used, then the Sub-contractor shall submit satisfactory evidence to the Engineer that such materials conform to the requirements stated herein in which case tests of material may be partially or completely waived.

Certified mill test reports of plates, piping and other materials shall be deemed acceptable.

1.08.3 <u>Manufactured Plant and Equipment – Work Tests</u>

The rights of the Engineer relating to the inspection, examination and testing of plant and equipment during manufacture shall be applicable to the Insurance Companies or Inspection Authorities so nominated by the Engineer.

The Sub-contractor shall give two weeks' notice to the Engineer of the manufacturer's intention to carry out such tests and inspections.

The Engineer or his representative shall be entitled to witness such tests and inspections. The cost of such tests and inspections shall be borne by the Sub-contractor.

Six copies of all test and inspection certificates and performance graphs shall be submitted to the Engineer for his approval as soon as possible after the completion of such tests and inspections.

Plant and equipment which is shipped before the relevant test certificate has been approved by the Engineer shall be shipped at the Sub-contractor's own risk and should the test and inspection certificates not be approved, new tests may be ordered by the Engineer at the Sub-contractor's expense.

1.08.4 Pressure Testing

All pipework installations shall be pressure tested in accordance with the requirements of the various sections of this Specification. The installations may be tested in sections to suit the progress of the works but all tests must be carried out before the work is buried or concealed behind building finishes. All tests must be witnessed by the Engineer or his representative and the Sub-contractor shall give 48 hours notice to the Engineer of his intention to carry out such tests.

Any pipework that is buried or concealed before witnessed pressure tests have been carried out shall be exposed at the expense of the Sub-contractor and the specified tests shall then be applied.

The Sub-contractor shall prepare test certificates for signature by the Engineer and shall keep a progressive and up-to-date record of the section of the work that has been tested.

1.09 Colour Coding

Unless stated otherwise in the Particular Specification all pipework shall be colour coded in accordance with the latest edition of B.S 1710 and to the approval of the Engineer or Architect.

1.10 Welding

1.10.1 Preparations

Joints to be made by welding shall be accurately cut to size with edges sheared, flame cut or machined to suit the required type of joint. The prepared surface shall be free from all visible defects such as lamination, surface imperfection due to shearing or flame cutting operation, etc., and shall be free from rust scale, grease and other foreign matter.

1.10.2 Method

All welding shall be carried out by the electric arc processing using covered electrodes in accordance with B.S. 639.

Gas welding may be employed in certain circumstances provided that prior approval is obtained from the Engineer.

1.10.3 Welding Code and Construction

All welded joints shall be carried out in accordance with the following Specifications:

a) Pipe Welding

All pipe welds shall be carried out in accordance with the requirements of B.S.806.

b) General Welding

All welding of mild steel components other than pipework shall comply with the general requirements of B.S. 1856.

i. Welders Qualifications

Any welder employed on this Sub-contractor shall have passed the trade tests as laid down by the Government of Kenya.

The Engineer may require to see the appropriate to see the appropriate certificate obtained by any welder and should it be proved that the welder does not have the necessary qualifications the Engineer may instruct the Sub- contractor to replace him by a qualified welder.

SECTION C:

PARTICULAR SPECIFICATIONS FOR PLUMBING AND DRAINAGE

SECTION C:

PARTICULAR PLUMBING AND DRAINAGE SPECIFICATIONS

CLAUSE No.	DESCRIPTION	PAGE
1.1	General	C-1
1.2	Materials and standards	C-1
1.2.1	Pipework and Fittings	C-1
1.2.2	Valves	C-2
1.2.3	Waste Fitment Traps	C-3
1.2.4	Pipe Supports	C-3
1.2.5	Sanitary Appliances	C-6
1.2.6	Pipe Sleeves	C-6
1.3	Installation	C-5
1.3.1	General	C-5
1.3.2	Above Ground Installation	C-5
1.4	Testing Inspection	C-6
1.4.1	Site Tests – Pipework Systems	C-6
1.4.2	Site Test – Performance	C-7
1.5	Sterilization of Hot and Cold Water System	C-8

SECTION C:

PARTICULAR SPECIFICATIONS FOR PLUMBING AND DRAINAGE

1.1 GENERAL

This section specifies the general requirements for plant, equipment and materials forming part of the plumbing and drainage installations.

1.2 MATERIALS AND STANDARDS

1.2.1 Pipework and Fittings

Pipework materials are to be used as follows:

a. Galvanized Steel Pipework

Galvanized steel pipe works up to 65mm nominal bore shall be manufactured in accordance with B.S. 1387 Medium Grade, with tapered pipe threads in accordance with B.S. 21. All fittings shall be malleable iron and manufactured in accordance with B.S. 143.

Pipe joints shall be screwed and socketed and sufficient coupling unions shall be allowed so that fittings can be disconnected without cutting the pipe. Running nipples and long screws shall not be permitted unless exceptionally approved by the Engineer.

Galvanized steel pipe work, 80mm nominal bore up to 150mm nominal bore shall be manufactured to comply in all respects with the specification for 65mm pipe, except that screwed and bolted flanges shall replace unions and couplings for the jointing of pipes to valves and other items of plant. All flanges shall comply with the requirements of B.S. 10 to the relevant classifications contained hereinafter under Section 'C' of the Specification.

Galvanizing shall be carried out in accordance with the requirements of B.S. 1387 and B.S. 143 respectively.

b) Polypropylene Pipes –Random (PP-R) Type 3

PP-R type3 pipe work shall be manufactured in accordance with B.S. 7291part 2001. Dimesnsions and quality of PP-R Pipes shall be in accordance with DIN 8077 and pipelines in plastics materials joints, Components parts, Installation to be in accordance DIN 16928. joints And fittings to be in accordance DIN16962.

c) <u>C.P.V.C.</u> (Hard) Pressure Pipes and Fittings

All C.P.V.C. pipes and fittings shall be manufactured in accordance with B.S. 3505: 1968.

Jointing

The method of jointing to be employed shall be that of solvent welding, using the pipe and manufacturer's approved cement. Seal ring joint shall be introduced where it is necessary to accommodate thermal expansion.

Testing

Pipelines shall be tested in sections under an internal water pressure normally one and a half times the maximum allowable working pressure of the class of pipe used. Testing shall be carried out as soon as practical after laying and when the pipeline is adequately anchored. Precautions shall be taken to eliminate all air from the test section and to fill the pipe slowly to avoid risk of damage due to surge.

d) A.B.S. Waste System

Where indicated on the Drawings and Schedules, the Sub-contractor shall supply and fix A.B.S. waste pipes and fittings.

The pipes, traps and fittings shall be in accordance with the relevant British Standards, including B.S. 3943, and fixed generally in accordance with manufacturer's instructions and B.S. 5572: 1978.

Jointing of pipes shall be carried out by means of solvent welding, the manufacturer's instructions and B.S. 5572: 1978.

Jointing of pipes shall be carried out by means of solvent welding. The manufacturer's recommended method of joint preparation and fixing shall be followed.

Standard brackets, as supplied for use with this system, shall be used wherever possible. Where the building structure renders this impracticable the Sub-contractor shall provide purpose made supports, centers of which shall not exceed one meter.

Expansion joints shall be provided as indicated. Supporting brackets and pipe clips shall be fixed on each side of these joints.

e) PVC Soil System

The Sub-contractor shall supply and fix PVC soil pipes and fittings as indicated on the Drawings and Schedules.

Pipes and fittings shall be in accordance with relevant British Standards, including B.S. 4514 and fixed to the manufacturer's instructions and B.S. 5572.

The soil system shall incorporate synthetic rubber gaskets as provided by the manufacturer whose fixing instructions shall be strictly adhere to.

Connections to WC pans shall be effected by the use of a WC connector, gasket and cover, fixed to suit pan outlet.

Suitable supporting brackets and pipe clips shall be provided at maximum of one metre centres.

The Sub-contractor shall be responsible for the joint into the Gully Trap on Drain as indicated on the Drawings.

1.2.2 <u>Valves</u>

a) Draw-off Taps and Stop Valves (Up to 50mm Nominal Bore)

Draw-off taps and valves up to 50mm nominal bore, unless otherwise stated or specified for attachment or connection to sanitary fitment shall be manufactured in accordance with the requirements of B.S.1010.

b) Gate Valves

All gate valves 80mm nominal bore and above, other than those required for fitting to buried water mains shall be of cast iron construction, in accordance with the requirements of B.S. 3464. All gate valves required for fitting to buried water mains shall be of cast iron construction in accordance with the requirements of B.S.1218.

All gate valves up to and including 65mm nominal bore shall be of bronze construction in accordance with the requirements of B.S. 1952.

The pressure classification of all valves shall depend upon the pressure conditions pertaining to the site of works.

c) Globe Valves

All globe valves up to and including 65mm nominal bore shall be of bronze construction in accordance with the requirements of B.S.3061.

The pressure classification of all globe valves shall depend upon the pressure conditions pertaining to the site of works.

1.2.3 Waste Fitment Traps

a) Standard and Deep Seal P & S Traps

Where standard or deep seal traps are specified they shall be manufactured in suitable non-ferrous materials in accordance with the full requirements of B.S. 1184.

In certain circumstances, cast iron traps may be required for cast iron baths and in these instances bath traps shall be provided which are manufactured in accordance with the full requirements of B.S.1291.

b) Anti-Syphon Traps

Where anti-syphon traps are specified, these shall be similar or equal to the range of traps manufactured by Greenwood and Hughes Limited, Deacon Works Littleshampton, Sussex, England.

The trade name for traps manufactured by this company is 'Grevak'.

1.2.4 Pipe Supports

a) General

This sub-clause deals with pipe supports securing pipes to the structure of buildings for above ground application.

The variety and type of support shall be kept to a minimum and their design shall be such as to facilitate quick and secure fixings to metal, concrete, masonry or wood.

Consideration shall be given, when designing supports, to the maintenance of desired pipe falls and the restraining of pipe movements to a longitudinal axial direction only.

The Sub-contractor shall supply and install all steelwork forming part of the pipe support assemblies and shall be responsible for making good damage to builders' work associated with the pipe support installation.

The Sub-contractor shall submit all his proposals for pipe supports to the Engineer for approval before any erection works commen

b) Steel and Copper Pipes and Tubes

Pipe runs shall be secured by clips connected to pipe angers, wall brackets, or trapeze type supports. 'U' bolts shall not be used as a substitute for pipe clips without the prior approval of the Engineer.

An approximate guide to the maximum permissible supports spacing in meters for steel and copper pipe and tube is given in the following table for horizontal runs.

Size Nominal Bores	Copper Tube to B.S. 659	Steel Tube to B.S. 1387
15mm	1.25m	2.0m
20mm	2.0m	2.5m
25mm	2.0m	2.5m
32mm	2.5m	3.0m
40mm	2.5m	3.0m
50mm	2.5m	3.0m
65mm	3.0m	3.5m
80mm	3.0m	3.5m
100mm	3.0m	4.0m
125mm	3.0m	4.5m
150mm	3.5m	4.5m

The support spacing for vertical runs shall not exceed one and a half times the distances given for horizontal runs.

c) Expansion Joints and Anchors

Where practicable, cold pipework systems shall be arranged with sufficient bends and changes of direction to absorb pipe expansion providing that the pipe stresses are contained within the working limits prescribed in the relevant B.S. specification.

Where piping anchors are supplied, they shall be fixed to the main structure only. Details of all anchor design proposals shall be submitted to the Engineer for approval before erection commences.

The Sub-contractor when arranging his piping shall ensure that no expansion movements are transmitted directly to connections and flanges on pumps or other items of plant.

The Sub-contractor shall supply flexible joints to prevent vibrations and other movements being transmitted from pumps to piping systems or vice versa.

1.2.5 Sanitary Appliances

All sanitary appliances supplied and installed as part of the Sub-contract works shall comply with the general requirements of B.S. Code of Practice 305 and the particular requirements of the latest B.S. Specifications.

1.2.6 Pipe Sleeves

Main runs of pipework are to be fitted with sleeves where they pass through walls and floors. Generally, the sleeves shall be of P.V.C. except where they pass through the structure, where they shall be mild steel. The sleeves shall have 6mm – 12mm clearance all around the pipe or for insulated pipework all around the installation. The sleeve will then be packed with slag wool or similar.

1.3 INSTALLATION

1.3.1 General

Installation of all pipework, valves, fittings and equipment shall be carried out under adequate supervision from skilled staff to the relevant codes and standards as specified herein. The Sub-contractor shall be responsible to the Main Contractor for ensuring that all builders work associated with his piping installation is carried out in a satisfactory manner to the approval of the Engineer.

1.3.2 Above Ground Installation

a) Water Services

Before any joint is made, the pipes shall be hung in their supports and adjusted to ensure that the joining faces are parallel and any falls which shall be required are achieved without springing the pipe.

Where falls are not shown on the Contract Drawings or stated elsewhere in the Specification, pipework shall be installed parallel to the lines of the buildings and as close to the walls, ceilings, columns, etc., as is practicable.

All water systems shall be provided with sufficient drain points and automatic air vents to enable them to function correctly.

Valves and other user equipment shall be installed with adequate access for operation and maintenance. Where valves and other operational equipment are unavoidably installed beyond normal reach or in such position as to be difficult to reach from a small step ladder, extension spindles with floor or wall pedestals shall be provided.

Screwed piping shall be installed with sufficient number of unions to facilitate easy removal of valves and fittings, and to enable alterations of pipework to be carried out without the need to cut the pipe.

Full allowances shall be made for the expansion and contraction of pipework, precautions being taken to ensure that any force produced by the pipe movements are not transmitted to valves, equipment or plant.

All screwed joints to piping and fittings shall be made with P.T.F.E. tape.

The test pressure shall be maintained by the pump for about one hour and if there is any leakage, it shall be measured by the quantity of water pumped into the main in that time. A general leakage of 4.5 litres per 25mm of diameter, per 1.6 kilometres per 24 hours per 30 metres head, may be considered reasonable but any visible individual leak shall be repaired.

b) Sanitary Services

Soil, waste and vent pipe system shall be installed in accordance with the best standard of modern practice as described in B.S. 5572 to the approval of the Engineer.

The Sub-contractor shall be responsible for ensuring that all ground waste fittings are discharged to a gully trap before passing to the sewer via a manhole.

The Sub-contractor shall provide all necessary rodding and inspection facilities within the draining system in positions where easy accessibility is available.

Where a branch requires rodding facilities in a position to which normal access is unobtainable, then that branch shall be extended so as to provide a suitable purpose made rodding eye in the nearest adjacent wall or floor to which easy access is available.

The vent stacks shall terminate above roof level and where stack passes through roof, a weather skirt shall be provided. The Sub-contractor shall be responsible for sealing the roof after installation of the stacks.

The open end of each stack shall be fitted with a plastic coated or galvanized steel wire guard.

Access for rodding and testing shall be provided at the foot of each stack.

c) Sanitary Appliances

All sanitary appliances associated with the Sub-contract works shall be installed in accordance with the best standard of modern practice as described in C.P. 305 to the approval of the Engineer.

1.1. TESTING AND INSPECTION

1.4.1 Site Tests – Pipework Systems

a) Above Ground Internal Water Services Installation

All water service pipe system installed above ground shall be tested hydraulically for a period of one hour to not less than one and half times to design working pressure.

If preferred, the Sub-contractor may test the pipelines in sections. Any such section found to be satisfactory need not be the subject of a further test when system has been completed, unless specifically requested by the Engineer. During the test, each branch and joint shall be examined carefully for leaks and any defects revealed shall be made good by the Sub-contractor and the section re-tested.

The Sub-contractor shall take all necessary precautions to prevent damage occurring to special valves and fittings during the tests. Any item damaged shall be repaired or replaced at the Sub-contractor's expenses.

b) Above Ground Soil Waste and Ventilation System

All soil, waste and ventilating pipe system forming part of the above ground installation, shall be given appropriate test procedures as described in B.S. 5572, 1972.

Smoke tests on above ground soil, waste and ventilating pipe system shall not be permitted.

Pressure tests shall be carried out before any work which is to be concealed is finally enclosed.

In all respects, tests shall comply with the requirements of B.S. 5572.

1.4.2 Site Test – Performance

Following satisfactory pressure test on the pipework system operational tests shall be carried out in accordance with the relevant B. S. Code of practice on the systems as a whole to establish that special valves, gauges, control, fittings, equipment and plant are functioning correctly to the satisfaction of the Engineer.

All hot water pipework shall be installed with pre-formed fibre glass lagging to a thickness of 25mm where the pipe runs above a false ceiling or in areas where the ambient temperature is higher than normal with the result that pipe "sweating", due to condensation will cause nuisance.

All lagged pipes which run in a visible position after erection shall be given a canvas cover and prepared for painting as follows:

- i) Apply a coating of suitable filler until the canvas weave disappears and allow to dry.
- ii) Apply two coats of an approved paint and finish in suitable gloss enamel to colors approved by the Engineer.

All lagging for cold and hot water pipes erected in crawlways, ducts and above false ceiling which after erection are not visible from the corridors of rooms, shall be covered with a reinforced aluminium foil finish banded in colours to be approved by the Engineer.

In all respects, unless otherwise stated, the hot and cold-water installation shall be carried out in accordance with the best standard of modern practice and described in C.P.342 and C.P.310 respectively to the approval of the Engineer.

The test pressure shall be applied by means of a manually operated test pump or, in the case of long main or mains of large diameter, by a power-driven test pump which shall not be left unattended. In either case precautions shall be taken to ensure that the required pressure is not exceeded.

Pressure gauges should be recalibrated before the tests.

The Sub-contractor shall be deemed to have included in his price for all test pumps, and other equipment required under this specification.

The test pressure shall be one and a half times the maximum working pressure except where a pipe is manufactured from a material for which the relevant B.S. specification designates a maximum test pressure.

1.5 **STERILISATION OF COLD-WATER SYSTEM**

All water distribution system shall be thoroughly sterilized and flushed out after the completion of all tests and before being fully commissioned for handover.

The sterilization procedures shall be carried out by the Sub-contractor in accordance with the requirements of B.S. Code of Practice 301, Clause 409 and to the approval of the Engineer.

SECTION D:

PARTICULAR SPECIFICATIONS FOR FIRE PROTECTION EQUIPMENT INSTALLATION

PARTICULAR SPECIFICATIONS FOR PORTABLE FIRE EXTINGUISHER

1.1 **GENERAL**

The particular specification details the requirements for the supply and installation and commissioning of the Portable Fire Extinguishers and Boosted Hose Reel System. The Sub-contractor shall include for all appurtenances and appliances not necessarily called for in this specification or shown on the contract drawings but which are necessary for the completion and satisfactory functioning of the works.

If in the opinion of the Sub-contractor there is a difference between the requirements of the Specifications and the Contract Drawings, he shall clarify these differences with the Engineer before tendering.

1.2 SCOPE OF WORKS

The Sub-contractor shall supply, deliver, erect, test and commission all the portable fire extinguishers which are called for in these Specifications and as shown on the Contract Drawings.

1.3 WATER/CO2 EXTINGUISHERS

These shall be 9-litre water filled CO2 cartridge operated portable fire extinguishers and shall comply with B.S. 1382: 1948 and to the requirements of B.S.4523: 1977. Unless manufactured with stainless steel, bodies shall have all internal surfaces completely coated with either a lead tin, lead alloy or zinc applied by hot dipping. There shall be no visibly uncoated areas.

The extinguishers shall be clearly marked with the following:

- a) Method of operation.
- b) The words 'WATER TYPE' (GAS PRESSURE) in prominent letters.
- c) Name and address of the manufacturer or responsible vendor.
- d) The nominal charge of the liquid in imperial gallons and litres.
- e) The liquid level to which the extinguisher is to be charged.
- f) The year of manufacture.
- g) A declaration to the effect that the extinguisher has been tested to a pressure of 24.1 bar (350 psi.).
- h) The number of British Standard 'B.S' 1382 or B.S. 5423: 1977.

1.4 PORTABLE CARBON DIOXIDE FIRE EXTINGUISHERS

These shall be portable carbon dioxide fire extinguishers and shall comply with B.S. 3326: 1960 and B.S. 5423: 1977.

The body of extinguisher shall be a seamless steel cylinder manufactured to one of the following British Standards; B.S. 401 or B.S. 1288.

The filling ratio shall comply with B.S. 5355 with valves fittings for compressed gas cylinders to B.S.341. Where a hose is fitted it shall be flexible and have a minimum working pressure of

206.85 bar (3000 p.s.i.). The hose is not to be under internal pressure until the extinguisher is operated.

The nozzle shall be manufactured of brass gunmetal, aluminum or stainless steel and may be fitted with a suitable valve for temporarily stopping the discharge if such means are not incorporated in the operating head.

The discharge horn shall be designed and constructed so as to direct the discharge and limit the entrainment of air. It shall be constructed of electrically non-conductive material.

The following markings shall be applied to the extinguishers: -

- a) The words "Carbon Dioxide Fire Extinguisher" and to include the appropriate nominal gas content.
- b) Method of operation.
- c) The words "Re-charge immediately after use".
- d) Instructions for periodic checking.
- e) The number of the British Standard B.S. 3326: 1960 or B.S. 5423. f)

The manufacturers name or identification markings

1.5 DRY CHEMICAL POWDER PORTABLE FIRE EXTINGUISHER

The portable dry powder fire extinguishers shall comply with BS3465: 1962 and BS 5423. The body shall be constructed to steel not less than the requirements of BS 1449 or aluminum to BS 1470: 1972 and shall be suitably protected against corrosion.

The dry powder charge shall be not-toxic and retain its free-flowing properties under normal storage conditions. Any pressurizing agent used as an expellant shall be in dry state; in particular, compressed air.

The discharge tube and gas tube if either is fitted shall be made of steel, brass, copper or other not less suitable material. Where a hose is provided it shall not exceed 1,060mm and shall be acid and alkali resistant. Provision shall be made for securing the nozzle when not in use.

The extinguisher shall be clearly marked with the following information a) The word "Dry

Powder Fire Extinguisher"

- b) Method of operation in prominent letters.
- c) The working pressure and the weight of the powder charge in Kilograms. d) Manufacturer's

name or identification mark

- e) The words "RECHARGE AFTER USE" if rechargeable type.
- f) Instructions to regularly check the weight of the pressure container (gas Cartridge) or inspect the pressure indicator on stored pressure types when fitted, and remedy any loss indicated by either.
- g) The year of manufacture.
- h) The Pressure to which the extinguisher was tested.
- i) The number of this British Standard BS 3465 or BS 5423: 1977.
- j) When appropriate complete instructions for charging the extinguisher shall be clearly marked on the extinguisher or otherwise be supplied with the refill.

1.6 FIRE BLANKET.

The fire blanket shall be made from cloth woven with pre-asbestos yarn or any other fire proof material and to measure 1800 x 1210 mm and shall be fitted with special tapes folded so as to offer instantaneous single action to release blanket from storing jacket to BS 1721.

1.7 Signage-Fire Instruction /Fire Exit

1.8 Fire Instruction Notice

Print fire instruction on the Perspex plates with White Colour Background measuring 510mm length x 380mm width x 4mm thick as follows;

FIRE INSTRUCTION NOTICE

In the event of fire:

- **1.** Raise the alarm by actuating the nearest alarm system point, Sound Siren /gong or **Shout Fire**
- 2. Attack fire using the nearest available equipment
- 3. Call nearest fire Brigade or Police 999 and inform your switchboard (PABX) Operator
- 4. Ensure that all personnel not involved in fire fighting evacuation to safety outside the building.
- 5. Close but **DO NOT LOCK** doors behind as you leave.
- Evacuate the building using stairs or fire escapes. Do not use Lifts/escalators. Walk calmly. Avoid panic. Do not stop or return for personal belongings.
- 7. Assemble as per floor outside the building for roll call.

1.8.1.1 Fire Exit Sign

Print Fire Exit signs on the Perspex plate, 4mm thick, with white colour background as follows: -

- 1. Lettering **IN RED COLOUR** of not less than 50mm in height.
- 2. A pendant sign bearing words, **FIRE EXIT** and with a directional arrow.

The sign must be capable of being read from both approaches to exit and so is double sided.

1.8.1.2 Hose Reel Label

Print Fire Exit signs on the Perspex plate, 4mm thick, with white colour background as follows: -

- 1. Lettering **IN RED COLOUR** of not less than 50mm in height.
- 2. A pendant sign bearing words, **HOSE REEL** and with a directional arrow.

The sign must be capable of being read from both approaches to exit and so is double sided.

STATEMENT OF COMPLIANCE

b) I confirm I have not made and will not make any payment to any person, which can be perceived as
an inducement to win this tender.
Signed for and on behalf of the Tenderer
Date:

Official Rubber Stamp:

SECTION E:

BILLS OF QUANTITIES AND SCHEDULE OF RATES

SECTION E:

BILLS OF QUANTITIES AND SCHEDULE OF UNIT RATES

CONTENTS

<u>CLAU</u>	SE No.	<u>PAGE</u>
1.01	GENERAL NOTES	E-1
1.02	BILLS OF QUANTITIES	E-2 to E-13
1.03	SUMMARY PAGE	E-1
1.04	SCHEDULE OF UNIT RATES	E-16

1.01 SPECIAL NOTES

- 1. The Bills of Quantities form part of the contract documents and are to be read in conjunction with the contract drawings and general specifications of materials and works.
- 2. The prices quoted shall be deemed to include for all obligations under the sub-contract including but not limited to supply of materials, labour, delivery to site, storage on site, installation, testing, commissioning and all taxes (including 16% VAT).

In accordance with Government policy, 6% withholding VAT and 3% Withholding Tax shall be deducted from all payments made to the Tenderer, and the same shall be forwarded to the Kenya Revenue Authority (KRA).

- 3. All prices omitted from any item, section or part of the Bills of Quantities shall be deemed to have been included to another item, section or part thereof.
- 4. The brief descriptions of the items given in the Bills of Quantities are for the purpose of establishing a standard to which the sub-contractor shall adhere. Otherwise alternative brands of **equal** and **approved** quality will be accepted.

Should the sub-contractor install any material not specified here in before receiving **written approval** from the Project Manager, the sub-contractor shall remove the material in question and, **at his own cost**, install the proper material.

5. The grand total of prices in the price summary page must be carried forward to the **Form of Tender for the tender to be deemed valid**.

Tenderers must enclose, together with their submitted tenders, detailed manufacturer's Brochures detailing Technical Literature and specifications on all the equipment they intend to offer.

1.03 BILLS OF QUANTITIES

A) PRICING OF PRELIMINARIES ITEMS.

Prices will be inserted against item of preliminaries in the sub-contractor's Bills of Quantities and specification. These Bills are designated as Bill 1 in this Section. Where the sub-contractor fails to insert his price in any item he shall be deemed to have made adequate provision for this on various items in the Bills of Quantities. The preliminaries form part of this contract and together with other Bills of Quantities covers for the costs involved in complying with all the requirements for the proper execution of the whole of the works in the contract.

The Bills of Quantities are divided generally into three sections: -

a. Preliminaries – Bill 1

Sub-contractors' preliminaries are as per those described in section C – sub-contractor preliminaries and conditions of contractor. The sub-contractor shall study the conditions and make provision to cover their cost in this Bill. The number of preliminary items to be priced by the Tenderer has been limited to tangible items such as site office, temporary works and others. However, the Tenderer is free to include and price any other items he deems necessary taking into consideration conditions he is likely to encounter on site.

b. Installation Items - Other Bills

- i. The brief description of the items in these Bills of Quantities should in no way modify or supersede the detailed descriptions in the contract Drawings, conditions of contract and specifications.
- ii. The unit of measurements and observations are as per those described in clause 3.05 of the section

c. Summary

The summary contains tabulation of the separate parts of the Bills of Quantities carried forward with provisional sum, contingencies and any prime cost sums included. The sub-contract shall insert his totals and enter his grand total tender sum in the space provided below the summary.

This grand total tender sum shall be entered in the Form of Tender provided elsewhere in this document

BILL No. 1 PRELIMINARIES

ITM	DESCRIPTION	UNT	QTYT	RATE (KSH)	AMNT (KSH)
1	Discrepancies: The Contractor shall include all work either shown on the Contract Drawings or detailed in the specification. No claim or extra cost shall be considered for works which has been shown on the drawings or in the specification alone. Should the drawing and the specification appear to conflict, the Subcontractor shall query the points at the time of tendering and satisfy himself that he has included for the work intended, as no claim for extra payment on this account shall be considered after the contract is awarded.			(NOT)	(NOT)
2	Conditions of sub-contract Agreement: The Contractor shall be required to enter into a Sub-contract with the Main Contractor.				
3	Payments: Payment will be made through certificates to the Main Contractor, All payments will be less retention as specified in the Main Contract. No payment will become due until materials are delivered to site.				
4	Site location: The site of the Contract Works is in NSSF building, Nairobi city County. The tenderer is recommended to visit the site and shall be deemed to have satisfied himself with regard to access, possible conditions, the risk of injury or damage to property on/or adjacent to the site, and the conditions under which the sub-contract Works shall have to be carried out and no claims for extras will be considered on account of lack of knowledge in this respect.				
5	Scope of Contract Works: The contractor shall supply, deliver, unload, hoist, fix, test, commission and hand-over in satisfactory working order the complete installations specified hereinafter and/or as shown on the Contract Drawings attached hereto, including the provision of labour, transport and plant for unloading material and storage, and handling into position and fixing, also the supply of ladders, scaffolding the other mechanical devices to plant, installation, painting, testing, setting to work, the removal from site from time to time of all superfluous material and rubbish caused by the works. The contractor shall supply all accessories, whether of items or equipment supplied by the Sub-Contractor but to be fixed and commissioned under this contract.				
	Sub-total carried forward to page E- 12				

ITM	DESCRIPTION	UNT	QTYT	RATE (KSH)	AMNT (KSH)
6	Extent of the Contractor's Duties: At the commencement of the works, the contractor shall investigate and report to the Engineer if all materials and equipment to be used in the work and not specified as supplied by the others are available locally. If these materials and equipment are not available locally, the contractor shall at this stage place orders for the materials in question and copy the orders to the Engineer.			(1.0.1.)	(1.01.1)
7	Firm price contract: Unless specifically stated in the documents or the invitation to tender, this is a firm-price Contract and the contractor must allow in his tender for the increase in the cost of labour and/or materials during the duration of the contract.				
8	Variation: No alteration to the Contract Works shall be carried out until receipt by the Contractor of written instructions from the Project Manager.				
9	Prime cost and provisional sum: A specialist Sub-contractor may be nominated by the Project Manager to supply and/or install any equipment covered by the Prime Cost or Provisional Sums contained within the Contract documents (insert profit and attendance which is a percentage of expended PC or provisional sum.)				
10	Bond: The tenderer must submit with his tender the name of one Surety who must be an established Bank only who will be willing to be bound to the Government for an amount equal to 5 % of the Contract amount				
11	Government Legislation and Regulations: The Contractor's attention is called to the provision of the Factory Act 1972 and subsequent amendments and revisions, and allowance must be made in his tender for compliance therewith, in so far as they are applicable.				
12	The Contractor must also make himself acquainted with current legislation and any Government regulations regarding the movement, housing, security and control of labour, labour camps, passes for transport, etc.				
	Sub-total carried forward to page E- 12				

ITM	DESCRIPTION	UNT	QTYT	RATE	AMNT
	Insurance company Fees: Attention is drawn to the tende	rers to		(KSH)	(KSH)
13	allow for all necessary fees, where known, that may be pa				
	respect of any fees imposed by Insurance Companies or	•			
	authorities for testing or inspection.	,			
	·				
14	Provision of services by the Main contractor: In accordan-	ce with			
	Clause 1.08 of this Specification the Contractor shall mak	e the			
	following facilities available to the Sub-contractor:				
	a) Attendance on the Sub-Contractor and t				
	out of all work affecting the structure of the buildi	•			
	may be necessary, including all chasing, cutting	- I			
	making good brickwork, etc., except that all plug	, ,			
	fixing, fittings, machinery, fan ducting, etc., and a and tapping of steel work shall be the responsibil	-			
	Sub-contractor. Any purpose made fixing bracket	•			
	constitute Builder's Work and shall be provided a				
	by the Sub-contractor unless stated hereinafter of				
	b) The provision of temporary water, lighting and po				
	Contractor pay for all these services utilized.				
	c) Fixing of anchorage and pipe supports in the shu	ttering,			
	shall be supplied by the Contractor who shall als	o supply the			
	Project Manager with fully dimensioned drawings	detailing			
	the exact locations.				
	d) i) Provision of scaffolding, cranes, etc. It sh				
	Contractor's responsibility to liaise with the Proje	•			
	to ensure that there is maximum co-operation wi				
	nominated Sub-contractors in the use of scaffold etc.	ling, cranes,			
	ii) Any specialist scaffolding, cranes, etc. by	, the			
	Contractor for his own exclusive use sha				
	for by the Sub-contractor.	ii bo paid			
	ioi sy iiio ous contraction				
	Samples and Materials Generally: The Contractor shall, v	vhen			
15	required, provide for approval at no extra cost, samples o	f all			
	materials to be incorporated in the works. Such samples,	when			
	approved, shall be retained by the Engineer and shall for	m the			
	standard for all such materials incorporated.				
	Sub-total carried forward to pageE-	12			
	our total valifou formatu to paye	14	1		1

ITM	DESCRIPTION	UNT	QTYT	RATE (KSH)	AMNT (KSH)
16	Supplies: The Contractor shall submit names of any supplier for the materials to be incorporated, to the Engineer for approval. The information regarding the names of the suppliers may be submitted at different times, as may be convenient, but no sources of supply will be changed without prior approval. Each supplier must be willing to admit the Engineer or his representative to his premises during working hours for the purpose of examining or obtaining samples of the materials in question.				
17	Bills of Quantities: The Bills of Quantities have been prepared in accordance with the standard method of measurement of Building Works for East Africa, first Edition, Metric, 1970. All the Quantities are based on the Contract Drawings and are provisional and they shall not be held to gauge or to limit the amount or description of the work to be executed by the Contractor but the value thereof shall be deducted from the Contract Sum and the value of the work ordered by the Engineer and executed thereunder shall be measured and valued by the Engineer in accordance with the conditions of the Contract.				
18	Contractor's Office in Kenya: The Contractor shall maintain (after first establishing if necessary) in Kenya an office staffed with competent Engineer Manager and such supporting technical and clerical staff as necessary to control and coordinate the execution and completion of the Contract Works.				
19	Builder's Work: All chasing, cutting away and making good will be done by the Contractor. The Contractor shall mark out in advance and shall be responsible for accuracy of the size and position of all holes and chases required. The Contractor shall drill and plug holes in floors, walls, ceiling and roof for securing services and equipment requiring screw or bolt fixings. Any purpose made fixing brackets shall be provided and installed by the Contractor.				
	Sub-total carried forward to page E- 12				

ITM	DESCRIPTION	UNT	QTYT	RATE (KSH)	AMNT (KSH)
20	Setting to work and Regulating system: The Contractor shall carry out such tests of the Contract Works as required by British Standard Specifications, or equal and approved codes as specified hereinafter and as customary. No testing or commissioning shall be undertaken except in the presence of and to the satisfaction of the Engineer unless otherwise stated by him (Contractor's own preliminary and proving tests excepted). It will be deemed that the Contractor has included in the Contract Sum for the costs of all fuel, power, water and the like, for testing and commissioning as required as part of the Contract Works. He shall submit for approval to the Engineer a suitable programme for testing and commissioning. The Engineer and Employer shall be given ample warning in writing, as to the date on which testing and commissioning will take place.			(KOII)	(NOTT)
21	Identification of plant components: The Contractor shall supply and fix identification labels to all plant, starters, switches and items of control equipment including valves, with white traffolyte or equal labels engraved in red lettering denoting its name, function and section controlled. The labels shall be mounted on equipment and in the most convenient positions. Care shall be taken to ensure the labels can be read without difficulty. This requirement shall apply also to major components of items of control equipment. Details of the lettering of the labels and the method of mounting or supporting shall be forwarded to the Engineer for approval prior to manufacture.				
22	Working Drawings: The Contractor shall prepare such Working Drawings as may be necessary. The Working Drawings shall be complete in such detail not only that the Contract Works can be executed on site but also that the Engineer can approve the Contractor's proposals, detailed designs and intentions in the execution of the Contract Works				
	Sub-total carried forward to page E- 12				

ITM	DESCRIPTION	UNT	QTYT	RATE (KSH)	AMNT (KSH)
	If the Contractor requires any further instructions, details, Contract Drawings or information drawings to enable him to prepare his Working Drawings or proposals, the Contractor shall accept at his own cost, the risk that any work, commenced or which he intends to commence at site may be rejected.				
23	Record Drawings (As Installed) and Instructions: During the execution of the Contract Works the Contractor shall, in a manner approved by the Engineer record on Working or other Drawings at site all information necessary for preparing Record Drawings of the installed Contract Works. Marked-up Working or other Drawings and other documents shall be made available to the Engineer as he may require for inspection and checking. Record Drawings, may, subject to the approval of the Engineer, include approved Working Drawings adjusted as necessary and certified by the Contractor as a correct record of the installation of the Contract Works.				
24	Maintenance Manual: Upon Practical Completion of the Contract Works, the Contractor shall furnish the Engineer four copies of a Maintenance Manual relating to the installation forming part of all of the Contract Works. The manual shall be loose-leaf type, International A4 size with stiff covers and cloth bound. It may be in several volumes and shall be sub-divided into sections, each section covering one Engineering service system. It shall have a ready means of reference and a detailed index. There shall be a separate volume dealing with Air Conditioning and Mechanical Ventilation installation where such installations are included in the Contract Works.				
25	The manual is to be specially prepared for the Contract Works and manufacturer's standard descriptive literature and plant operating instruction cards will not be accepted for inclusion unless exceptionally approved by the Engineer. The Contractor shall, however, affix such cards, if suitable, adjacent to plant and apparatus. One spare set of all such cards shall be furnished to the Engineer.				
	Sub-total carried forward to pageE- 12				

ITM	DESCRIPTION	UNT	QTYT	RATE	AMNT
26	Hand over: The Contract Works shall be considered complete and the Maintenance and Defects Liability Period shall commence only when the Contract Works and supporting services have been tested, commissioned and operated to the satisfaction of the Engineer and officially approved and accepted by the Employer.			(KSH)	(KSH)
27	Painting: It will be deemed that the Contractor allowed for all protective and finish painting in the Contract Sum for the Contract Works, including colour coding of service pipework to the approval of the Engineer. Any special requirements are described in the text of the Specifications				
28	Testing and Inspection – manufactured plant: The Engineer reserves the right to inspect and test or witness of all manufactured plant equipment and materials. The right of the Engineer relating to the inspection, examination and testing of plant during manufacture shall be applicable to Insurance companies and inspection authorities so nominated by the Engineer. The Contractor shall give two weeks' notice to the Engineer of his intention to carry out any inspection or tests and the Engineer or his representative shall be entitled to witness such tests and inspections.				
29	Testing and Inspection – Installation: Allow for testing each section of the Contract Works installation as described hereinafter to the satisfaction of the Engineer.				
30	Storage of Materials: The Contractor shall provide storerooms and workshop where required. He shall also provide space for storage to nominated sub-contractors who shall be responsible for these lock-up shades or stores provided. Nominated Sub-contractors are to be made liable for the cost of any storage accommodation provided specially for their use. No materials shall be stored or stacked on suspended slabs without the prior approval of the Project manager				
	Sub-total carried forward to pageE- 12				

ITM	DESCRIPTION	UNT	QTYT	RATE (KSH)	AMNT (KSH)
31	Initial Maintenance: The Contractor shall make routine maintenance once a month during the liability for the Defects Period and shall carry out all necessary adjustments and repairs, cleaning and oiling of moving parts. A monthly report of the inspection and any works done upon the installation shall be supplied to the Engineer.			(NOTI)	(NOTT)
32	The Contractor shall also provide a 24 -hour break-down service to attend to faults on or malfunctioning of the installation between the routine visits of inspection.				
33	Attendance Upon Tradesmen, The Contractor shall allow for the attendance of trade upon trade and shall afford any tradesmen or other persons employed for the execution of any work not included in this contract every facility for carrying out their work and also for the use of ordinary scaffolding. The contractor however, shall not be required to erect any special scaffolding for them.				
34	Temporary Works Where temporal works shall be deemed necessary, such as Temporary lighting, the contractor shall take precaution to prevent damage to such works. The contractor shall include for the cost of and make necessary arrangements with the Project Manager for such temporary works. For temporary lighting, electricity shall be metered and paid for by the contract his programme and schedule of work. He shall ensure equipment. optimum presence and utilization of labour, plant and equipment. He should not pay and maintain unnecessary labour force or maintain and service idle plant and				
35	Extended Preliminaries: Where it shall be necessary to extend the contract period by the Project manager the contractor shall still ensure availability on site, optimum labour, materials, plant and equipment. The contractor shall make provision for extended preliminaries, should the contract period be extended and this shall be in a form of a percentage of the total Contractor works.				
	Sub-total carried forward to page E- 12				
	San ratal parties formation to page		1		1

ITM	DESCRIPTION	UNT	QTYT	RATE (KSH)	AMNT (KSH)
36	Supervision by Engineer and Site: A competent Project Engineer appointed by the Engineer as his representative shall supervise the Contract works. The Project Engineer shall be responsible for issuing all the site instructions in any variations to the works and these shall be delivered through the Contractor with the authority of the Project Manager. Any instructions given verbal shall be confirmed in writing. The project engineer and (or) the Engineer shall attend management meetings arranged by the Project Manager and for which the Contractor or his representative shall also attend. For the purpose of supervising the project, provisional sums are provided to cover for transport and allowances. The Contractor shall in his tender allow for the provision of management meetings and site inspections, as instructed by the Engineer, and also profit and attendance on these funds. The funds shall be expended according to Project Manager's instructions to the contractor	item	1	30,000	30,000
37 38	Allow for profit and Attendance for the above Amendment to Scope of Sub-contract Works No amendment to scope of sub-contract works is expected and in case of amendment or modification to scope of work, these shall be communicated to all tenderers in sufficient time before the deadline of the tender submission. However, during the contract period and as the works progress the Project Manager may vary the works as per conditions of contract by issuing site instructions				
39	Contractor Obligation and Employers Obligation: The sub-contractor will finance all activities as part of his obligation to this contract. The employer shall pay interim payment for materials and work completed on site as his obligation in this contract, as the works progresses. The contractor shall, where called upon, insert his price to compensate for any of the occurrence stated here (premature termination, reduction or increase of works), as a percentage of the contract sum.				
	Sub-total carried forward to page E- 12				

ITEM	DESCRIPTION	UNT	QTY	RATE (KSH)	AMNT (KSH)			
40	Any other preliminaries;							
	Sub-total above							
	Sub-total brought forward from pageE-3							
	Sub-total brought forward from pageE-4							
	Sub-total brought forward from pageE-5							
	Sub-total brought forward from pageE-6							
	Sub-total brought forward from pageE-7							
	Sub-total brought forward from pageE-8							
	Sub-total brought forward from pageE-9							
	Sub-total brought forward from pageE-10							
	Sub-total brought forward from pageE-11							
	TOTAL FOR PRELIMINARIES CARRIED FORWARD TO COLLECT	TION PA	.GEE-	-23				

BILL NO 2. SANITARY FITTINGS

TEM	DESCRIPTION	UNT	QTY	RATE	AMOUNT
	CS PRIVATE WASH ROOM.				
	Supply, deliver, install, test and commission the				
	following sanitary appliances complete with all the				
	accessories including all connections to the				
	services, waste, jointing to water supply overflows,				
	supports and all plugging and screwing to walls and				
	floors.				
	Note: (i) All sanitary fittings shall be in approved				
	colour.				
	(ii) The Model and Ref No. indicated is only a				
	guide to the type and quality of fittings.				
	(iii) Equivalent & Approved models may be				
	acceptable.				
Α	Carefully remove existing 1 No. toilet and handover	item	1		
	to the client for safe custody.				
	Supply and install floor standing, back to wall white				
В	ceramic water closet pan comprising:				
	- a remless floor standing white ceramic WC pan				
	480mm with horizontal outlet and chrome fasteners	No.	1		
	as 'Duravit, DuraStyle Eco #2184090000' or				
	approved equivalent.				
	- soft closing sturdy white seat and seat cover with				
	stainless steel hinges as 'Duravit, DuraStyle				
	#20790000'.				
	- fixings, caps, gaskets, outlets etc.				
	Supply and install Concealed cistern with a dual				
С	flush(2x6) system comprising:				
O	- concealed cistern as 'Geberit in a white finish,				
	complete with Self-supporting frame, powder-	NO.	1		
	coated, Adjustable galvanized feet: 0-20 cm &	110.	'		
	fastening for connection bend.				
	- dual flush actuator plate as 'Geberit, Sigma20				
_	#115.778.KH.1' or approved equivalent.	Itom	1		
D	Carefully remove existing 1 No. wash hand basin	Item	'		
	and handover to the client for safe custody.				
	Supply and install White countertop ceramic wash				
	hand basin with tap platfom, overflow, underneath				
Е	glazed & single taphole. Prefered dimension:	NO.	1		
С	600mm x 470mm x 185mm.	110.	'		
	Basin to be as "Duravit, Vero #BWHDRVER47" or				
	· ·				
	approved equivalent.				
	Other accessories to include; chrome plated slotted				
	waste, chrome plated basin siphon, overflow clip				
	and fixings. To come with Focus Single level basin				
	Mixture with pop up waste set as Hansgrole				
	#31730000 or approved equivalent.				

ITEM	DESCRIPTION	UNT	QTY	RATE	AMOUNT
A	Chrome plated wall mounted arabian shower with the following features: - Heavy duty chrome plated flexible hose - Spray rose with press lever operation - Chrome plated mounting bracket for the spray rose above	NO	1		
В	Supply and install wall mounted, tankless Instant Heater Shower with Pump IP45EC. To be as Stiebel eletron #ZINSSWR39 or equal and approved.	NO.	1		
С	Toilet roll dispenser:Wall mounted toilet roll dispenser commercial type approximately 275mm diameter to dispense big rolls Toilet dispenser to be as Mediclinics, white epoxy or approved equivalent. #ZPAPDSP06	NO.	1		
D	Toilet Brush and Brush Holder:Wall mounted toilet brush holder, chrome plated and of approved colour as Ideal Standard or approved equivalent.#ETBRHLD067	NO.	1		
Е	Robe hook: double hooks and chrome plated mounted unto a concealed screw to wall wedges, to be as Dali #M32' or approved equivalent.	NO.	1		
F	Liquid Soap Dispenser . Tapis: Stainless steel auto infra red wall mounted liquid soap dispenser. 700ml, chrome polished. #ESOPDSP32' .	NO.	1		
G	Paper towel dispenser: Mediclinics Paper towel dispenser, white Epoxy for dispensing interfolded paper tissue. The dispenser shall include a casing having a narrow dispensing slot in the bottom surface. The dispenser should have a proper mechanism to prevent excessive quantities of tissue. The paper dispenser shall be in approved colour. #ZTWLDSP02	NO.	1		
Н	Mirror: 340mm thick Duravit mirror with lights of size 700 x 800mm, Plugged and screwed to wall with 4No. chrome plated dome capped screws. The mirror shall rest against a layer of 5mm thick foam and to have LED dimming function. #LM78860	NO.	1		

ITEM	DESCRIPTION	UNT	QTY	RATE	AMOUNT
A	Bathroomwaste Paper Bin. 10 Liters Tramontina stainless steel, mirrow polish waste paper bin complete with step-to-open lid. #ZSTPBIN59	NO.	1		
В	Shower cubicle: Custom made shower encloser comprising of a hinged 1000 x 1800mm door made from 10mm tampered glass with stainless steel/chrome hinges, grab handle and towel bar. panel and the frame to be screwed to the wall and sealed to shower using silicon sealant and fixing pack.	NO.	1		
С	Shower Fittings: Chrome plated shower mixer ½" with adjustable overhead shower, hand shower, shower thermostat, shower rose and slider. Overhead shower to be 205mm of spray rain type while the hand spray to be of intense rain type. Fittings to as hansgrohe or equal and approved.	NO	1		
D	Tumbler Holder: Wall mounted glass/stainless Tumbler Holder. Holder to be as 'Duravit, D-Code #ETMBHLD060.	NO	1		
E	Towel Rail: Supply and install chrome plated towel rack and rail for bathroom, 600 mm in length with double wall fixation, from Duravit D-Code #ETWLBAR181' or equal and approved				
F	Soap dish: Supply and install a 120mm Duravit D-code soap dish of glass, chrome # ESOPDS2107	NO	1		
G	Supply, deliver and install Mediclinics Optima automatic hand dryer of ratings 1.64kW, automatic temperature control, sensor operated mediflow with AIS 304 white stainless steel cover. ZHNDDRY1. To be Mediclinics or approved equivalent.	NO	1		
Н	KITCHENETTE KITCHEN SINKS Supply deliver and install Double Bowl Single	NO.	1		
	Drainer sink size 1200 x 500mm with bowl size 420 x 355 x 150mm deep made out of 18/8 stainless steel complete with sink waste with 70mm diameter flange 40mm shanks with brackets, plug and chain including a bottle trap and all other drainage fitments. Sink shall be as "ASL, 143', cascade #CDX621-120/1120135' or approved equivalent				

ITEM	DESCRIPTION	UNT	QTY	RATE	AMOUNT
A	Kitchen Mixer The sink to come complete with a wall mounted heavy duty hot & cold kitchen sink mixer with swivel overarm outlet, two handles, aerator cartridge and to be as 'DOCOL VITTA #539406' or approved equivalent.	NO.	1		
В	Supply and install 10l Electric undersink water heater complete with cabling, heater switch and plumbing connections. As stiebel electron or approved equivalent with power supply 4.5kw, 240v/50Hz	NO.	1		
С	Allow for testings of the fitting installations for approval	1	item		
	SUB-TOTAL CARRIED TO SANITARY FITTING COLLECTION PAGE				

SANITARY FITTINGS COLLECTION PAGE.

ITEM	DESCRIPTION	AMOUNT
1	SUB-TOTAL BROUGHT FROM PAGEE-13	
2	SUB-TOTAL BROUGHT FROM PAGEE-14	
3	SUB-TOTAL BROUGHT FROM PAGE E-15	
4	SUB-TOTAL BROUGHT FROM PAGEE-16	
	TOTAL FOR SANITARY FITTINGS CARRIED FORWARD TO MAIN COLLECTION PAGEE-23	

BILL NO. 3: INTERNAL PLUMBING

ITEM	DESCRIPTION	UNT	QTY	RATE	AMOUNT
	Supply, deliver and install chlorinated polyvinyl				
	chloride (CPVC) pipes, tubing and fittings as				
	described and shown on the drawings. The pipes				
	and fittings shall be produced as per SDR 11 for				
	sizes upto 2" and Schedule 40 for sizes above 2"				
	upto 4". They shall meet or exceed the				
	requirements of ASTM D 2846, current European				
	standards for CPVC installations and to the				
	Engineers approval. All joints shall be assembled				
	employing solvent cements that meet or exceed the				
	requirements of ASTM F493.				
	Cold water & Hot Water CPVC Pipes				
Α	i) 20 mm diameter CPVC SDR-11 Pipes.				
	ii) 25 mm ditto	LM	5		
		LM	5		
_	Extra over CPVC tubing for the following:				
В	1) Bends i) 20mm diameter CPVC 90° elbow				
	ii) 25 mm ditto	NO.	4		
	1) 23 Hill dillo	NO.	4		
	2) Tees	110.			
	i) 25*20*25 mm reducing Tee				
	1) 20 20 20 11111 100001119 100	NO.	4		
	3) Reducers				
	i) 25*20 mm ditto				
		NO.	4		
_	Flexible Connections				
С	i) 15mm dia chrome plated flexible connection	NO			
	Angle Velves	NO.	4		
Ь	Angle Valves 15mm dia Angle valve as Cobra or equal &				
D	approved	NO.	5		
	approved	INO.	3		
	Gate Valves				
Е	i) 25mm diameter medium pressure Gate valve to				
	Bs1952 as Pegler or approved	NO.	2		
	Throaded Fittings				
	Threaded Fittings 25mm x ¹ / ₂ " BSP brass threaded male elbow				
F	25mm x ¹ / ₂ " BSP brass threaded male tee	NO	4		
1	25mm x ³ / ₄ " BSP brass threaded male adapter	NO	4		
		NO	4		
	Allow for testinng and commissioning of the Internal				
	Drainage installations to approval	ITEM	1		
G	- 11				
		<u> </u>	1	1	
OTAL F	OR PLUMBING CARRIED FORWARD TO MAIN COL	LECTION	I PAGE	E-23	

BILL NO. 4: INTERNAL DRAINAGE.

ГЕМ	DESCRIPTION	UNT	QTY	RATE	AMOUNT
	Supply, deliver and install the following UPVC,				
	MUPVC, soil and waste systems respectively to B.S				
	5255 with fittings fixed to Manufacturer's Printed				
	instructions and manufactured by reputable				
	manufacturers. Tenderers must allow in their				
	pipework prices for all the couplings, clippings,				
	connectors, joints etc. as required in the running				
	lengths of pipework and also where necessary, for				
	pipe fixing clips, holder bats plugged and screwed				
	for the proper and satisfactory functioning of the				
	system				
Α	MuPVC and uPVC Wastepipework				
	i) 50mm diameter waste pipe	LM	4		
	ii) 40mm diameter waste pipe	LM	10		
	iii) 32mm diameter waste pipe	LM	6		
	Extra over tubing for the following:				
	Bends				
В	i) 50mm diameter bend	NO	1		
	ii) 40mm diameter bend with access	NO.	3		
	iii) 32mm diameter bend	NO.	3		
С	Tee				
•	i) 50mm ditto	NO	2		
	ii) 40mm ditto	NO	2		
	iii) 32mm ditto	NO	2		
D	Reducers				
_	i) 50x40mm Ditto.	NO	4		
	ii) 40x32mm Ditto.	NO	4		
Е	Boss Connector				
_	i) 100x50mm Boss connector	NO	1		
	ii) 100mm diameter W.C. connector	NO	1		
г	Access Caps				
F	i) 50mm ditto	NO	1		
	ii) 40mm ditto	NO	1		
	iii) 32mm ditto	NO			
	iii) 52iiiii uitto		'		
G	Traps				
	i) 100 x 50 x 40mm diameter floor trap with stainless	NO	2		
	steel grating.				
TAL	FOR DRAINAGE CARRIED FORWARD TO COLLECT	ION PAC	GEE-:	21	

ITEM	DESCRIPTION	UNT	QTY	RATE	AMOUNT
Α	Internal Drainage Connection				
	i)100mm diameter pipe support	NO	1		
	ii) 50mm ditto	NO	1		
	iii) Allow for sum to core drilling 100mm diameter hole through slab approximately 250mm thick.	NO	1		
В	Allow for connection to the existing internal drainage system at the ducts	item	1		
	Testing and Commissioning Allow for testinng and commissioning of the Internal Drainage installations to approval	item	1		
TOTAL	FOR DRAINAGE CARRIED FORWARD TO COLLECT	ION PAG	EE-2	1	

DRAINAGE COLLECTION PAGE.

ITEM	DESCRIPTION	AMOUNT
1	SUB-TOTAL BROUGHT FROM PAGE E-19	
2	SUB-TOTAL BROUGHT FROM PAGE E-20	
	TOTAL FOR INTERNAL DRAINAGE CARRIED FORWARD TO COLLECTION PAGEE-23	

BILL NO. 5: PORTABLE FIRE EXTIQUISHER.

ITEM	DESCRIPTION	UNT	QTY	RATE	AMOUNT	
А	Portable Fire Extinguishers for each floor. Supply, deliver, install, test and commission the following portable fire extinguishers and conforming to BS EN 3 / BS 1449/ NFPA 10 i) 9 litres water portable fire extinguisher complete with pressure gauge, initial charge and mounting brackets.	NO.	1			
	ii) 5 kg carbon dioxide gas portable fire extinguisher complete with pressure gauge, initial charge and mounting brackets.	NO.	1			
	iii) 6 kg dry chemical podwer portable fire extinguisher complete with pressure gauge, initial charge and mounting brackets.	NO.	1			
В	Fire Blanket: Supply and install 1,220 x 1,220mm woven fire blanket complete with pull-straps casing and mounting brackets to be mounted in the kitchens.	NO.	1			
TOTAL F	TOTAL PORTABLES CARRIED FORWARD TO MAIN COLLECTION PAGEE-23					

MECHANICAL MAIN SUMMARY PAGE

ITEM	DESCRIPTION	AMOUNT(KSHS)
A	Total for Preliminaries b/f from PageE-12	
В	Total for Sanitary Fittings b/f from Page E-17	
С	Total for Internal Plumbing b/f from PageE-18	
D	Total for Internal Drainage b/f from Page E-21	
Е	Total for Portable Fire Equipment b/f from PageE-22	
Е	Add contingency Sum	80,000.00
TOTAL	FOR INTERNAL PLUMBING AND DRAINAGE CARRIED FORWARD TO THE GRAND SUMMARY PAGE	

Period of Execution of the works	
SIGNATURE	DATE
IN NO(Provide copy)	VAT CERTIFICATE NO(Provide copy)
WITNESS' NAME	
OCCUPATION	
SIGNATURE	
DATE	

SCHEDULE OF UNIT RATES FOR ANTICIPATED MECHANICAL WORKS NOT COVERED UNDER THIS CONTRACT.

ITEM NO.	DESCRIPTION	RATES (KSHS)
1.	WC- floor standind back to wall.	(KOHO)
2.	32mm cpvc pipe	
3.	25mm cpvc pipe	
4.	20mm –ditto	
5.	kitchen sink mixer	
6.	MuPVC and uPVC Wastepipework i) 50mm diameter waste pipe ii) 40mm diameter waste pipe iii) 32mm diameter waste pipe	
7.	Concealed cistern with a dual flush(2x6) system	
8.	Ceramic wash hand basin of dimensions 600mm x 470mm x 185mm.	
9	Paper towel dispenser	
10	automatic hand dryer of ratings 1.64kW	

SECTION F:

TECHNICAL SCHEDULE OF ITEMS TO BE SUPPLIED

SECTION F:

TECHNICAL SCHEDULE OF ITEMS TO BE SUPPLIED

CONTENTS.

CLAUSE No.		
1.01	GENERAL NOTES TO THE TENDERER	F-1
1.02	TECHNICAL SCHEDULE	F-2

1.01 General Notes to the Tenderer

- 1.1 The tenderer shall submit technical schedules for all materials and equipment upon which he has based his tender sum.
- 1.2 The tenderer shall also submit separate comprehensive descriptive and performance details for all plant apparatus and fittings described in the technical schedules. Manufacturer's literature shall be accepted. Failure to comply with this may have his tender disqualified.
- 1.3 Completion of the technical schedule shall not relieve the Contractor from complying with the requirements of the specifications except as may be approved by the Engineer.

TECHNICAL SCHEDULE

The tenderer must complete in full the technical schedule. Apart from the information required in the technical schedule, the tenderer **MUST SUBMIT** comprehensive manufacturer's technical brochures and performance details for all items listed in this schedule (fill forms attached).

ITEM	DESCRIPTION	MANUFACTURER	COUNTRY OF ORIGIN	REMARKS (Catalogue No. etc.)
1.	Close couple water closet pan & Concealed cistern			
2.	Arabian shower			
3.	Wash hand Basin			
4.	CPVC Pipes			
5.	MuPVC and uPVC waste pipes			
6.	Shower cubicle.			
7.	Gate valves			
8.	Portable Fire Extinguishers.			
9.	15mm dia Angle valve			
10.	25*20 mm ditto reducer			
11.	25*20*25 mm reducing Tee			
12.	Mirror			
13.	Undersink water heater			
14.	Double bowl sink			

Tenders must attach Brochures/Catalogues as it will form part of evaluation criteria

SECTION G:

DRAWING SCHEDULE

CONTENTS

CLAUSE No.	DESCRIPTION	<u>PAGE</u>
1.01	DRAWING SCHEDULE	G-1

1.01 DRAWING SCHEDULE:

As shall be provided during project implementation.

SECTION H:

STANDARD FORMS

STANDARD FORMS

NOTE:

ALL FORMS IN THIS SECTION MUST BE FILLED AS THEY SHALL BE PART OF THE EVALUATION CRITERIA

CONTENTS

<u>FORM</u>		<u>PAGE</u>
1.	KEY PERSONNEL	H-1
2.	CONTRACTS COMPLETED IN THE LAST FIVE (5) YEARS.	H-2
3	SCHEDULE OF ON-GOING PROJECTS	H-3
4	DETAILS OF LITIGATIONS OR ARBITRATION PROCEEDINGS	H-4
5	SCHEDULE OF MAJOR ITEMS OF CONTRACTOR'S EQUIPMENT PROPOSED OUT THE WORKS	FOR CARRYING H-5

Performance Bank Guarantee.

To:

Principal Secretary

State Department for Co-operatives. P. O. Box 30547-00100, Nairobi.
Dear Sir,
WHEREAS
AND WHEREAS it has been stipulated by you in the said Contract that the Contractor shall furnish you with a Bank Guarantee by a recognized bank for the sum specified therein as security for compliance with his obligations in accordance with the Contract;
AND WHEREAS we have agreed to give the Contractor such a Bank Guarantee:
NOW THEREFORE we hereby affirm that we are the Guarantor and responsible to you, on behalf of the Contractor, up to a total of: Kshs(amount of Guarantee in figures)
Kenya Shillings
We hereby waive the necessity of your demanding the said debt from the Contractor before presenting us with the demand.
We further agree that no change, addition or other modification of the terms of the Contract or of the Works to be performed there under or of any of the Contract documents which may be made between you and the Contractor shal in any way release us from any liability under this Guarantee, and we hereby waive notice of any change, addition, or modification.
This guarantee shall be valid until the date of issue of the Certificate of Completion.
SIGNATURE AND SEAL OF THE GUARANTOR
Name of Bank
Address
Date

Tender Questionnaire.

	Please fill in block letters.
1.	Full names of Tenderer:
2.	Full address of Tenderer to which tender correspondence is to be sent (unless an agent has been appointed below):
3.	Telephone number (s) of Tenderer:
4.	Telex/Fax Address of Tenderer:
5.	Name of Tenderer's representative to be contacted on matters of the tender during the tender period:
6.	Details of Tenderer's nominated agent (if any) to receive tender notices. This is essential if the Tenderer does not have his registered address in Kenya (name, address, telephone, telex):
	Signature of Tenderer

Confidential Business Questionnaire.

You are requested to give the particulars indicated in Part 1 and either Part 2 (a), 2 (b) or 2(c) and (2d) whichever applies to your type of business.

You are advised that it is a serious offence to give false information on this Form.

Part 1 - General

S
S
S
S

Part 2(d	Part 2(c) – Registered Company			
Private	or Public			
State th	e nominal and issued ca	pital of the comp	any:	
Nominal	I KShs			
Issued	KShs			
Give de	tails of all directors as fol	lows:		
	Name in full	Nationality	Citizenship Details*	Shares
1.				
2.				
3.				
4.				
Part 2(d	d) Interest in the Firm:			
Is there any person/persons in the employment of the Government of Kenya WHO has interest in this firm? Yes/No (Delete as necessary)				
I certify that the above information is correct.				
	Title		Signature	Date

^{*} Attach proof of citizenship

KEY PERSONNEL

Qualifications and experience of key personnel proposed for administration and execution of the Contract.

POSITION	NAME	YEARS OF EXPERIENCE (GENERAL)	YEARS OF EXPERIENCE IN PROPOSED POSITION
1.			
2.			
3.			
4.			
5.			
6.			
7.			
8.			
9.			
10.			

I certify that the above	e information is correct.		
Title	Signature	Date	

CONTRACTS COMPLETED IN THE LAST FIVE (5) YEARS

Work performed on works of a similar nature and volume over the last five years.

PROJECT NAME	NAME OF CLIENT	TYPE OF WORK AND YEAR OF COMPLETION	VALUE OF CONTRACT (Kish's.)

I certify that the above work	s were successfully carried out	and completed by ourselves.
Title	Signature	Date

SCHEDULE OF ON-GOING PROJECTS

Details of on-going or committed projects, including expected completion date.

PROJECT NAME	NAME OF CLIENT	CONTRACT SUM	% COMPL ETE	COMPLETI ON DATE

I certify that the above works are currently being carried out by ourselves.							
 Titl	 Э	Signature	Date)			

3 DETAILS OF LITIGATIONS OR	ARBITRATION PROCEEDINGS IN WHICH	THE TENDERER IS INVOLVED AS
ONE OF THE PARTIES		

• <u> </u>			
_			

4 SCHEDULE OF MAJOR ITEMS OF CONTRACTOR'S EQUIPMENT PROPOSED FOR CARRYING OUT THE WORKS

ITEM OF EQUIPMENT	DESCRIPTION, MAKE AND AGE (Years)	CONDITION (New, good, poor) and number available	OWNED, LEASED (From whom?), or to be purchased (From whom?)